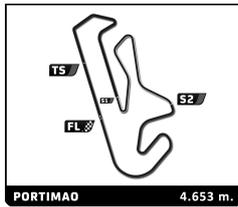


EUROPEAN LE MANS SERIES
4 Hours of Portimao
Race

Sector Analysis

| | | | | | | | | | | | Lap under Red Flag | | Invalidated Lap | | Personal Best | | Session Best | | B Crossing the pit lane | | | | | | | | |
|----------|--------------------------|-------------------|----------|-------------------|----------|--------|-------------|-------------------------|---|-------------------|--------------------|----------|-----------------|--------|---------------|---|--------------|--------|-------------------------|--------|-------|-------------|--|--|--|--|--|
| Lap | D | Time | Sector 1 | Sector 2 | Sector 3 | T. Spd | Elapsed | Lap | D | Time | Sector 1 | Sector 2 | Sector 3 | T. Spd | Elapsed | | | | | | | | | | | | |
| 2 | United Autosports | | | | | | | Ligier JS P320 - Nissan | | | | | | | 51 | 3 | 1:42.488 | 32.349 | 32.791 | 37.348 | 266.0 | 1:41:42.295 | | | | | |
| | 1. Bailey VOISIN | | | 3. Joshua CAYGILL | | | | LMP3 | | | | | | | 52 | 3 | 1:44.814 | 33.494 | 33.434 | 37.886 | 266.0 | 1:43:27.109 | | | | | |
| | 2. Finn GEHRSTZ | | | | | | | | | | | | | | 53 | 3 | 1:42.297 | 32.097 | 32.817 | 37.383 | 264.1 | 1:45:09.406 | | | | | |
| 1 | 3 | 3:28.350 | 1:25.175 | 47.250 | 1:15.925 | | 3:28.350 | 54 | 3 | 1:43.624 | 32.891 | 32.853 | 37.880 | 265.4 | 1:46:53.030 | | | | | | | | | | | | |
| 2 | 3 | 2:25.868 | 52.600 | 45.664 | 47.604 | 178.8 | 5:54.218 | 55 | 3 | 1:43.171 | 32.845 | 32.901 | 37.425 | 263.4 | 1:48:36.201 | | | | | | | | | | | | |
| 3 | 3 | 2:09.691 | 42.383 | 42.236 | 45.072 | 233.3 | 8:03.909 | 56 | 3 | 1:43.554 | 31.768 | 33.102 | 38.684 | 265.4 | 1:50:19.755 | | | | | | | | | | | | |
| 4 | 3 | 2:03.233 | 40.080 | 39.369 | 43.784 | 246.6 | 10:07.142 | 57 | 3 | 1:42.117 | 31.863 | 32.605 | 37.649 | 262.8 | 1:52:01.872 | | | | | | | | | | | | |
| 5 | 3 | 1:57.710 | 38.474 | 37.437 | 41.799 | 241.1 | 12:04.852 | 58 | 3 | 1:41.871 | 31.942 | 32.721 | 37.208 | 264.1 | 1:53:43.743 | | | | | | | | | | | | |
| 6 | 3 | 1:53.187 | 36.952 | 36.194 | 40.041 | 249.4 | 13:58.039 | 59 | 3 | 1:42.950 | 32.596 | 32.715 | 37.639 | 265.4 | 1:55:26.693 | | | | | | | | | | | | |
| 7 | 3 | 1:50.065 | 36.536 | 34.968 | 38.561 | 247.1 | 15:48.104 | 60 | 3 | 1:41.911 | 31.955 | 32.746 | 37.210 | 263.4 | 1:57:08.604 | | | | | | | | | | | | |
| 8 | 3 | 1:46.145 | 34.126 | 33.869 | 38.150 | 252.3 | 17:34.249 | 61 | 3 | 1:43.785 | 31.965 | 32.987 | 38.833 | 262.8 | 1:58:52.389 | | | | | | | | | | | | |
| 9 | 3 | 1:44.895 | 33.576 | 33.671 | 37.648 | 253.5 | 19:19.144 | 62 | 3 | 1:49.991 | 32.796 | 35.840 | 41.355 | 259.0 | 2:00:42.380 | | | | | | | | | | | | |
| 10 | 3 | 1:44.363 | 33.006 | 33.124 | 38.233 | 259.6 | 21:03.507 | 63 | 3 | 1:49.021 | 34.479 | 35.220 | 39.322 | 256.5 | 2:02:31.401 | | | | | | | | | | | | |
| 11 | 3 | 1:43.109 | 32.539 | 33.243 | 37.327 | 260.2 | 22:46.616 | 64 | 3 | 1:52.091 | 33.842 | 35.030 | 43.219 | 255.3 | 2:04:23.492 | | | | | | | | | | | | |
| 12 | 3 | 1:43.183 | 32.446 | 33.520 | 37.217 | 266.0 | 24:29.799 | 65 | 3 | 2:19.531 B | 34.829 | 36.886 | 1:07.816 | 254.1 | 2:06:43.023 | | | | | | | | | | | | |
| 13 | 3 | 1:42.521 | 32.327 | 32.562 | 37.632 | 261.5 | 26:12.320 | 66 | 2 | 4:59.326 | 2:42.171 | 1:02.174 | 1:14.981 | | 2:11:42.349 | | | | | | | | | | | | |
| 14 | 3 | 1:42.363 | 32.103 | 32.913 | 37.347 | 261.5 | 27:54.683 | 67 | 2 | 3:30.341 | 1:13.481 | 1:01.662 | 1:15.198 | | 2:15:12.690 | | | | | | | | | | | | |
| 15 | 3 | 1:41.714 | 31.847 | 32.911 | 36.956 | 263.4 | 29:36.397 | 68 | 2 | 3:29.678 | 1:13.600 | 1:01.451 | 1:14.627 | | 2:18:42.368 | | | | | | | | | | | | |
| 16 | 3 | 2:56.952 | 41.272 | 1:01.288 | 1:14.392 | 266.0 | 32:33.349 | 69 | 2 | 3:29.827 | 1:13.562 | 1:01.474 | 1:14.791 | | 2:22:12.195 | | | | | | | | | | | | |
| 17 | 3 | 3:28.717 | 1:13.009 | 1:01.286 | 1:14.422 | | 36:02.066 | 70 | 2 | 2:20.131 | 1:02.106 | 36.931 | 41.094 | | 2:24:32.326 | | | | | | | | | | | | |
| 18 | 3 | 3:29.108 | 1:13.019 | 1:01.493 | 1:14.596 | | 39:31.174 | 71 | 2 | 1:48.615 | 34.659 | 35.485 | 38.471 | 255.3 | 2:26:20.941 | | | | | | | | | | | | |
| 19 | 3 | 2:54.300 | 1:13.587 | 1:01.772 | 38.941 | | 42:25.474 | 72 | 2 | 1:45.908 | 33.864 | 34.812 | 37.232 | 260.2 | 2:28:06.849 | | | | | | | | | | | | |
| 20 | 3 | 1:41.722 | 32.388 | 32.431 | 36.903 | 262.1 | 44:07.196 | 73 | 2 | 1:42.174 | 32.529 | 32.755 | 36.890 | 262.8 | 2:29:49.023 | | | | | | | | | | | | |
| 21 | 3 | 1:41.067 | 31.681 | 32.361 | 37.025 | 264.7 | 45:48.263 | 74 | 2 | 1:41.673 | 32.288 | 32.449 | 36.936 | 262.1 | 2:31:30.696 | | | | | | | | | | | | |
| 22 | 3 | 1:42.463 | 31.922 | 32.985 | 37.556 | 262.8 | 47:30.726 | 75 | 2 | 1:43.196 | 32.104 | 34.043 | 37.049 | 262.1 | 2:33:13.892 | | | | | | | | | | | | |
| 23 | 3 | 1:41.011 | 31.845 | 32.256 | 36.910 | 264.7 | 49:11.737 | 76 | 2 | 1:42.081 | 32.165 | 32.527 | 37.389 | 261.5 | 2:34:55.973 | | | | | | | | | | | | |
| 24 | 3 | 1:40.656 | 31.767 | 32.331 | 36.558 | 265.4 | 50:52.393 | 77 | 2 | 1:41.455 | 31.716 | 32.984 | 36.755 | 264.1 | 2:36:37.428 | | | | | | | | | | | | |
| 25 | 3 | 1:40.818 | 31.669 | 32.303 | 36.846 | 267.3 | 52:33.211 | 78 | 2 | 1:42.894 | 33.252 | 32.688 | 36.954 | 264.1 | 2:38:20.322 | | | | | | | | | | | | |
| 26 | 3 | 1:41.339 | 32.017 | 32.303 | 37.019 | 265.4 | 54:14.550 | 79 | 2 | 1:40.704 | 31.916 | 32.105 | 36.683 | 268.7 | 2:40:01.026 | | | | | | | | | | | | |
| 27 | 3 | 1:42.290 | 32.400 | 32.543 | 37.347 | 270.0 | 55:56.840 | 80 | 2 | 1:40.491 | 31.529 | 32.170 | 36.792 | 265.4 | 2:41:41.517 | | | | | | | | | | | | |
| 28 | 3 | 1:43.161 | 32.508 | 32.790 | 37.863 | 260.9 | 57:40.001 | 81 | 2 | 1:40.623 | 31.815 | 32.267 | 36.541 | 264.7 | 2:43:22.140 | | | | | | | | | | | | |
| 29 | 3 | 1:41.709 | 32.459 | 32.317 | 36.933 | 264.7 | 59:21.710 | 82 | 2 | 1:40.788 | 31.512 | 32.212 | 37.064 | 268.0 | 2:45:02.928 | | | | | | | | | | | | |
| 30 | 3 | 1:41.931 | 32.107 | 32.376 | 37.448 | 269.3 | 1:01:03.641 | 83 | 2 | 1:40.933 | 32.258 | 32.074 | 36.601 | 264.7 | 2:46:43.861 | | | | | | | | | | | | |
| 31 | 3 | 1:43.199 | 32.244 | 32.852 | 38.103 | 263.4 | 1:02:46.840 | 84 | 2 | 1:40.829 | 31.589 | 31.960 | 37.280 | 264.7 | 2:48:24.690 | | | | | | | | | | | | |
| 32 | 3 | 1:42.606 | 32.551 | 32.517 | 37.538 | 262.8 | 1:04:29.446 | 85 | 2 | 1:40.143 | 31.430 | 32.022 | 36.691 | 264.1 | 2:50:04.833 | | | | | | | | | | | | |
| 33 | 3 | 1:41.330 | 32.016 | 32.581 | 36.733 | 262.1 | 1:06:10.776 | 86 | 2 | 2:40.838 B | 31.597 | 54.085 | 1:15.156 | 264.1 | 2:52:45.671 | | | | | | | | | | | | |
| 34 | 3 | 1:42.287 | 32.001 | 32.796 | 37.490 | 264.7 | 1:07:53.063 | 87 | 1 | 5:02.259 | 2:42.541 | 1:03.816 | 1:15.902 | | 2:57:47.930 | | | | | | | | | | | | |
| 35 | 3 | 1:41.183 | 31.741 | 32.701 | 36.741 | 264.1 | 1:09:34.246 | 88 | 1 | 2:17.268 | 45.132 | 42.959 | 49.177 | 210.1 | 3:00:05.198 | | | | | | | | | | | | |
| 36 | 3 | 1:41.570 | 31.798 | 32.196 | 37.576 | 265.4 | 1:11:15.816 | 89 | 1 | 3:05.196 | 52.178 | 1:03.556 | 1:09.462 | 241.1 | 3:03:10.394 | | | | | | | | | | | | |
| 37 | 3 | 1:42.116 | 32.380 | 32.527 | 37.209 | 256.5 | 1:12:57.932 | 90 | 1 | 2:11.050 | 41.718 | 42.762 | 46.570 | 238.4 | 3:05:21.444 | | | | | | | | | | | | |
| 38 | 3 | 1:48.919 B | 32.049 | 32.376 | 44.494 | 264.1 | 1:14:46.851 | 91 | 1 | 2:05.437 | 39.498 | 40.899 | 45.400 | 250.6 | 3:07:26.881 | | | | | | | | | | | | |
| 39 | 3 | 2:43.213 | 1:32.238 | 33.611 | 37.364 | | 1:17:30.064 | 92 | 1 | 2:04.461 | 39.516 | 40.221 | 44.724 | 251.2 | 3:09:31.342 | | | | | | | | | | | | |
| 40 | 3 | 1:41.912 | 32.062 | 32.530 | 37.320 | 262.8 | 1:19:11.976 | 93 | 1 | 2:01.113 | 40.196 | 38.421 | 42.496 | 243.2 | 3:11:32.455 | | | | | | | | | | | | |
| 41 | 3 | 1:44.513 | 32.438 | 33.520 | 38.555 | 264.1 | 1:20:56.489 | 94 | 1 | 1:52.492 | 36.814 | 35.881 | 39.797 | 257.1 | 3:13:24.947 | | | | | | | | | | | | |
| 42 | 3 | 1:42.767 | 32.267 | 33.212 | 37.288 | 262.8 | 1:22:39.256 | 95 | 1 | 1:51.166 | 36.088 | 34.672 | 40.406 | 255.9 | 3:15:16.113 | | | | | | | | | | | | |
| 43 | 3 | 2:58.040 | 42.662 | 1:00.775 | 1:14.603 | 258.4 | 1:25:37.296 | 96 | 1 | 1:47.040 | 34.871 | 33.980 | 38.189 | 262.1 | 3:17:03.153 | | | | | | | | | | | | |
| 44 | 3 | 3:28.844 | 1:12.918 | 1:01.469 | 1:14.457 | | 1:29:06.140 | 97 | 1 | 1:45.222 | 33.952 | 33.313 | 37.957 | 261.5 | 3:18:48.375 | | | | | | | | | | | | |
| 45 | 3 | 2:23.146 | 1:12.492 | 33.208 | 37.446 | | 1:31:29.286 | 98 | 1 | 1:43.066 | 32.973 | 32.824 | 37.269 | 259.6 | 3:20:31.441 | | | | | | | | | | | | |
| 46 | 3 | 1:43.916 | 32.131 | 33.504 | 38.281 | 262.1 | 1:33:13.202 | 99 | 1 | 1:42.153 | 32.333 | 32.378 | 37.442 | 260.9 | 3:22:13.594 | | | | | | | | | | | | |
| 47 | 3 | 1:41.881 | 31.900 | 32.564 | 37.417 | 263.4 | 1:34:55.083 | 100 | 1 | 1:42.619 | 32.206 | 32.860 | 37.553 | 263.4 | 3:23:56.213 | | | | | | | | | | | | |
| 48 | 3 | 1:41.315 | 31.919 | 32.396 | 37.000 | 262.8 | 1:36:36.398 | 101 | 1 | 1:44.117 | 33.403 | 33.246 | 37.468 | 259.0 | 3:25:40.330 | | | | | | | | | | | | |
| 49 | 3 | 1:41.435 | 31.845 | 32.418 | 37.172 | 264.7 | 1:38:17.833 | 102 | 1 | 1:42.759 | 32.418 | 33.205 | 37.136 | 262.1 | 3:27:23.089 | | | | | | | | | | | | |
| 50 | 3 | 1:41.974 | 31.875 | 32.380 | 37.719 | 264.7 | 1:39:59.807 | 103 | 1 | 1:42.187 | 32.293 | 32.660 | 37.234 | 264.1 | 3:29:05.276 | | | | | | | | | | | | |



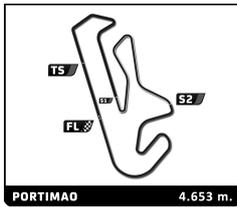


EUROPEAN LE MANS SERIES
4 Hours of Portimao
Race

Sector Analysis

| | | | | | | | | | | | | Lap under Red Flag | | Invalidated Lap | | Personal Best | | Session Best | | B Crossing the pit lane | |
|----------|---|--------------------------|---------------|---------------|-------------------|--------|-------------------------|------|---|-------------------|----------|--------------------|----------|-----------------|-------------|---------------|--|--------------|--|-------------------------|--|
| Lap | D | Time | Sector 1 | Sector 2 | Sector 3 | T. Spd | Elapsed | Lap | D | Time | Sector 1 | Sector 2 | Sector 3 | T. Spd | Elapsed | | | | | | |
| 104 | 1 | 1:41.219 | 31.748 | 32.276 | 37.195 | 262.1 | 3:30:46.495 | 34 | 2 | 1:40.245 | 31.939 | 31.822 | 36.484 | 264.1 | 1:11:07.940 | | | | | | |
| 105 | 1 | 1:40.924 | 31.633 | 32.724 | 36.567 | 257.8 | 3:32:27.419 | 35 | 2 | 1:39.587 | 31.427 | 31.640 | 36.520 | 264.7 | 1:12:47.527 | | | | | | |
| 106 | 1 | 1:39.926 | 31.351 | 32.015 | 36.560 | 260.9 | 3:34:07.345 | 36 | 2 | 1:39.748 | 31.303 | 31.573 | 36.872 | 266.0 | 1:14:27.275 | | | | | | |
| 107 | 1 | 1:41.089 | 31.622 | 31.990 | 37.477 | 262.1 | 3:35:48.434 | 37 | 2 | 1:39.853 | 31.413 | 31.670 | 36.770 | 266.7 | 1:16:07.128 | | | | | | |
| 108 | 1 | 1:39.766 | 31.491 | 31.815 | 36.460 | 260.2 | 3:37:28.200 | 38 | 2 | 1:39.419 | 31.395 | 31.750 | 36.274 | 264.7 | 1:17:46.547 | | | | | | |
| 109 | 1 | 1:41.101 | 31.419 | 32.114 | 37.568 | 258.4 | 3:39:09.301 | 39 | 2 | 1:39.401 | 31.252 | 31.821 | 36.328 | 265.4 | 1:19:25.948 | | | | | | |
| 110 | 1 | 1:41.143 | 32.425 | 32.037 | 36.681 | 262.8 | 3:40:50.444 | 40 | 2 | 1:40.341 | 31.184 | 32.305 | 36.852 | 266.0 | 1:21:06.289 | | | | | | |
| 111 | 1 | 1:40.381 | 31.466 | 32.171 | 36.744 | 262.8 | 3:42:30.825 | 41 | 2 | 1:40.019 | 31.532 | 32.202 | 36.285 | 266.0 | 1:22:46.308 | | | | | | |
| 112 | 1 | 1:41.257 | 31.480 | 32.452 | 37.325 | 264.7 | 3:44:12.082 | 42 | 2 | 3:02.160 B | 45.655 | 1:00.722 | 1:15.783 | 266.7 | 1:25:48.468 | | | | | | |
| 113 | 1 | 1:40.801 | 32.080 | 31.966 | 36.755 | 261.5 | 3:45:52.883 | 43 | 3 | 4:42.314 | 2:41.888 | 1:01.284 | 59.142 | | 1:30:30.782 | | | | | | |
| 114 | 1 | 1:40.643 | 31.493 | 32.589 | 36.561 | 262.1 | 3:47:33.526 | 44 | 3 | 1:41.745 | 32.188 | 32.351 | 37.206 | 256.5 | 1:32:12.527 | | | | | | |
| 115 | 1 | 1:42.133 | 31.409 | 32.040 | 38.684 | 263.4 | 3:49:15.659 | 45 | 3 | 1:40.687 | 31.530 | 32.158 | 36.999 | 265.4 | 1:33:53.214 | | | | | | |
| 116 | 1 | 3:24.539 | 1:09.357 | 1:00.863 | 1:14.319 | | 3:52:40.198 | 46 | 3 | 1:41.208 | 31.595 | 32.635 | 36.978 | 264.1 | 1:35:34.422 | | | | | | |
| 117 | 1 | 3:27.721 | 1:12.510 | 1:01.009 | 1:14.202 | | 3:56:07.919 | 47 | 3 | 1:40.517 | 31.622 | 32.076 | 36.819 | 268.0 | 1:37:14.939 | | | | | | |
| 118 | 1 | 2:13.148 | 1:03.641 | 32.874 | 36.633 | | 3:58:21.067 | 48 | 3 | 1:41.030 | 31.862 | 32.126 | 37.042 | 265.4 | 1:38:55.969 | | | | | | |
| 119 | 1 | 1:40.098 | 31.584 | 31.967 | 36.547 | 262.1 | 4:00:01.165 | 49 | 3 | 1:42.321 | 31.852 | 32.690 | 37.779 | 266.0 | 1:40:38.290 | | | | | | |
| 120 | 1 | 1:40.524 | 31.497 | 31.743 | 37.284 | 257.1 | 4:01:41.689 | 50 | 3 | 1:40.641 | 31.605 | 32.081 | 36.955 | 265.4 | 1:42:18.931 | | | | | | |
| 3 | | United Autosports | | | | | Ligier JS P320 - Nissan | | | | | | | | | | | | | | |
| | | 1. James MCGUIRE | | | 3. Andrew BENTLEY | | | LMP3 | | | | | | | | | | | | | |
| | | 2. Kay VAN BERLO | | | | | | | | | | | | | | | | | | | |
| 1 | 1 | 3:26.161 | 1:18.376 | 48.021 | 1:19.764 | | 3:26.161 | 51 | 3 | 1:41.504 | 31.757 | 32.553 | 37.194 | 266.0 | 1:44:00.435 | | | | | | |
| 2 | 1 | 2:39.160 | 56.269 | 50.919 | 51.972 | 174.5 | 6:05.321 | 52 | 3 | 1:41.970 | 31.998 | 32.826 | 37.146 | 265.4 | 1:45:42.405 | | | | | | |
| 3 | 1 | 2:15.095 | 44.270 | 44.268 | 46.557 | 216.4 | 8:20.416 | 53 | 3 | 1:41.941 | 31.731 | 32.545 | 37.665 | 265.4 | 1:47:24.346 | | | | | | |
| 4 | 1 | 2:11.222 | 42.261 | 41.226 | 47.735 | 222.7 | 10:31.638 | 54 | 3 | 1:41.396 | 32.301 | 32.284 | 36.811 | 262.8 | 1:49:05.742 | | | | | | |
| 5 | 1 | 2:08.286 | 41.497 | 42.240 | 44.549 | 233.3 | 12:39.924 | 55 | 3 | 1:40.992 | 32.059 | 32.145 | 36.788 | 264.7 | 1:50:46.734 | | | | | | |
| 6 | 1 | 2:02.925 | 40.705 | 38.450 | 43.770 | 238.4 | 14:42.849 | 56 | 3 | 1:41.950 | 31.689 | 32.831 | 37.430 | 265.4 | 1:52:28.684 | | | | | | |
| 7 | 1 | 1:54.858 | 37.132 | 36.546 | 41.180 | 253.5 | 16:37.707 | 57 | 3 | 1:41.133 | 31.837 | 32.503 | 36.793 | 265.4 | 1:54:09.817 | | | | | | |
| 8 | 1 | 1:51.483 | 35.507 | 36.667 | 39.309 | 257.8 | 18:29.190 | 58 | 3 | 1:42.353 | 31.848 | 32.908 | 37.597 | 265.4 | 1:55:52.170 | | | | | | |
| 9 | 1 | 1:49.331 | 34.974 | 35.271 | 39.086 | 257.8 | 20:18.521 | 59 | 3 | 1:41.913 | 31.977 | 32.491 | 37.445 | 266.7 | 1:57:34.083 | | | | | | |
| 10 | 1 | 1:49.292 | 35.523 | 34.828 | 38.941 | 260.2 | 22:07.813 | 60 | 3 | 1:45.039 | 33.428 | 33.005 | 38.606 | 266.0 | 1:59:19.122 | | | | | | |
| 11 | 1 | 1:49.724 | 34.362 | 35.939 | 39.423 | 259.0 | 23:57.537 | 61 | 3 | 1:46.104 | 33.728 | 34.050 | 38.326 | 260.9 | 2:01:05.226 | | | | | | |
| 12 | 1 | 1:47.403 | 33.955 | 34.962 | 38.486 | 262.1 | 25:44.940 | 62 | 3 | 1:45.973 | 33.733 | 33.674 | 38.566 | 262.8 | 2:02:51.199 | | | | | | |
| 13 | 1 | 1:48.099 | 34.689 | 35.598 | 37.812 | 254.1 | 27:33.039 | 63 | 3 | 1:49.611 | 33.123 | 34.522 | 41.966 | 262.1 | 2:04:40.810 | | | | | | |
| 14 | 1 | 1:47.700 | 34.464 | 34.742 | 38.494 | 250.6 | 29:20.739 | 64 | 3 | 2:24.703 | 35.836 | 37.888 | 1:10.979 | 256.5 | 2:07:05.513 | | | | | | |
| 15 | 1 | 2:45.028 | 33.800 | 56.726 | 1:14.502 | 262.8 | 32:05.767 | 65 | 3 | 3:34.065 B | 1:13.681 | 1:02.776 | 1:17.608 | | 2:10:39.578 | | | | | | |
| 16 | 1 | 3:29.558 | 1:13.007 | 1:01.840 | 1:14.711 | | 35:35.325 | 66 | 3 | 5:00.599 | 2:42.634 | 1:02.671 | 1:15.294 | | 2:15:40.177 | | | | | | |
| 17 | 1 | 3:30.085 | 1:13.218 | 1:01.830 | 1:15.037 | | 39:05.410 | 67 | 3 | 3:29.245 | 1:13.194 | 1:01.826 | 1:14.225 | | 2:19:09.422 | | | | | | |
| 18 | 1 | 3:05.656 | 1:13.169 | 1:01.337 | 51.150 | | 42:11.066 | 68 | 3 | 3:30.591 B | 1:13.060 | 1:01.475 | 1:16.056 | | 2:22:40.013 | | | | | | |
| 19 | 1 | 1:47.140 | 33.965 | 34.917 | 38.258 | 258.4 | 43:58.206 | 69 | 2 | 2:43.150 | 1:30.108 | 35.436 | 37.606 | | 2:25:23.163 | | | | | | |
| 20 | 1 | 1:46.364 | 33.680 | 33.896 | 38.788 | 252.3 | 45:44.570 | 70 | 2 | 1:41.987 | 32.535 | 32.566 | 36.886 | 259.0 | 2:27:05.150 | | | | | | |
| 21 | 1 | 1:46.633 | 33.729 | 34.169 | 38.735 | 266.0 | 47:31.203 | 71 | 2 | 1:42.488 | 32.342 | 32.870 | 37.276 | 262.8 | 2:28:47.638 | | | | | | |
| 22 | 1 | 1:44.774 | 32.733 | 33.774 | 38.267 | 266.7 | 49:15.977 | 72 | 2 | 1:40.397 | 31.814 | 32.130 | 36.453 | 263.4 | 2:30:28.035 | | | | | | |
| 23 | 1 | 1:51.771 B | 33.148 | 33.727 | 44.896 | 265.4 | 51:07.748 | 73 | 2 | 1:40.068 | 31.234 | 31.865 | 36.969 | 266.0 | 2:32:08.103 | | | | | | |
| 24 | 2 | 2:48.614 | 1:39.148 | 32.642 | 36.824 | | 53:56.362 | 74 | 2 | 1:40.334 | 31.364 | 32.306 | 36.664 | 266.0 | 2:33:48.437 | | | | | | |
| 25 | 2 | 1:40.674 | 31.957 | 32.209 | 36.508 | 264.7 | 55:37.036 | 75 | 2 | 1:40.414 | 31.554 | 32.143 | 36.717 | 266.0 | 2:35:28.851 | | | | | | |
| 26 | 2 | 1:39.820 | 31.461 | 32.029 | 36.330 | 264.7 | 57:16.856 | 76 | 2 | 1:40.210 | 31.353 | 31.869 | 36.988 | 264.7 | 2:37:09.061 | | | | | | |
| 27 | 2 | 1:45.067 B | 31.232 | 31.808 | 42.027 | 264.7 | 59:01.923 | 77 | 2 | 1:39.938 | 31.568 | 31.674 | 36.696 | 266.7 | 2:38:48.999 | | | | | | |
| 28 | 2 | 2:03.341 | 54.529 | 31.873 | 36.939 | | 1:01:05.264 | 78 | 2 | 1:39.738 | 31.497 | 31.784 | 36.457 | 264.1 | 2:40:28.737 | | | | | | |
| 29 | 2 | 1:41.802 | 32.098 | 32.323 | 37.381 | 266.7 | 1:02:47.066 | 79 | 2 | 1:40.229 | 31.381 | 32.400 | 36.448 | 266.0 | 2:42:08.966 | | | | | | |
| 30 | 2 | 1:39.735 | 31.654 | 31.754 | 36.327 | 268.0 | 1:04:26.801 | 80 | 2 | 1:40.441 | 31.752 | 32.369 | 36.320 | 268.0 | 2:43:49.407 | | | | | | |
| 31 | 2 | 1:39.605 | 31.426 | 31.840 | 36.339 | 262.8 | 1:06:06.406 | 81 | 2 | 1:40.626 | 32.080 | 32.125 | 36.421 | 266.0 | 2:45:30.033 | | | | | | |
| 32 | 2 | 1:39.688 | 31.558 | 31.770 | 36.360 | 266.0 | 1:07:46.094 | 82 | 2 | 1:40.837 | 31.775 | 32.258 | 36.804 | 267.3 | 2:47:10.870 | | | | | | |
| 33 | 2 | 1:41.601 | 31.566 | 32.394 | 37.641 | 266.7 | 1:09:27.695 | 83 | 2 | 1:39.698 | 31.370 | 31.899 | 36.429 | 267.3 | 2:48:50.568 | | | | | | |
| | | | | | | | | 84 | 2 | 1:40.050 | 31.515 | 32.236 | 36.299 | 266.7 | 2:50:30.618 | | | | | | |
| | | | | | | | | 85 | 2 | 3:01.773 | 46.032 | 1:01.346 | 1:14.395 | 266.0 | 2:53:32.391 | | | | | | |
| | | | | | | | | 86 | 2 | 3:30.737 | 1:13.363 | 1:02.346 | 1:15.028 | | 2:57:03.128 | | | | | | |



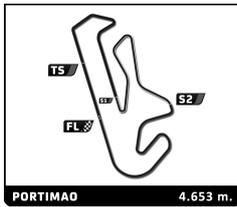


EUROPEAN LE MANS SERIES
4 Hours of Portimao
Race

Sector Analysis

| Lap under Red Flag | | | | | | | | | | | | | Invalidated Lap | Personal Best | Session Best | B Crossing the pit lane | |
|--------------------|---|-------------------------|---------------|---------------|-------------------|--------|-----------------------------|------|---|------------|----------|----------|-----------------|---------------|--------------|-------------------------|--|
| Lap | D | Time | Sector 1 | Sector 2 | Sector 3 | T. Spd | Elapsed | Lap | D | Time | Sector 1 | Sector 2 | Sector 3 | T. Spd | Elapsed | | |
| 87 | 2 | 2:27.716 | 1:02.041 | 40.384 | 45.291 | | 2:59:30.844 | 18 | 3 | 3:00.286 | 1:13.317 | 1:01.081 | 45.888 | | 42:19.635 | | |
| 88 | 2 | 2:45.826 | 39.317 | 51.538 | 1:14.971 | 246.0 | 3:02:16.670 | 19 | 3 | 1:43.638 | 33.118 | 33.221 | 37.299 | 260.9 | 44:03.273 | | |
| 89 | 2 | 2:26.835 | 1:02.235 | 39.267 | 45.333 | | 3:04:43.505 | 20 | 3 | 1:42.209 | 32.346 | 32.640 | 37.223 | 266.0 | 45:45.482 | | |
| 90 | 2 | 2:00.512 | 38.494 | 38.674 | 43.344 | 253.5 | 3:06:44.017 | 21 | 3 | 1:42.671 | 32.617 | 32.731 | 37.323 | 270.0 | 47:28.153 | | |
| 91 | 2 | 1:56.903 | 37.231 | 38.286 | 41.386 | 254.7 | 3:08:40.920 | 22 | 3 | 1:41.377 | 31.989 | 32.456 | 36.932 | 271.4 | 49:09.530 | | |
| 92 | 2 | 1:54.020 | 36.654 | 36.934 | 40.432 | 258.4 | 3:10:34.940 | 23 | 3 | 1:41.037 | 31.884 | 32.334 | 36.819 | 271.4 | 50:50.567 | | |
| 93 | 2 | 1:50.629 | 36.697 | 35.050 | 38.882 | 259.6 | 3:12:25.569 | 24 | 3 | 1:41.205 | 31.829 | 32.412 | 36.964 | 271.4 | 52:31.772 | | |
| 94 | 2 | 1:46.838 | 35.244 | 33.564 | 38.030 | 261.5 | 3:14:12.407 | 25 | 3 | 1:41.962 | 31.795 | 32.538 | 37.629 | 272.0 | 54:13.734 | | |
| 95 | 2 | 1:46.371 | 34.635 | 34.217 | 37.519 | 262.1 | 3:15:58.778 | 26 | 3 | 1:42.575 | 32.060 | 32.575 | 37.940 | 267.3 | 55:56.309 | | |
| 96 | 2 | 1:48.017 | 32.898 | 34.059 | 41.060 | 260.2 | 3:17:46.795 | 27 | 3 | 1:49.284 B | 32.369 | 32.740 | 44.175 | 267.3 | 57:45.593 | | |
| 97 | 2 | 1:41.036 | 32.152 | 32.347 | 36.537 | 262.1 | 3:19:27.831 | 28 | 3 | 2:06.644 | 55.722 | 33.484 | 37.438 | | 59:52.237 | | |
| 98 | 2 | 1:41.374 | 31.711 | 32.210 | 37.453 | 264.1 | 3:21:09.205 | 29 | 3 | 1:42.362 | 32.157 | 32.852 | 37.353 | 268.7 | 1:01:34.599 | | |
| 99 | 2 | 1:42.561 | 32.273 | 32.653 | 37.635 | 262.1 | 3:22:51.766 | 30 | 3 | 1:42.614 | 31.692 | 32.721 | 38.201 | 269.3 | 1:03:17.213 | | |
| 100 | 2 | 1:42.407 | 31.891 | 32.570 | 37.946 | 263.4 | 3:24:34.173 | 31 | 3 | 1:41.388 | 32.106 | 32.407 | 36.875 | 270.0 | 1:04:58.601 | | |
| 101 | 2 | 1:43.505 | 32.448 | 33.392 | 37.665 | 260.9 | 3:26:17.678 | 32 | 3 | 1:41.385 | 31.923 | 32.510 | 36.952 | 270.7 | 1:06:39.986 | | |
| 102 | 2 | 1:42.835 | 33.017 | 32.539 | 37.279 | 262.1 | 3:28:00.513 | 33 | 3 | 1:42.010 | 32.452 | 32.676 | 36.882 | 268.7 | 1:08:21.996 | | |
| 103 | 2 | 1:42.676 | 32.661 | 32.756 | 37.259 | 262.8 | 3:29:43.189 | 34 | 3 | 1:41.031 | 31.768 | 32.387 | 36.876 | 268.0 | 1:10:03.027 | | |
| 104 | 2 | 1:39.442 | 31.274 | 31.954 | 36.214 | 265.4 | 3:31:22.631 | 35 | 3 | 1:41.616 | 31.957 | 32.581 | 37.078 | 270.0 | 1:11:44.643 | | |
| 105 | 2 | 1:39.900 | 31.364 | 31.666 | 36.870 | 264.1 | 3:33:02.531 | 36 | 3 | 1:43.341 | 32.537 | 32.797 | 38.007 | 272.7 | 1:13:27.984 | | |
| 106 | 2 | 1:39.447 | 31.404 | 31.538 | 36.505 | 264.1 | 3:34:41.978 | 37 | 3 | 1:42.628 | 32.867 | 32.495 | 37.266 | 267.3 | 1:15:10.612 | | |
| 107 | 2 | 1:45.856 B | 31.382 | 31.833 | 42.641 | 264.7 | 3:36:27.834 | 38 | 3 | 1:42.053 | 32.101 | 32.698 | 37.254 | 272.0 | 1:16:52.665 | | |
| 108 | 2 | 2:22.071 | 1:13.732 | 31.809 | 36.530 | | 3:38:49.905 | 39 | 3 | 1:43.357 | 33.612 | 32.677 | 37.068 | 268.7 | 1:18:36.022 | | |
| 109 | 2 | 1:39.110 | 31.165 | 31.737 | 36.208 | 263.4 | 3:40:29.015 | 40 | 3 | 1:42.858 | 32.220 | 32.565 | 38.073 | 271.4 | 1:20:18.880 | | |
| 110 | 2 | 1:39.523 | 31.142 | 31.819 | 36.562 | 264.1 | 3:42:08.538 | 41 | 3 | 1:44.814 | 32.952 | 33.975 | 37.887 | 264.7 | 1:22:03.694 | | |
| 111 | 2 | 1:39.661 | 31.139 | 31.972 | 36.550 | 266.0 | 3:43:48.199 | 42 | 3 | 2:35.949 B | 34.478 | 45.522 | 1:15.949 | 271.4 | 1:24:39.643 | | |
| 112 | 2 | 1:39.123 | 31.125 | 31.678 | 36.320 | 264.7 | 3:45:27.322 | 43 | 2 | 4:57.991 | 2:43.385 | 1:00.552 | 1:14.054 | | 1:29:37.634 | | |
| 113 | 2 | 1:38.942 | 31.110 | 31.478 | 36.354 | 265.4 | 3:47:06.264 | 44 | 2 | 2:10.746 | 58.937 | 33.784 | 38.025 | | 1:31:48.380 | | |
| 114 | 2 | 1:39.300 | 31.254 | 31.642 | 36.404 | 265.4 | 3:48:45.564 | 45 | 2 | 1:43.375 | 32.527 | 33.231 | 37.617 | 265.4 | 1:33:31.755 | | |
| 115 | 2 | 2:45.778 | 31.826 | 59.894 | 1:14.058 | 265.4 | 3:51:31.342 | 46 | 2 | 1:43.066 | 32.050 | 33.109 | 37.907 | 268.7 | 1:35:14.821 | | |
| 116 | 2 | 3:27.160 | 1:12.335 | 1:00.700 | 1:14.125 | | 3:54:58.502 | 47 | 2 | 1:44.462 | 32.326 | 34.014 | 38.122 | 269.3 | 1:36:59.283 | | |
| 117 | 2 | 2:45.712 | 1:12.437 | 56.681 | 36.594 | | 3:57:44.214 | 48 | 2 | 1:43.281 | 32.087 | 33.046 | 38.148 | 268.7 | 1:38:42.564 | | |
| 118 | 2 | 1:39.299 | 31.848 | 31.591 | 35.860 | 261.5 | 3:59:23.513 | 49 | 2 | 1:42.293 | 31.956 | 32.944 | 37.393 | 268.0 | 1:40:24.857 | | |
| 119 | 2 | 1:38.422 | 31.177 | 31.311 | 35.934 | 265.4 | 4:01:01.935 | 50 | 2 | 1:42.626 | 32.152 | 32.755 | 37.719 | 269.3 | 1:42:07.483 | | |
| 4 | | DKR Engineering | | | | | Duquaine M30 - D08 - Nissan | | | | | | | | | | |
| | | 1. Sebastian ALVAREZ | | | 3. Tom VAN ROMPUY | | | LMP3 | | | | | | | | | |
| | | 2. Alexander BUKHANTSOV | | | | | | | | | | | | | | | |
| 1 | 3 | 3:26.622 | 1:20.776 | 46.887 | 1:18.959 | | 3:26.622 | 51 | 2 | 1:42.988 | 31.961 | 32.919 | 38.108 | 270.0 | 1:43:50.471 | | |
| 2 | 3 | 2:41.976 | 50.486 | 1:05.378 | 46.112 | 181.8 | 6:08.598 | 52 | 2 | 1:43.603 | 32.746 | 32.963 | 37.894 | 269.3 | 1:45:34.074 | | |
| 3 | 3 | 2:09.368 | 42.163 | 41.523 | 45.682 | 219.5 | 8:17.966 | 53 | 2 | 1:42.758 | 31.897 | 32.949 | 37.912 | 270.0 | 1:47:16.832 | | |
| 4 | 3 | 2:02.498 | 39.950 | 39.449 | 43.099 | 227.4 | 10:20.464 | 54 | 2 | 1:42.478 | 32.272 | 32.682 | 37.524 | 268.7 | 1:48:59.310 | | |
| 5 | 3 | 1:59.924 | 38.738 | 38.946 | 42.240 | 233.8 | 12:20.388 | 55 | 2 | 1:42.157 | 32.007 | 32.677 | 37.473 | 266.7 | 1:50:41.467 | | |
| 6 | 3 | 1:55.906 | 37.920 | 37.332 | 40.654 | 255.3 | 14:16.294 | 56 | 2 | 1:42.050 | 32.016 | 32.588 | 37.446 | 270.0 | 1:52:23.517 | | |
| 7 | 3 | 1:51.816 | 35.952 | 35.931 | 39.933 | 247.7 | 16:08.110 | 57 | 2 | 1:41.831 | 31.798 | 32.759 | 37.274 | 268.0 | 1:54:05.348 | | |
| 8 | 3 | 1:52.718 | 36.101 | 36.748 | 39.869 | 245.5 | 18:00.828 | 58 | 2 | 1:41.884 | 31.866 | 32.710 | 37.308 | 268.0 | 1:55:47.232 | | |
| 9 | 3 | 1:49.570 | 34.769 | 35.174 | 39.627 | 266.0 | 19:50.398 | 59 | 2 | 1:42.132 | 31.659 | 33.041 | 37.432 | 268.7 | 1:57:29.364 | | |
| 10 | 3 | 1:47.223 | 33.901 | 34.764 | 38.558 | 266.7 | 21:37.621 | 60 | 2 | 1:42.574 | 31.622 | 32.881 | 38.071 | 268.7 | 1:59:11.938 | | |
| 11 | 3 | 1:46.472 | 33.641 | 34.360 | 38.471 | 264.7 | 23:24.093 | 61 | 2 | 1:52.147 | 32.894 | 35.710 | 43.543 | 268.0 | 2:01:04.085 | | |
| 12 | 3 | 1:46.244 | 34.384 | 33.636 | 38.224 | 266.0 | 25:10.337 | 62 | 2 | 1:50.406 | 34.826 | 35.851 | 39.729 | 263.4 | 2:02:54.491 | | |
| 13 | 3 | 1:45.897 | 33.875 | 33.752 | 38.270 | 265.4 | 26:56.234 | 63 | 2 | 1:55.732 | 34.103 | 35.484 | 46.145 | 264.7 | 2:04:50.223 | | |
| 14 | 3 | 1:43.566 | 32.567 | 33.145 | 37.854 | 266.0 | 28:39.800 | 64 | 2 | 2:35.049 | 38.350 | 42.042 | 1:14.657 | 252.9 | 2:07:25.272 | | |
| 15 | 3 | 2:11.321 | 33.032 | 33.828 | 1:04.461 | 266.0 | 30:51.121 | 65 | 2 | 3:32.829 | 1:14.463 | 1:02.856 | 1:15.510 | | 2:10:58.101 | | |
| 16 | 3 | 3:29.522 B | 1:13.027 | 1:01.190 | 1:15.305 | | 34:20.643 | 66 | 2 | 3:32.842 | 1:14.057 | 1:03.329 | 1:15.456 | | 2:14:30.943 | | |
| 17 | 3 | 4:58.706 | 2:43.459 | 1:01.225 | 1:14.022 | | 39:19.349 | 67 | 2 | 3:32.545 B | 1:13.788 | 1:02.435 | 1:16.322 | | 2:18:03.488 | | |
| | | | | | | | | 68 | 1 | 4:35.872 | 2:20.421 | 1:01.166 | 1:14.285 | | 2:22:39.360 | | |
| | | | | | | | | 69 | 1 | 2:02.279 | 51.752 | 33.275 | 37.252 | | 2:24:41.639 | | |
| | | | | | | | | 70 | 1 | 1:41.430 | 32.212 | 32.316 | 36.902 | 268.7 | 2:26:23.069 | | |





EUROPEAN LE MANS SERIES
4 Hours of Portimao
Race

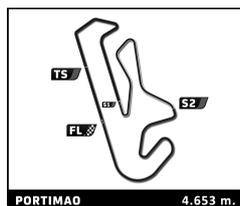
Sector Analysis

| | | | | | | | | | | | | | Lap under Red Flag | | Invalidated Lap | | Personal Best | | Session Best | | B Crossing the pit lane | |
|-----|---|----------|----------|----------|----------|--------|-------------|-----|---|----------|----------|----------|--------------------|--------|-----------------|--|---------------|--|--------------|--|-------------------------|--|
| Lap | D | Time | Sector 1 | Sector 2 | Sector 3 | T. Spd | Elapsed | Lap | D | Time | Sector 1 | Sector 2 | Sector 3 | T. Spd | Elapsed | | | | | | | |
| 71 | 1 | 1:42.565 | 31.853 | 34.173 | 36.539 | 268.7 | 2:28:05.634 | 2 | 3 | 2:31.871 | 53.591 | 47.008 | 51.272 | 169.5 | 6:05.628 | | | | | | | |
| 72 | 1 | 1:39.318 | 31.006 | 31.855 | 36.457 | 270.0 | 2:29:44.952 | 3 | 3 | 2:11.926 | 41.442 | 43.836 | 46.648 | 241.1 | 8:17.554 | | | | | | | |
| 73 | 1 | 1:40.198 | 31.063 | 31.705 | 37.430 | 271.4 | 2:31:25.150 | 4 | 3 | 2:02.135 | 39.236 | 39.301 | 43.598 | 252.9 | 10:19.689 | | | | | | | |
| 74 | 1 | 1:39.973 | 31.232 | 31.905 | 36.836 | 270.0 | 2:33:05.123 | 5 | 3 | 2:00.575 | 38.346 | 39.480 | 42.749 | 251.7 | 12:20.264 | | | | | | | |
| 75 | 1 | 1:42.455 | 31.843 | 33.341 | 37.271 | 272.0 | 2:34:47.578 | 6 | 3 | 1:59.765 | 38.969 | 39.160 | 41.636 | 254.7 | 14:20.029 | | | | | | | |
| 76 | 1 | 1:41.225 | 31.676 | 32.728 | 36.821 | 269.3 | 2:36:28.803 | 7 | 3 | 1:54.843 | 36.849 | 37.897 | 40.097 | 257.8 | 16:14.872 | | | | | | | |
| 77 | 1 | 1:41.027 | 31.575 | 32.390 | 37.062 | 271.4 | 2:38:09.830 | 8 | 3 | 1:54.964 | 37.700 | 37.877 | 39.387 | 260.9 | 18:09.836 | | | | | | | |
| 78 | 1 | 1:40.780 | 31.330 | 32.142 | 37.308 | 272.0 | 2:39:50.610 | 9 | 3 | 1:50.087 | 34.915 | 36.381 | 38.791 | 260.9 | 19:59.923 | | | | | | | |
| 79 | 1 | 1:42.607 | 33.072 | 32.382 | 37.153 | 268.0 | 2:41:33.217 | 10 | 3 | 1:48.199 | 34.458 | 35.495 | 38.246 | 264.1 | 21:48.122 | | | | | | | |
| 80 | 1 | 1:40.567 | 31.623 | 32.225 | 36.719 | 271.4 | 2:43:13.784 | 11 | 3 | 1:47.484 | 34.312 | 35.049 | 38.123 | 260.9 | 23:35.606 | | | | | | | |
| 81 | 1 | 1:40.383 | 31.281 | 32.229 | 36.873 | 271.4 | 2:44:54.167 | 12 | 3 | 1:48.802 | 33.861 | 35.385 | 39.556 | 262.1 | 25:24.408 | | | | | | | |
| 82 | 1 | 1:42.143 | 32.072 | 32.555 | 37.516 | 271.4 | 2:46:36.310 | 13 | 3 | 1:46.508 | 34.741 | 33.994 | 37.773 | 257.1 | 27:10.916 | | | | | | | |
| 83 | 1 | 1:40.971 | 31.305 | 32.066 | 37.600 | 271.4 | 2:48:17.281 | 14 | 3 | 1:44.803 | 33.160 | 34.072 | 37.571 | 264.1 | 28:55.719 | | | | | | | |
| 84 | 1 | 1:41.203 | 31.384 | 32.307 | 37.512 | 270.0 | 2:49:58.484 | 15 | 3 | 2:22.641 | 32.872 | 35.230 | 1:14.539 | 265.4 | 31:18.360 | | | | | | | |
| 85 | 1 | 2:31.806 | 31.656 | 46.792 | 1:13.358 | 267.3 | 2:52:30.290 | 16 | 3 | 3:27.522 | 1:12.676 | 1:01.024 | 1:13.822 | | 34:45.882 | | | | | | | |
| 86 | 1 | 3:31.085 | 1:13.438 | 1:01.821 | 1:15.826 | | 2:56:01.375 | 17 | 3 | 3:28.189 | 1:12.767 | 1:01.277 | 1:14.145 | | 38:14.071 | | | | | | | |
| 87 | 1 | 3:10.450 | 1:45.344 | 39.057 | 46.049 | | 2:59:11.825 | 18 | 3 | 3:28.566 | 1:12.990 | 1:01.394 | 1:14.182 | | 41:42.637 | | | | | | | |
| 88 | 1 | 2:32.555 | 38.629 | 39.188 | 1:14.738 | 252.9 | 3:01:44.380 | 19 | 3 | 1:58.079 | 42.056 | 37.292 | 38.731 | 198.5 | 43:40.716 | | | | | | | |
| 89 | 1 | 2:40.623 | 1:13.850 | 40.859 | 45.914 | | 3:04:25.003 | 20 | 3 | 1:43.441 | 32.882 | 33.282 | 37.277 | 266.7 | 45:24.157 | | | | | | | |
| 90 | 1 | 2:02.299 | 37.855 | 38.815 | 45.629 | 254.1 | 3:06:27.302 | 21 | 3 | 1:43.392 | 32.796 | 32.652 | 37.944 | 266.0 | 47:07.549 | | | | | | | |
| 91 | 1 | 2:00.782 | 38.536 | 39.387 | 42.859 | 255.3 | 3:08:28.084 | 22 | 3 | 1:42.535 | 32.754 | 32.824 | 36.957 | 264.1 | 48:50.084 | | | | | | | |
| 92 | 1 | 1:56.014 | 37.149 | 38.441 | 40.424 | 259.0 | 3:10:24.098 | 23 | 3 | 1:41.759 | 32.063 | 32.655 | 37.041 | 266.0 | 50:31.843 | | | | | | | |
| 93 | 1 | 1:53.263 | 36.034 | 36.330 | 40.899 | 261.5 | 3:12:17.361 | 24 | 3 | 1:41.458 | 31.904 | 32.414 | 37.140 | 266.7 | 52:13.301 | | | | | | | |
| 94 | 1 | 1:43.967 | 33.055 | 33.089 | 37.823 | 263.4 | 3:14:01.328 | 25 | 3 | 1:41.808 | 32.443 | 32.425 | 36.940 | 267.3 | 53:55.109 | | | | | | | |
| 95 | 1 | 1:55.217 | 32.407 | 37.004 | 45.806 | 263.4 | 3:15:56.545 | 26 | 3 | 1:41.276 | 31.881 | 32.464 | 36.931 | 267.3 | 55:36.385 | | | | | | | |
| 96 | 1 | 2:06.000 | 56.083 | 32.869 | 37.048 | | 3:18:02.545 | 27 | 3 | 1:41.956 | 32.111 | 32.790 | 37.055 | 264.7 | 57:18.341 | | | | | | | |
| 97 | 1 | 1:42.281 | 31.814 | 32.525 | 37.942 | 268.7 | 3:19:44.826 | 28 | 3 | 1:41.060 | 31.790 | 32.408 | 36.862 | 266.7 | 58:59.401 | | | | | | | |
| 98 | 1 | 1:42.417 | 31.574 | 32.871 | 37.972 | 268.7 | 3:21:27.243 | 29 | 3 | 1:52.290 | 41.473 | 33.138 | 37.679 | 265.4 | 1:00:51.691 | | | | | | | |
| 99 | 1 | 1:47.858 | 32.288 | 32.806 | 42.764 | 264.1 | 3:23:15.101 | 30 | 3 | 1:43.113 | 33.325 | 32.802 | 36.986 | 264.1 | 1:02:34.804 | | | | | | | |
| 100 | 1 | 2:06.872 | 55.464 | 34.079 | 37.329 | | 3:25:21.973 | 31 | 3 | 1:43.030 | 32.420 | 32.928 | 37.682 | 266.0 | 1:04:17.834 | | | | | | | |
| 101 | 1 | 1:43.290 | 32.613 | 32.960 | 37.717 | 264.7 | 3:27:05.263 | 32 | 3 | 1:42.129 | 32.365 | 32.590 | 37.174 | 265.4 | 1:05:59.963 | | | | | | | |
| 102 | 1 | 1:40.650 | 31.635 | 31.896 | 37.119 | 266.7 | 3:28:45.913 | 33 | 3 | 1:41.956 | 31.791 | 33.078 | 37.087 | 264.7 | 1:07:41.919 | | | | | | | |
| 103 | 1 | 1:41.643 | 31.630 | 32.342 | 37.671 | 268.0 | 3:30:27.556 | 34 | 3 | 1:45.690 | 32.458 | 33.980 | 39.252 | 267.3 | 1:09:27.609 | | | | | | | |
| 104 | 1 | 1:42.651 | 33.755 | 32.147 | 36.749 | 265.4 | 3:32:10.207 | 35 | 3 | 1:42.608 | 32.947 | 32.674 | 36.987 | 266.7 | 1:11:10.217 | | | | | | | |
| 105 | 1 | 1:41.123 | 31.723 | 32.699 | 36.701 | 268.7 | 3:33:51.330 | 36 | 3 | 1:42.071 | 32.027 | 32.740 | 37.304 | 265.4 | 1:12:52.288 | | | | | | | |
| 106 | 1 | 1:40.315 | 31.322 | 32.206 | 36.787 | 268.7 | 3:35:31.645 | 37 | 3 | 1:48.003 | 32.131 | 32.532 | 43.340 | 266.0 | 1:14:40.291 | | | | | | | |
| 107 | 1 | 1:40.849 | 31.552 | 32.264 | 37.033 | 268.7 | 3:37:12.494 | 38 | 1 | 3:00.209 | 1:51.200 | 32.182 | 36.827 | | 1:17:40.500 | | | | | | | |
| 108 | 1 | 1:40.003 | 31.341 | 31.900 | 36.762 | 270.0 | 3:38:52.497 | 39 | 1 | 1:40.319 | 31.609 | 32.005 | 36.705 | 265.4 | 1:19:20.819 | | | | | | | |
| 109 | 1 | 1:40.537 | 31.369 | 31.765 | 37.403 | 270.7 | 3:40:33.034 | 40 | 1 | 1:40.461 | 31.533 | 31.918 | 37.010 | 264.7 | 1:21:01.280 | | | | | | | |
| 110 | 1 | 1:40.102 | 31.258 | 31.812 | 37.032 | 267.3 | 3:42:13.136 | 41 | 1 | 1:41.033 | 31.592 | 32.420 | 37.021 | 265.4 | 1:22:42.313 | | | | | | | |
| 111 | 1 | 1:41.069 | 31.456 | 32.031 | 37.582 | 269.3 | 3:43:54.205 | 42 | 1 | 3:01.046 | 45.329 | 1:00.410 | 1:15.307 | 267.3 | 1:25:43.359 | | | | | | | |
| 112 | 1 | 1:40.043 | 31.407 | 31.867 | 36.769 | 266.7 | 3:45:34.248 | 43 | 2 | 4:46.166 | 2:43.295 | 1:01.714 | 1:01.157 | | 1:30:29.525 | | | | | | | |
| 113 | 1 | 1:41.579 | 31.883 | 32.228 | 37.468 | 273.4 | 3:47:15.827 | 44 | 2 | 1:45.592 | 33.415 | 34.365 | 37.812 | 254.7 | 1:32:15.117 | | | | | | | |
| 114 | 1 | 1:40.334 | 31.888 | 31.801 | 36.645 | 270.7 | 3:48:56.161 | 45 | 2 | 1:43.861 | 32.438 | 32.994 | 38.429 | 262.8 | 1:33:58.978 | | | | | | | |
| 115 | 1 | 2:57.950 | 43.961 | 1:00.592 | 1:13.397 | 267.3 | 3:51:54.111 | 46 | 2 | 1:44.179 | 32.416 | 33.805 | 37.958 | 264.1 | 1:35:43.157 | | | | | | | |
| 116 | 1 | 3:26.733 | 1:12.602 | 1:00.654 | 1:13.477 | | 3:55:20.844 | 47 | 2 | 1:42.958 | 32.396 | 32.597 | 37.965 | 262.8 | 1:37:26.115 | | | | | | | |
| 117 | 1 | 2:35.508 | 1:12.672 | 45.522 | 37.314 | | 3:57:56.352 | 48 | 2 | 1:42.000 | 32.069 | 32.501 | 37.430 | 264.1 | 1:39:08.115 | | | | | | | |
| 118 | 1 | 1:40.925 | 31.761 | 32.627 | 36.537 | 265.4 | 3:59:37.277 | 49 | 2 | 1:42.167 | 32.133 | 32.571 | 37.463 | 264.7 | 1:40:50.282 | | | | | | | |
| 119 | 1 | 1:39.521 | 31.142 | 31.705 | 36.674 | 268.0 | 4:01:16.798 | 50 | 2 | 1:42.258 | 32.055 | 32.779 | 37.424 | 265.4 | 1:42:32.540 | | | | | | | |
| 5 | 1 | 3:33.757 | 1:46.339 | 50.302 | 57.116 | | 3:33.757 | 51 | 2 | 1:42.152 | 31.930 | 32.624 | 37.598 | 264.7 | 1:44:14.692 | | | | | | | |
| | | | | | | | | 52 | 2 | 1:43.056 | 32.304 | 32.857 | 37.895 | 265.4 | 1:45:57.748 | | | | | | | |
| | | | | | | | | 53 | 2 | 1:43.663 | 33.109 | 33.061 | 37.493 | 266.0 | 1:47:41.411 | | | | | | | |
| | | | | | | | | 54 | 2 | 1:42.050 | 32.010 | 32.514 | 37.526 | 265.4 | 1:49:23.461 | | | | | | | |

5 RLR M Sport
1. Alex KAPADIA
2. Nick ADCOCK

Ligier JS P320 - Nissan
3. Michael JENSEN
LMP3



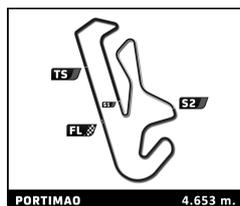


EUROPEAN LE MANS SERIES
4 Hours of Portimao
Race

Sector Analysis

| Lap under Red Flag | | | | | | | | | | | | | | Invalidated Lap | Personal Best | Session Best | B Crossing the pit lane |
|--------------------|---|-----------------|---------------|---------------|---------------|--------|-------------|---|---|-----------------|---------------|---------------|---------------|-----------------|---------------|--------------|-------------------------|
| Lap | D | Time | Sector 1 | Sector 2 | Sector 3 | T. Spd | Elapsed | Lap | D | Time | Sector 1 | Sector 2 | Sector 3 | T. Spd | Elapsed | | |
| 55 | 2 | 1:42.070 | 31.950 | 32.466 | 37.654 | 267.3 | 1:51:05.531 | 108 | 1 | 1:39.897 | 31.520 | 31.785 | 36.592 | 263.4 | 3:38:51.716 | | |
| 56 | 2 | 1:42.197 | 31.838 | 32.317 | 38.042 | 266.0 | 1:52:47.728 | 109 | 1 | 1:39.522 | 31.312 | 31.662 | 36.548 | 264.1 | 3:40:31.238 | | |
| 57 | 2 | 1:43.889 | 33.523 | 32.816 | 37.550 | 262.1 | 1:54:31.617 | 110 | 1 | 1:40.122 | 31.757 | 31.794 | 36.571 | 267.3 | 3:42:11.360 | | |
| 58 | 2 | 1:44.259 | 32.716 | 33.185 | 38.358 | 267.3 | 1:56:15.876 | 111 | 1 | 1:39.538 | 31.306 | 31.655 | 36.577 | 265.4 | 3:43:50.898 | | |
| 59 | 2 | 1:42.804 | 32.813 | 32.699 | 37.292 | 266.0 | 1:57:58.680 | 112 | 1 | 1:40.729 | 31.624 | 32.142 | 36.963 | 266.7 | 3:45:31.627 | | |
| 60 | 2 | 1:42.666 | 32.019 | 32.396 | 38.251 | 264.1 | 1:59:41.346 | 113 | 1 | 1:39.925 | 31.415 | 31.703 | 36.807 | 264.7 | 3:47:11.552 | | |
| 61 | 2 | 2:02.123 | 32.907 | 49.131 | 40.085 | 263.4 | 2:01:43.469 | 114 | 1 | 1:40.135 | 31.773 | 31.719 | 36.643 | 264.7 | 3:48:51.687 | | |
| 62 | 2 | 1:50.139 | 33.720 | 34.291 | 42.128 | 259.6 | 2:03:33.608 | 115 | 1 | 2:54.681 | 41.121 | 1:00.357 | 1:13.203 | 264.7 | 3:51:46.368 | | |
| 63 | 2 | 2:00.587 | 35.737 | 36.725 | 48.125 | 257.8 | 2:05:34.195 | 116 | 1 | 3:25.730 | 1:12.111 | 1:00.455 | 1:13.164 | | 3:55:12.098 | | |
| 64 | 2 | 3:09.064 B | 48.872 | 1:03.415 | 1:16.777 | 226.4 | 2:08:43.259 | 117 | 1 | 2:37.590 | 1:12.409 | 47.770 | 37.411 | | 3:57:49.688 | | |
| 65 | 2 | 5:02.439 | 2:45.862 | 1:01.971 | 1:14.606 | | 2:13:45.698 | 118 | 1 | 1:40.117 | 31.746 | 31.726 | 36.645 | 262.8 | 3:59:29.805 | | |
| 66 | 2 | 3:29.524 | 1:13.468 | 1:01.539 | 1:14.517 | | 2:17:15.222 | 119 | 1 | 1:40.760 | 31.357 | 31.877 | 37.526 | 265.4 | 4:01:10.565 | | |
| 67 | 2 | 3:32.264 B | 1:13.479 | 1:01.292 | 1:17.493 | | 2:20:47.486 | 6 360 Racing Ligier JS P320 - Nissan | | | | | | | | | |
| 68 | 1 | 3:24.363 | 2:05.196 | 39.936 | 39.231 | | 2:24:11.849 | 1. Terrence WOODWARD 3. Santiago Concepcion SERR LMP3 | | | | | | | | | |
| 69 | 1 | 1:44.064 | 33.396 | 33.147 | 37.521 | 262.1 | 2:25:55.913 | 2. Ross KAISER | | | | | | | | | |
| 70 | 1 | 1:43.441 | 32.161 | 33.632 | 37.648 | 264.1 | 2:27:39.354 | 1 | 1 | 3:28.794 | 1:27.496 | 48.509 | 1:12.789 | | 3:28.794 | | |
| 71 | 1 | 1:44.026 | 32.106 | 33.229 | 38.691 | 264.7 | 2:29:23.380 | 2 | 1 | 2:26.759 | 53.787 | 45.884 | 47.088 | 174.5 | 5:55.553 | | |
| 72 | 1 | 1:41.426 | 31.562 | 32.843 | 37.021 | 264.7 | 2:31:04.806 | 3 | 1 | 2:10.233 | 44.196 | 42.637 | 43.400 | 235.8 | 8:05.786 | | |
| 73 | 1 | 1:40.906 | 31.972 | 32.189 | 36.745 | 262.8 | 2:32:45.712 | 4 | 1 | 2:03.911 | 41.522 | 39.219 | 43.170 | 230.3 | 10:09.697 | | |
| 74 | 1 | 1:40.947 | 31.931 | 31.663 | 37.353 | 266.0 | 2:34:26.659 | 5 | 1 | 2:00.311 | 39.544 | 39.328 | 41.439 | 252.3 | 12:10.008 | | |
| 75 | 1 | 1:40.433 | 31.603 | 32.244 | 36.586 | 266.7 | 2:36:07.092 | 6 | 1 | 1:53.725 | 37.970 | 35.902 | 39.853 | 260.2 | 14:03.733 | | |
| 76 | 1 | 1:39.839 | 31.330 | 31.772 | 36.737 | 264.7 | 2:37:46.931 | 7 | 1 | 1:50.994 | 36.432 | 35.544 | 39.018 | 262.8 | 15:54.727 | | |
| 77 | 1 | 1:39.573 | 31.321 | 31.757 | 36.495 | 266.0 | 2:39:26.504 | 8 | 1 | 1:49.024 | 35.506 | 35.054 | 38.464 | 259.6 | 17:43.751 | | |
| 78 | 1 | 1:39.218 | 31.167 | 31.634 | 36.417 | 266.7 | 2:41:05.722 | 9 | 1 | 1:49.518 | 35.969 | 34.399 | 39.150 | 263.4 | 19:33.269 | | |
| 79 | 1 | 1:40.125 | 31.324 | 32.102 | 36.699 | 268.7 | 2:42:45.847 | 10 | 1 | 1:46.658 | 34.337 | 34.185 | 38.136 | 259.0 | 21:19.927 | | |
| 80 | 1 | 1:40.085 | 31.305 | 32.135 | 36.645 | 268.7 | 2:44:25.932 | 11 | 1 | 1:49.928 | 34.908 | 35.772 | 39.248 | 265.4 | 23:09.855 | | |
| 81 | 1 | 1:40.435 | 31.730 | 32.211 | 36.494 | 267.3 | 2:46:06.367 | 12 | 1 | 1:44.800 | 32.821 | 33.931 | 38.048 | 257.8 | 24:54.655 | | |
| 82 | 1 | 1:40.379 | 31.405 | 32.141 | 36.833 | 267.3 | 2:47:46.746 | 13 | 1 | 1:44.053 | 32.728 | 33.591 | 37.734 | 262.8 | 26:38.708 | | |
| 83 | 1 | 1:40.554 | 31.391 | 32.093 | 37.070 | 267.3 | 2:49:27.300 | 14 | 1 | 1:42.925 | 32.526 | 33.309 | 37.090 | 263.4 | 28:21.633 | | |
| 84 | 1 | 2:07.744 B | 31.661 | 31.991 | 1:04.092 | 266.0 | 2:51:35.044 | 15 | 1 | 1:51.604 | 32.321 | 33.852 | 45.431 | 266.7 | 30:13.237 | | |
| 85 | 1 | 3:58.314 | 1:41.875 | 1:01.832 | 1:14.607 | | 2:55:33.358 | 16 | 1 | 3:26.550 | 1:12.159 | 1:00.711 | 1:13.680 | | 33:39.787 | | |
| 86 | 1 | 3:02.349 | 1:13.583 | 1:02.180 | 46.586 | | 2:58:35.707 | 17 | 1 | 3:26.654 | 1:12.382 | 1:00.617 | 1:13.655 | | 37:06.441 | | |
| 87 | 1 | 2:14.144 | 39.174 | 39.728 | 55.242 | 250.6 | 3:00:49.851 | 18 | 1 | 3:27.174 | 1:12.489 | 1:01.077 | 1:13.608 | | 40:33.615 | | |
| 88 | 1 | 3:02.697 | 1:13.472 | 1:01.960 | 47.265 | | 3:03:52.548 | 19 | 1 | 2:24.316 | 1:12.603 | 34.178 | 37.535 | | 42:57.931 | | |
| 89 | 1 | 2:03.580 | 39.197 | 39.719 | 44.664 | 246.0 | 3:05:56.128 | 20 | 1 | 1:42.709 | 32.348 | 33.054 | 37.307 | 263.4 | 44:40.640 | | |
| 90 | 1 | 2:00.582 | 38.286 | 38.892 | 43.404 | 254.1 | 3:07:56.710 | 21 | 1 | 1:44.065 | 32.721 | 34.355 | 36.989 | 266.7 | 46:24.705 | | |
| 91 | 1 | 1:56.062 | 36.956 | 37.790 | 41.316 | 251.2 | 3:09:52.772 | 22 | 1 | 1:42.817 | 32.336 | 33.409 | 37.072 | 267.3 | 48:07.522 | | |
| 92 | 1 | 1:49.482 | 35.817 | 34.978 | 38.687 | 257.1 | 3:11:42.254 | 23 | 1 | 1:41.510 | 31.963 | 32.606 | 36.941 | 267.3 | 49:49.032 | | |
| 93 | 1 | 1:47.849 | 34.584 | 34.410 | 38.855 | 262.8 | 3:13:30.103 | 24 | 1 | 1:41.484 | 31.896 | 32.663 | 36.925 | 266.7 | 51:30.516 | | |
| 94 | 1 | 1:45.302 | 33.315 | 33.466 | 38.521 | 263.4 | 3:15:15.405 | 25 | 1 | 1:43.033 | 32.379 | 33.308 | 37.346 | 266.7 | 53:13.549 | | |
| 95 | 1 | 1:42.710 | 32.980 | 32.670 | 37.060 | 266.7 | 3:16:58.115 | 26 | 1 | 1:42.262 | 32.127 | 32.953 | 37.182 | 267.3 | 54:55.811 | | |
| 96 | 1 | 1:41.803 | 31.910 | 32.188 | 37.705 | 262.8 | 3:18:39.918 | 27 | 1 | 1:41.539 | 31.920 | 32.387 | 37.232 | 266.7 | 56:37.350 | | |
| 97 | 1 | 1:43.107 | 33.345 | 32.303 | 37.459 | 256.5 | 3:20:23.025 | 28 | 1 | 1:43.082 | 32.083 | 32.797 | 38.202 | 267.3 | 58:20.432 | | |
| 98 | 1 | 1:40.639 | 31.835 | 32.181 | 36.623 | 262.1 | 3:22:03.664 | 29 | 1 | 1:43.336 | 32.453 | 33.559 | 37.324 | 268.0 | 1:00:03.768 | | |
| 99 | 1 | 1:39.945 | 31.416 | 31.690 | 36.839 | 263.4 | 3:23:43.609 | 30 | 1 | 1:41.542 | 31.863 | 32.651 | 37.028 | 267.3 | 1:01:45.310 | | |
| 100 | 1 | 1:41.910 | 31.788 | 32.986 | 37.136 | 262.8 | 3:25:25.519 | 31 | 1 | 1:42.566 | 31.882 | 32.805 | 37.879 | 268.7 | 1:03:27.876 | | |
| 101 | 1 | 1:41.425 | 32.119 | 32.471 | 36.835 | 260.9 | 3:27:06.944 | 32 | 1 | 1:40.828 | 31.740 | 32.331 | 36.757 | 265.4 | 1:05:08.704 | | |
| 102 | 1 | 1:40.035 | 31.562 | 31.842 | 36.631 | 264.7 | 3:28:46.979 | 33 | 1 | 1:41.075 | 31.865 | 32.404 | 36.806 | 266.7 | 1:06:49.779 | | |
| 103 | 1 | 1:41.090 | 32.618 | 31.765 | 36.707 | 266.7 | 3:30:28.069 | 34 | 1 | 1:41.503 | 31.937 | 32.596 | 36.970 | 266.7 | 1:08:31.282 | | |
| 104 | 1 | 1:41.146 | 32.507 | 32.005 | 36.634 | 269.3 | 3:32:09.215 | 35 | 1 | 1:42.511 | 32.448 | 32.616 | 37.447 | 267.3 | 1:10:13.793 | | |
| 105 | 1 | 1:41.258 | 32.257 | 32.283 | 36.718 | 267.3 | 3:33:50.473 | 36 | 1 | 1:41.330 | 31.780 | 32.657 | 36.893 | 264.1 | 1:11:55.123 | | |
| 106 | 1 | 1:40.472 | 31.543 | 32.009 | 36.920 | 262.8 | 3:35:30.945 | 37 | 1 | 1:41.262 | 31.856 | 32.194 | 37.212 | 266.7 | 1:13:36.385 | | |
| 107 | 1 | 1:40.874 | 31.676 | 32.382 | 36.816 | 263.4 | 3:37:11.819 | 38 | 1 | 1:42.942 | 32.108 | 33.200 | 37.634 | 262.8 | 1:15:19.327 | | |





PORTIMÃO 4.653 m.

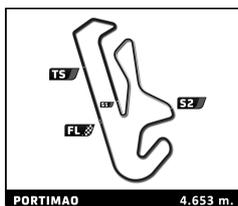
EUROPEAN LE MANS SERIES
4 Hours of Portimao
Race

Sector Analysis

Lap under Red Flag Invalidated Lap Personal Best Session Best B Crossing the pit lane

| Lap | D | Time | Sector 1 | Sector 2 | Sector 3 | T. Spd | Elapsed | Lap | D | Time | Sector 1 | Sector 2 | Sector 3 | T. Spd | Elapsed |
|---|---|-------------------|---------------|---------------|---------------|--------|-------------|--|---|-------------------|---------------|----------|----------|--------|-------------|
| 39 | 1 | 1:50.707 B | 32.131 | 33.087 | 45.489 | 266.7 | 1:17:10.034 | 33 | 1 | 1:35.876 | 30.608 | 30.768 | 34.500 | 285.0 | 1:02:42.499 |
| 7 Nielsen Racing 1. Anthony WELLS 2. James LITTLEJOHN Ligier JS P320 - Nissan LMP3 | | | | | | | | 34 1 1:34.324 29.418 30.321 34.585 283.5 1:04:16.823 | | | | | | | |
| 1 | 1 | 3:28.872 | 1:28.762 | 48.367 | 1:11.743 | | 3:28.872 | 35 | 1 | 1:34.156 | 29.318 | 30.331 | 34.507 | 285.0 | 1:05:50.979 |
| 2 | 1 | 2:24.310 | 51.192 | 43.467 | 49.651 | 183.1 | 5:53.182 | 36 | 1 | 1:34.324 | 29.793 | 30.331 | 34.200 | 286.5 | 1:07:25.303 |
| 3 | 1 | 2:09.708 | 43.178 | 42.006 | 44.524 | 251.7 | 8:02.890 | 37 | 1 | 1:33.547 | 29.265 | 30.119 | 34.163 | 287.2 | 1:08:58.850 |
| 4 | 1 | 2:02.999 | 39.750 | 39.960 | 43.289 | 251.2 | 10:05.889 | 38 | 1 | 1:33.957 | 29.305 | 30.182 | 34.470 | 285.0 | 1:10:32.807 |
| 5 | 1 | 1:58.175 | 39.028 | 37.542 | 41.605 | 255.9 | 12:04.064 | 39 | 1 | 1:35.430 | 29.566 | 31.608 | 34.256 | 285.7 | 1:12:08.237 |
| 6 | 1 | 1:53.762 | 36.940 | 36.555 | 40.267 | 254.1 | 13:57.826 | 40 | 1 | 1:34.204 | 29.430 | 30.185 | 34.589 | 287.2 | 1:13:42.441 |
| 7 | 1 | 1:51.980 | 37.551 | 35.484 | 38.945 | 260.9 | 15:49.806 | 41 | 1 | 1:35.810 | 29.940 | 30.504 | 35.366 | 288.0 | 1:15:18.251 |
| 8 | 1 | 1:47.433 | 34.908 | 34.109 | 38.416 | 262.1 | 17:37.239 | 42 | 1 | 1:35.917 | 30.127 | 30.588 | 35.202 | 286.5 | 1:16:54.168 |
| 9 | 1 | 1:45.777 | 33.649 | 34.001 | 38.127 | 265.4 | 19:23.016 | 43 | 1 | 1:41.583 B | 30.258 | 31.045 | 40.280 | 285.7 | 1:18:35.751 |
| 10 | 1 | 1:46.130 | 34.669 | 33.505 | 37.956 | 266.0 | 21:09.146 | 44 | 3 | 2:57.490 | 1:51.818 | 30.890 | 34.782 | | 1:21:33.241 |
| 11 | 1 | 1:44.825 | 33.807 | 33.476 | 37.542 | 264.7 | 22:53.971 | 45 | 3 | 1:42.193 | 29.715 | 30.519 | 41.959 | 282.7 | 1:23:15.434 |
| 12 | 1 | 1:42.910 | 32.441 | 32.857 | 37.612 | 265.4 | 24:36.881 | 46 | 3 | 3:25.646 | 1:12.110 | 1:00.172 | 1:13.364 | | 1:26:41.080 |
| 13 | 1 | 1:42.509 | 32.313 | 32.928 | 37.268 | 266.0 | 26:19.390 | 47 | 3 | 3:26.125 | 1:12.151 | 1:00.328 | 1:13.646 | | 1:30:07.205 |
| 14 | 1 | 1:42.111 | 32.245 | 32.627 | 37.239 | 267.3 | 28:01.501 | 48 | 3 | 1:48.216 | 41.923 | 31.491 | 34.802 | 182.1 | 1:31:55.421 |
| 9 Prema Racing 1. Juan Manuel CORREA 2. Louis DELETRAZ 3. Ferdinand HABSBURG Oreca 07 - Gibson LMP2 | | | | | | | | 49 3 1:36.196 29.924 31.651 34.621 282.7 1:33:31.617 | | | | | | | |
| 1 | 1 | 3:22.066 | 58.876 | 52.012 | 1:31.178 | | 3:22.066 | 50 | 3 | 1:36.314 | 29.785 | 31.266 | 35.263 | 283.5 | 1:35:07.931 |
| 2 | 1 | 2:11.210 | 48.426 | 40.435 | 42.349 | 184.9 | 5:33.276 | 51 | 3 | 1:34.914 | 29.804 | 30.440 | 34.670 | 283.5 | 1:36:42.845 |
| 3 | 1 | 1:55.252 | 37.770 | 38.110 | 39.372 | 266.0 | 7:28.528 | 52 | 3 | 1:34.864 | 29.885 | 30.377 | 34.602 | 285.0 | 1:38:17.709 |
| 4 | 1 | 1:50.555 | 36.942 | 36.131 | 37.482 | 271.4 | 9:19.083 | 53 | 3 | 1:35.657 | 30.030 | 30.729 | 34.898 | 285.7 | 1:39:53.366 |
| 5 | 1 | 1:45.298 | 35.265 | 33.785 | 36.248 | 274.8 | 11:04.381 | 54 | 3 | 1:34.629 | 29.662 | 30.330 | 34.637 | 284.2 | 1:41:27.995 |
| 6 | 1 | 1:42.807 | 34.146 | 33.174 | 35.487 | 276.9 | 12:47.188 | 55 | 3 | 1:34.326 | 29.642 | 30.333 | 34.351 | 283.5 | 1:43:02.321 |
| 7 | 1 | 1:40.535 | 32.626 | 32.968 | 34.941 | 279.8 | 14:27.723 | 56 | 3 | 1:34.684 | 29.708 | 30.516 | 34.460 | 285.0 | 1:44:37.005 |
| 8 | 1 | 1:40.246 | 31.676 | 33.135 | 35.435 | 281.2 | 16:07.969 | 57 | 3 | 1:35.127 | 30.115 | 30.446 | 34.566 | 284.2 | 1:46:12.132 |
| 9 | 1 | 1:37.674 | 32.208 | 31.204 | 34.262 | 278.4 | 17:45.643 | 58 | 3 | 1:34.987 | 30.043 | 30.515 | 34.429 | 285.0 | 1:47:47.119 |
| 10 | 1 | 1:39.122 | 32.317 | 31.908 | 34.897 | 282.0 | 19:24.765 | 59 | 3 | 1:35.017 | 29.578 | 30.365 | 35.074 | 283.5 | 1:49:22.136 |
| 11 | 1 | 1:36.967 | 31.272 | 30.733 | 34.962 | 283.5 | 21:01.732 | 60 | 3 | 1:35.477 | 29.849 | 31.022 | 34.606 | 283.5 | 1:50:57.613 |
| 12 | 1 | 1:35.599 | 30.830 | 30.421 | 34.348 | 282.0 | 22:37.331 | 61 | 3 | 1:34.517 | 29.549 | 30.427 | 34.541 | 283.5 | 1:52:32.130 |
| 13 | 1 | 1:35.721 | 29.807 | 30.962 | 34.952 | 282.0 | 24:13.052 | 62 | 3 | 1:34.892 | 29.694 | 30.425 | 34.773 | 285.0 | 1:54:07.022 |
| 14 | 1 | 1:35.919 | 31.038 | 30.554 | 34.327 | 282.0 | 25:48.971 | 63 | 3 | 1:34.823 | 29.966 | 30.364 | 34.493 | 285.0 | 1:55:41.845 |
| 15 | 1 | 1:36.915 | 30.453 | 32.077 | 34.385 | 282.7 | 27:25.886 | 64 | 3 | 1:34.913 | 30.040 | 30.388 | 34.485 | 285.0 | 1:57:16.758 |
| 16 | 1 | 1:35.009 | 29.875 | 30.656 | 34.478 | 288.0 | 29:00.895 | 65 | 3 | 1:35.969 | 30.007 | 31.112 | 34.850 | 285.7 | 1:58:52.727 |
| 17 | 1 | 2:14.922 | 29.527 | 31.285 | 1:14.110 | 283.5 | 31:15.817 | 66 | 3 | 1:40.545 | 29.782 | 31.566 | 39.197 | 284.2 | 2:00:33.272 |
| 18 | 1 | 3:28.837 B | 1:12.381 | 1:00.752 | 1:15.704 | | 34:44.654 | 67 | 3 | 1:39.783 | 31.398 | 31.779 | 36.606 | 278.4 | 2:02:13.055 |
| 19 | 1 | 4:04.606 | 1:49.534 | 1:00.877 | 1:14.195 | | 38:49.260 | 68 | 3 | 1:39.693 | 30.306 | 31.656 | 37.731 | 281.2 | 2:03:52.748 |
| 20 | 1 | 3:11.223 | 1:12.778 | 1:01.386 | 57.059 | | 42:00.483 | 69 | 3 | 1:56.287 B | 31.453 | 32.743 | 52.091 | 281.2 | 2:05:49.035 |
| 21 | 1 | 1:38.622 | 31.382 | 31.380 | 35.860 | 274.1 | 43:39.105 | 70 | 3 | 4:15.779 | 1:59.443 | 1:01.703 | 1:14.633 | | 2:10:04.814 |
| 22 | 1 | 1:35.368 | 30.228 | 30.476 | 34.664 | 280.5 | 45:14.473 | 71 | 3 | 3:30.335 | 1:13.178 | 1:02.285 | 1:14.872 | | 2:13:35.149 |
| 23 | 1 | 1:35.912 | 30.213 | 30.821 | 34.878 | 286.5 | 46:50.385 | 72 | 3 | 3:28.985 | 1:13.255 | 1:01.396 | 1:14.334 | | 2:17:04.134 |
| 24 | 1 | 1:35.330 | 29.676 | 30.699 | 34.955 | 281.2 | 48:25.715 | 73 | 3 | 3:27.825 | 1:12.838 | 1:01.110 | 1:13.877 | | 2:20:31.959 |
| 25 | 1 | 1:35.784 | 29.845 | 30.212 | 35.727 | 288.8 | 50:01.499 | 74 | 3 | 3:01.321 | 1:12.606 | 1:00.916 | 47.799 | | 2:23:33.280 |
| 26 | 1 | 1:34.907 | 29.972 | 30.448 | 34.487 | 279.8 | 51:36.406 | 75 | 3 | 1:42.287 | 33.415 | 32.445 | 36.427 | 272.0 | 2:25:15.567 |
| 27 | 1 | 1:35.659 | 29.601 | 30.537 | 35.521 | 287.2 | 53:12.065 | 76 | 3 | 1:38.337 | 31.810 | 31.153 | 35.374 | 279.1 | 2:26:53.904 |
| 28 | 1 | 1:35.373 | 29.793 | 31.041 | 34.539 | 287.2 | 54:47.438 | 77 | 3 | 1:36.627 | 30.210 | 30.796 | 35.621 | 279.1 | 2:28:30.531 |
| 29 | 1 | 1:35.064 | 29.434 | 31.236 | 34.394 | 285.7 | 56:22.502 | 78 | 3 | 1:37.698 | 30.666 | 32.561 | 34.471 | 283.5 | 2:30:08.229 |
| 30 | 1 | 1:35.057 | 30.387 | 30.034 | 34.636 | 286.5 | 57:57.559 | 79 | 3 | 1:34.484 | 29.512 | 30.476 | 34.496 | 283.5 | 2:31:42.713 |
| 31 | 1 | 1:34.632 | 29.496 | 30.260 | 34.876 | 284.2 | 59:32.191 | 80 | 3 | 1:35.792 | 29.785 | 31.458 | 34.549 | 284.2 | 2:33:18.505 |
| 32 | 1 | 1:34.432 | 29.933 | 30.350 | 34.149 | 285.7 | 1:01:06.623 | 81 | 3 | 1:36.214 | 30.589 | 30.477 | 35.148 | 284.2 | 2:34:54.719 |
| | | | | | | | | 82 | 3 | 1:36.016 | 30.099 | 30.835 | 35.082 | 284.2 | 2:36:30.735 |
| | | | | | | | | 83 | 3 | 1:35.873 | 29.885 | 31.150 | 34.838 | 284.2 | 2:38:06.608 |
| | | | | | | | | 84 | 3 | 1:36.101 | 30.225 | 31.436 | 34.440 | 285.0 | 2:39:42.709 |
| | | | | | | | | 85 | 3 | 1:35.023 | 29.593 | 30.979 | 34.451 | 285.0 | 2:41:17.732 |





EUROPEAN LE MANS SERIES
4 Hours of Portimao
Race

Sector Analysis

Lap under Red Flag Invalidated Lap Personal Best Session Best Crossing the pit lane

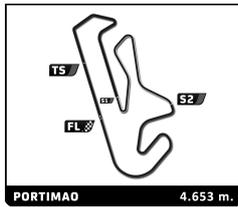
| Lap | D | Time | Sector 1 | Sector 2 | Sector 3 | T. Spd | Elapsed | Lap | D | Time | Sector 1 | Sector 2 | Sector 3 | T. Spd | Elapsed |
|-----|---|-----------|----------|----------|----------|--------|-------------|-----|---|-----------|----------|----------|----------|--------|-------------|
| 86 | 3 | 1:34.413 | 29.598 | 30.397 | 34.418 | 286.5 | 2:42:52.145 | 10 | 2 | 1:44.061 | 33.401 | 33.547 | 37.113 | 263.4 | 21:00.817 |
| 87 | 3 | 1:34.601 | 29.684 | 30.430 | 34.487 | 286.5 | 2:44:26.746 | 11 | 2 | 1:44.193 | 33.190 | 33.596 | 37.407 | 266.0 | 22:45.010 |
| 88 | 3 | 1:34.491 | 29.829 | 30.320 | 34.342 | 287.2 | 2:46:01.237 | 12 | 2 | 1:43.048 | 32.483 | 33.226 | 37.339 | 264.7 | 24:28.058 |
| 89 | 3 | 1:35.410 | 29.582 | 30.873 | 34.955 | 286.5 | 2:47:36.647 | 13 | 2 | 1:43.541 | 31.977 | 33.056 | 38.508 | 266.7 | 26:11.599 |
| 90 | 3 | 1:36.881 | 30.598 | 31.588 | 34.695 | 283.5 | 2:49:13.528 | 14 | 2 | 1:49.458B | 32.124 | 33.150 | 44.184 | 265.4 | 28:01.057 |
| 91 | 3 | 1:35.656 | 29.476 | 30.624 | 35.556 | 284.2 | 2:50:49.184 | 15 | 2 | 2:15.054 | 54.849 | 32.595 | 47.610 | | 30:16.111 |
| 92 | 3 | 3:26.288B | 1:11.479 | 1:00.205 | 1:14.604 | | 2:54:15.472 | 16 | 2 | 3:28.082 | 1:12.902 | 1:01.292 | 1:13.888 | | 33:44.193 |
| 93 | 2 | 4:06.697 | 2:10.658 | 1:02.185 | 53.854 | | 2:58:22.169 | 17 | 2 | 3:28.633 | 1:13.129 | 1:01.097 | 1:14.407 | | 37:12.826 |
| 94 | 2 | 2:12.028 | 41.501 | 43.008 | 47.519 | 241.6 | 3:00:34.197 | 18 | 2 | 3:30.054B | 1:13.138 | 1:01.029 | 1:15.887 | | 40:42.880 |
| 95 | 2 | 3:05.485 | 1:11.698 | 1:02.274 | 51.513 | | 3:03:39.682 | 19 | 1 | 2:56.829 | 1:43.024 | 35.067 | 38.738 | | 43:39.709 |
| 96 | 2 | 2:04.584 | 39.869 | 40.447 | 44.268 | 242.7 | 3:05:44.266 | 20 | 1 | 1:40.679 | 32.072 | 31.954 | 36.653 | 267.3 | 45:20.388 |
| 97 | 2 | 2:00.837 | 38.187 | 39.891 | 42.759 | 243.2 | 3:07:45.103 | 21 | 1 | 1:40.097 | 31.393 | 32.054 | 36.650 | 266.7 | 47:00.485 |
| 98 | 2 | 1:54.257 | 37.571 | 37.356 | 39.330 | 266.0 | 3:09:39.360 | 22 | 1 | 1:40.506 | 31.954 | 32.120 | 36.432 | 271.4 | 48:40.991 |
| 99 | 2 | 1:51.266 | 34.721 | 36.176 | 40.369 | 269.3 | 3:11:30.626 | 23 | 1 | 1:40.534 | 31.363 | 32.171 | 37.000 | 271.4 | 50:21.525 |
| 100 | 2 | 1:46.052 | 33.679 | 35.234 | 37.139 | 275.5 | 3:13:16.678 | 24 | 1 | 1:39.451 | 31.421 | 31.801 | 36.229 | 268.7 | 52:00.976 |
| 101 | 2 | 1:43.666 | 32.770 | 33.085 | 37.811 | 275.5 | 3:15:00.344 | 25 | 1 | 1:39.696 | 31.624 | 31.753 | 36.319 | 268.7 | 53:40.672 |
| 102 | 2 | 1:38.597 | 31.716 | 32.109 | 34.772 | 274.8 | 3:16:38.941 | 26 | 1 | 1:40.371 | 31.255 | 32.677 | 36.439 | 269.3 | 55:21.043 |
| 103 | 2 | 1:37.017 | 31.095 | 31.236 | 34.686 | 276.9 | 3:18:15.958 | 27 | 1 | 1:40.564 | 31.958 | 32.151 | 36.455 | 269.3 | 57:01.607 |
| 104 | 2 | 1:38.231 | 30.527 | 31.467 | 36.237 | 281.2 | 3:19:54.189 | 28 | 1 | 1:39.644 | 31.388 | 31.825 | 36.431 | 267.3 | 58:41.251 |
| 105 | 2 | 1:35.946 | 30.465 | 31.293 | 34.188 | 278.4 | 3:21:30.135 | 29 | 1 | 1:39.695 | 31.468 | 31.823 | 36.404 | 267.3 | 1:00:20.946 |
| 106 | 2 | 1:37.271 | 30.085 | 31.703 | 35.483 | 283.5 | 3:23:07.406 | 30 | 1 | 1:39.307 | 31.278 | 31.718 | 36.311 | 267.3 | 1:02:00.253 |
| 107 | 2 | 1:39.803 | 31.169 | 32.364 | 36.270 | 282.0 | 3:24:47.209 | 31 | 1 | 1:39.058 | 31.117 | 31.632 | 36.309 | 266.7 | 1:03:39.311 |
| 108 | 2 | 1:37.682 | 30.924 | 31.851 | 34.907 | 278.4 | 3:26:24.891 | 32 | 1 | 1:39.256 | 31.186 | 31.705 | 36.365 | 268.7 | 1:05:18.567 |
| 109 | 2 | 1:36.087 | 30.464 | 31.111 | 34.512 | 279.8 | 3:28:00.978 | 33 | 1 | 1:41.072 | 31.979 | 32.720 | 36.373 | 269.3 | 1:06:59.639 |
| 110 | 2 | 1:37.048 | 30.605 | 31.527 | 34.916 | 284.2 | 3:29:38.026 | 34 | 1 | 1:39.805 | 31.513 | 31.833 | 36.459 | 269.3 | 1:08:39.444 |
| 111 | 2 | 1:35.353 | 30.635 | 30.643 | 34.075 | 283.5 | 3:31:13.379 | 35 | 1 | 1:39.574 | 31.227 | 31.920 | 36.427 | 268.7 | 1:10:19.018 |
| 112 | 2 | 1:34.601 | 29.520 | 30.366 | 34.715 | 283.5 | 3:32:47.980 | 36 | 1 | 1:39.635 | 31.220 | 31.842 | 36.573 | 269.3 | 1:11:58.653 |
| 113 | 2 | 1:35.378 | 30.184 | 30.951 | 34.243 | 283.5 | 3:34:23.358 | 37 | 1 | 1:40.448 | 31.715 | 31.845 | 36.888 | 271.4 | 1:13:39.101 |
| 114 | 2 | 1:34.749 | 29.544 | 30.434 | 34.771 | 282.7 | 3:35:58.107 | 38 | 1 | 1:40.752 | 31.512 | 32.025 | 37.215 | 269.3 | 1:15:19.853 |
| 115 | 2 | 1:34.090 | 29.777 | 30.333 | 33.980 | 282.0 | 3:37:32.197 | 39 | 1 | 1:43.500 | 32.126 | 32.533 | 38.841 | 272.7 | 1:17:03.353 |
| 116 | 2 | 1:34.697 | 29.334 | 30.489 | 34.874 | 282.7 | 3:39:06.894 | 40 | 1 | 1:40.579 | 31.407 | 31.941 | 37.231 | 265.4 | 1:18:43.932 |
| 117 | 2 | 1:34.414 | 29.483 | 30.883 | 34.048 | 283.5 | 3:40:41.308 | 41 | 1 | 1:40.776 | 31.278 | 32.654 | 36.844 | 270.0 | 1:20:24.708 |
| 118 | 2 | 1:34.504 | 29.321 | 30.709 | 34.474 | 283.5 | 3:42:15.812 | 42 | 1 | 1:40.379 | 31.449 | 32.012 | 36.918 | 268.0 | 1:22:05.087 |
| 119 | 2 | 1:41.993B | 29.835 | 31.276 | 40.882 | 279.1 | 3:43:57.805 | 43 | 1 | 2:29.275 | 33.064 | 42.306 | 1:13.905 | 264.7 | 1:24:34.362 |
| 120 | 2 | 2:23.921 | 1:18.233 | 30.809 | 34.879 | | 3:46:21.726 | 44 | 1 | 3:28.537B | 1:12.474 | 1:00.865 | 1:15.198 | | 1:28:02.899 |
| 121 | 2 | 1:36.275 | 30.280 | 31.278 | 34.717 | 282.7 | 3:47:58.001 | 45 | 2 | 1:45.349 | ... | 33.601 | 37.545 | | 1:39:48.248 |
| 122 | 2 | 2:00.686 | 30.216 | 30.672 | 59.798 | 285.0 | 3:49:58.687 | 46 | 2 | 1:42.290 | 32.080 | 33.080 | 37.130 | 264.1 | 1:41:30.538 |
| 123 | 2 | 3:26.714 | 1:12.281 | 1:00.542 | 1:13.891 | | 3:53:25.401 | 47 | 2 | 1:41.675 | 31.824 | 32.847 | 37.004 | 266.7 | 1:43:12.213 |
| 124 | 2 | 3:27.341 | 1:12.600 | 1:00.753 | 1:13.988 | | 3:56:52.742 | 48 | 2 | 1:41.866 | 32.044 | 32.814 | 37.008 | 266.7 | 1:44:54.079 |
| 125 | 2 | 1:48.546 | 41.916 | 31.782 | 34.848 | 186.5 | 3:58:41.288 | 49 | 2 | 1:45.335 | 32.563 | 33.743 | 39.029 | 265.4 | 1:46:39.414 |
| 126 | 2 | 1:36.400 | 30.273 | 30.925 | 35.202 | 279.8 | 4:00:17.688 | 50 | 2 | 1:44.280 | 33.130 | 33.167 | 37.983 | 264.7 | 1:48:23.694 |

10 Eurointernational
Ligier JS P320 - Nissan LMP3
1.Xavier LLOVERAS
2.Miguel CRISTÓVÃO

| | | | | | | | |
|---|---|----------|----------|--------|----------|-------|-----------|
| 1 | 2 | 3:27.275 | 1:24.476 | 46.922 | 1:15.877 | | 3:27.275 |
| 2 | 2 | 2:20.477 | 51.637 | 43.477 | 45.363 | 200.4 | 5:47.752 |
| 3 | 2 | 2:03.983 | 40.913 | 39.881 | 43.189 | 253.5 | 7:51.735 |
| 4 | 2 | 2:01.680 | 39.291 | 39.151 | 43.238 | 254.1 | 9:53.415 |
| 5 | 2 | 2:01.031 | 40.984 | 38.178 | 41.869 | 247.1 | 11:54.446 |
| 6 | 2 | 1:55.622 | 37.457 | 37.866 | 40.299 | 260.2 | 13:50.068 |
| 7 | 2 | 1:52.411 | 36.282 | 37.010 | 39.119 | 255.3 | 15:42.479 |
| 8 | 2 | 1:48.902 | 34.803 | 35.027 | 39.072 | 262.8 | 17:31.381 |
| 9 | 2 | 1:45.375 | 34.035 | 33.707 | 37.633 | 262.1 | 19:16.756 |

| | | | | | | | |
|----|---|----------|----------|----------|----------|-------|-------------|
| 51 | 2 | 1:42.266 | 32.332 | 32.908 | 37.026 | 264.7 | 1:50:05.960 |
| 52 | 2 | 1:41.201 | 31.787 | 32.453 | 36.961 | 265.4 | 1:51:47.161 |
| 53 | 2 | 1:41.248 | 31.671 | 32.578 | 36.999 | 266.7 | 1:53:28.409 |
| 54 | 2 | 1:41.870 | 32.107 | 32.888 | 36.875 | 265.4 | 1:55:10.279 |
| 55 | 2 | 1:42.401 | 32.515 | 32.908 | 36.978 | 266.7 | 1:56:52.680 |
| 56 | 2 | 1:43.630 | 32.263 | 32.938 | 38.429 | 265.4 | 1:58:36.310 |
| 57 | 2 | 1:50.848 | 33.932 | 34.741 | 42.175 | 263.4 | 2:00:27.158 |
| 58 | 2 | 1:50.810 | 36.224 | 35.470 | 39.116 | 259.0 | 2:02:17.968 |
| 59 | 2 | 1:51.715 | 34.244 | 35.820 | 41.651 | 262.8 | 2:04:09.683 |
| 60 | 2 | 2:02.412 | 34.567 | 37.870 | 49.975 | 259.6 | 2:06:12.095 |
| 61 | 2 | 3:31.213 | 1:13.578 | 1:02.690 | 1:14.945 | | 2:09:43.308 |
| 62 | 2 | 3:32.323 | 1:13.860 | 1:03.076 | 1:15.387 | | 2:13:15.631 |



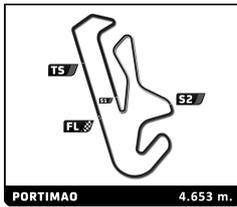


EUROPEAN LE MANS SERIES
4 Hours of Portimao
Race

Sector Analysis

| Lap under Red Flag | | | | | | | | | | | Invalidated Lap | Personal Best | Session Best | B Crossing the pit lane | | |
|--------------------|---|------------|----------|----------|----------|--------|-------------|-------------------------------------|---|------------|-----------------|---------------|--------------|-------------------------|-------------|-------------------------|
| Lap | D | Time | Sector 1 | Sector 2 | Sector 3 | T. Spd | Elapsed | Lap | D | Time | Sector 1 | Sector 2 | Sector 3 | T. Spd | Elapsed | |
| 63 | 2 | 3:30.191 | 1:13.638 | 1:01.833 | 1:14.720 | | 2:16:45.822 | 13 Inter Europol Competition | | | | | | | | Ligier JS P320 - Nissan |
| 64 | 2 | 3:29.184 | 1:13.397 | 1:01.691 | 1:14.096 | | 2:20:15.006 | 1.Nicolas PINO | | | | | | | | LMP3 |
| 65 | 2 | 3:07.921 | 1:13.346 | 1:01.709 | 52.866 | | 2:23:22.927 | 2.Charles CREWS | | | | | | | | |
| 66 | 2 | 1:51.967 | 36.788 | 36.395 | 38.784 | 254.1 | 2:25:14.894 | 1 | 2 | 3:26.309 | 1:16.804 | 48.562 | 1:20.943 | | 3:26.309 | |
| 67 | 2 | 1:48.312 | 35.464 | 34.869 | 37.979 | 261.5 | 2:27:03.206 | 2 | 2 | 2:18.590 | 50.210 | 43.400 | 44.980 | 200.0 | 5:44.899 | |
| 68 | 2 | 1:45.555 | 33.388 | 33.842 | 38.325 | 264.1 | 2:28:48.761 | 3 | 2 | 2:03.383 | 41.004 | 40.217 | 42.162 | 257.8 | 7:48.282 | |
| 69 | 2 | 1:59.501 | 32.985 | 33.100 | 53.416 | 267.3 | 2:30:48.262 | 4 | 2 | 1:58.823 | 38.865 | 39.102 | 40.856 | 259.0 | 9:47.105 | |
| 70 | 2 | 1:47.191 | 34.050 | 34.221 | 38.920 | 254.7 | 2:32:35.453 | 5 | 2 | 1:55.574 | 37.076 | 37.609 | 40.889 | 258.4 | 11:42.679 | |
| 71 | 2 | 1:47.895 | 33.203 | 34.967 | 39.725 | 267.3 | 2:34:23.348 | 6 | 2 | 1:51.467 | 36.696 | 35.889 | 38.882 | 257.8 | 13:34.146 | |
| 72 | 2 | 1:47.848 | 34.771 | 35.051 | 38.026 | 260.9 | 2:36:11.196 | 7 | 2 | 1:47.302 | 34.974 | 34.457 | 37.871 | 262.1 | 15:21.448 | |
| 73 | 2 | 1:44.307 | 32.964 | 33.777 | 37.566 | 264.7 | 2:37:55.503 | 8 | 2 | 1:44.775 | 33.454 | 33.769 | 37.552 | 264.1 | 17:06.223 | |
| 74 | 2 | 1:42.770 | 32.305 | 32.751 | 37.714 | 265.4 | 2:39:38.273 | 9 | 2 | 1:45.368 | 32.790 | 35.306 | 37.272 | 264.1 | 18:51.591 | |
| 75 | 2 | 1:43.033 | 32.402 | 32.925 | 37.706 | 267.3 | 2:41:21.306 | 10 | 2 | 1:43.607 | 32.967 | 33.430 | 37.210 | 264.1 | 20:35.198 | |
| 76 | 2 | 1:42.997 | 32.982 | 33.000 | 37.015 | 270.7 | 2:43:04.303 | 11 | 2 | 1:45.246 | 32.857 | 33.599 | 38.790 | 264.7 | 22:20.444 | |
| 77 | 2 | 1:42.974 | 31.872 | 34.113 | 36.989 | 270.0 | 2:44:47.277 | 12 | 2 | 1:44.916 | 33.674 | 34.224 | 37.018 | 266.0 | 24:05.360 | |
| 78 | 2 | 1:40.976 | 31.817 | 32.548 | 36.611 | 269.3 | 2:46:28.253 | 13 | 2 | 1:42.439 | 32.213 | 32.882 | 37.344 | 264.1 | 25:47.799 | |
| 79 | 2 | 1:41.147 | 31.705 | 32.316 | 37.126 | 269.3 | 2:48:09.400 | 14 | 2 | 1:44.639 | 32.725 | 33.782 | 38.132 | 264.7 | 27:32.438 | |
| 80 | 2 | 1:41.190 | 31.711 | 32.533 | 36.946 | 269.3 | 2:49:50.590 | 15 | 2 | 1:42.372 | 32.000 | 32.628 | 37.744 | 262.8 | 29:14.810 | |
| 81 | 2 | 2:30.996 B | 31.999 | 43.134 | 1:15.863 | 268.0 | 2:52:21.586 | 16 | 2 | 2:37.635 | 32.854 | 50.712 | 1:14.069 | 265.4 | 31:52.445 | |
| 82 | 1 | 5:04.999 | 2:45.755 | 1:03.318 | 1:15.926 | | 2:57:26.585 | 17 | 2 | 3:27.844 | 1:12.703 | 1:01.175 | 1:13.966 | | 35:20.289 | |
| 83 | 1 | 2:27.527 | 56.657 | 42.288 | 48.582 | | 2:59:54.112 | 18 | 2 | 3:28.357 | 1:12.696 | 1:01.417 | 1:14.244 | | 38:48.646 | |
| 84 | 1 | 3:01.590 | 41.861 | 1:03.017 | 1:16.712 | 249.4 | 3:02:55.702 | 19 | 2 | 3:11.919 | 1:12.855 | 1:01.446 | 57.618 | | 42:00.565 | |
| 85 | 1 | 2:15.325 | 47.907 | 40.750 | 46.668 | 190.1 | 3:05:11.027 | 20 | 2 | 1:43.290 | 33.008 | 32.963 | 37.319 | 255.9 | 43:43.855 | |
| 86 | 1 | 2:04.474 | 39.938 | 40.059 | 44.477 | 252.3 | 3:07:15.501 | 21 | 2 | 1:42.394 | 32.530 | 33.015 | 36.849 | 266.7 | 45:26.249 | |
| 87 | 1 | 1:57.963 | 38.530 | 37.575 | 41.858 | 246.0 | 3:09:13.464 | 22 | 2 | 1:41.376 | 31.674 | 32.242 | 37.460 | 268.7 | 47:07.625 | |
| 88 | 1 | 1:57.312 | 38.096 | 36.941 | 42.275 | 248.8 | 3:11:10.776 | 23 | 2 | 1:39.835 | 31.654 | 32.069 | 36.112 | 270.0 | 48:47.460 | |
| 89 | 1 | 1:48.088 | 35.351 | 33.973 | 38.764 | 260.9 | 3:12:58.864 | 24 | 2 | 1:39.223 | 31.372 | 31.846 | 36.005 | 269.3 | 50:26.683 | |
| 90 | 1 | 1:45.427 | 33.975 | 33.286 | 38.166 | 263.4 | 3:14:44.291 | 25 | 2 | 1:40.343 | 31.516 | 32.298 | 36.529 | 270.7 | 52:07.026 | |
| 91 | 1 | 1:43.395 | 33.335 | 33.565 | 36.495 | 261.5 | 3:16:27.686 | 26 | 2 | 1:39.477 | 31.347 | 31.988 | 36.142 | 270.0 | 53:46.503 | |
| 92 | 1 | 1:43.107 | 32.044 | 32.982 | 38.081 | 266.7 | 3:18:10.793 | 27 | 2 | 1:39.946 | 31.757 | 32.068 | 36.121 | 269.3 | 55:26.449 | |
| 93 | 1 | 1:44.167 | 33.176 | 33.290 | 37.701 | 261.5 | 3:19:54.960 | 28 | 2 | 1:40.434 | 31.391 | 32.198 | 36.845 | 269.3 | 57:06.883 | |
| 94 | 1 | 1:43.063 | 31.700 | 31.609 | 39.754 | 263.4 | 3:21:38.023 | 29 | 2 | 1:40.553 | 31.361 | 32.160 | 37.032 | 269.3 | 58:47.436 | |
| 95 | 1 | 1:39.450 | 31.368 | 31.732 | 36.350 | 260.9 | 3:23:17.473 | 30 | 2 | 1:39.203 | 31.294 | 31.895 | 36.014 | 268.0 | 1:00:26.639 | |
| 96 | 1 | 1:41.616 | 32.467 | 32.348 | 36.801 | 264.7 | 3:24:59.089 | 31 | 2 | 1:39.468 | 31.419 | 31.990 | 36.059 | 268.0 | 1:02:06.107 | |
| 97 | 1 | 1:42.431 | 31.885 | 33.737 | 36.809 | 266.7 | 3:26:41.520 | 32 | 2 | 1:39.075 | 31.280 | 31.820 | 35.975 | 268.0 | 1:03:45.182 | |
| 98 | 1 | 1:42.682 | 31.939 | 34.226 | 36.517 | 266.7 | 3:28:24.202 | 33 | 2 | 1:39.048 | 31.264 | 31.889 | 35.895 | 268.0 | 1:05:24.230 | |
| 99 | 1 | 1:39.586 | 31.373 | 31.489 | 36.724 | 266.7 | 3:30:03.788 | 34 | 2 | 1:39.450 | 31.376 | 31.874 | 36.200 | 268.0 | 1:07:03.680 | |
| 100 | 1 | 1:40.034 | 31.249 | 31.968 | 36.817 | 266.0 | 3:31:43.822 | 35 | 2 | 1:42.286 | 31.852 | 32.634 | 37.800 | 269.3 | 1:08:45.966 | |
| 101 | 1 | 1:43.297 | 32.639 | 32.332 | 38.326 | 265.4 | 3:33:27.119 | 36 | 2 | 1:43.098 | 32.220 | 32.540 | 38.338 | 264.7 | 1:10:29.064 | |
| 102 | 1 | 1:41.987 | 32.083 | 33.150 | 36.754 | 269.3 | 3:35:09.106 | 37 | 2 | 1:42.562 | 32.066 | 33.733 | 36.763 | 268.7 | 1:12:11.626 | |
| 103 | 1 | 1:38.475 | 30.968 | 31.384 | 36.123 | 265.4 | 3:36:47.581 | 38 | 2 | 1:46.354 B | 31.982 | 32.310 | 42.062 | 270.0 | 1:13:57.980 | |
| 104 | 1 | 1:39.106 | 30.850 | 31.248 | 37.008 | 266.0 | 3:38:26.687 | 39 | 2 | 2:42.265 | 1:31.840 | 32.983 | 37.442 | | 1:16:40.245 | |
| 105 | 1 | 1:45.685 B | 31.560 | 31.715 | 42.410 | 267.3 | 3:40:12.372 | 40 | 2 | 1:43.279 | 33.279 | 32.727 | 37.273 | 270.7 | 1:18:23.524 | |
| 106 | 1 | 2:23.102 | 1:14.985 | 31.570 | 36.547 | | 3:42:35.474 | 41 | 2 | 1:42.144 | 32.173 | 32.647 | 37.324 | 266.0 | 1:20:05.668 | |
| 107 | 1 | 1:39.076 | 30.959 | 31.583 | 36.534 | 266.0 | 3:44:14.550 | 42 | 2 | 1:41.519 | 31.872 | 32.607 | 37.040 | 268.0 | 1:21:47.187 | |
| 108 | 1 | 1:40.992 | 32.226 | 31.767 | 36.999 | 266.7 | 3:45:55.542 | 43 | 2 | 2:10.436 | 31.865 | 33.162 | 1:05.409 | 266.7 | 1:23:57.623 | |
| 109 | 1 | 1:39.178 | 31.194 | 31.659 | 36.325 | 268.0 | 3:47:34.720 | 44 | 2 | 3:27.508 | 1:12.450 | 1:01.019 | 1:14.039 | | 1:27:25.131 | |
| 110 | 1 | 1:40.458 | 31.014 | 31.632 | 37.812 | 267.3 | 3:49:15.178 | 45 | 2 | 3:08.753 | 1:13.647 | 1:02.345 | 52.761 | | 1:30:33.884 | |
| 111 | 1 | 3:20.587 | 1:05.467 | 1:00.917 | 1:14.203 | | 3:52:35.765 | 46 | 2 | 1:43.032 | 33.178 | 32.856 | 36.998 | 257.1 | 1:32:16.916 | |
| 112 | 1 | 3:27.883 | 1:12.630 | 1:00.867 | 1:14.386 | | 3:56:03.648 | 47 | 2 | 1:42.403 | 31.983 | 32.840 | 37.580 | 264.7 | 1:33:59.319 | |
| 113 | 1 | 2:16.395 | 1:06.263 | 33.753 | 36.379 | | 3:58:20.043 | 48 | 2 | 1:41.860 | 32.330 | 32.747 | 36.783 | 268.0 | 1:35:41.179 | |
| 114 | 1 | 1:38.989 | 31.174 | 31.527 | 36.288 | 264.1 | 3:59:59.032 | 49 | 2 | 1:40.832 | 31.868 | 32.281 | 36.683 | 267.3 | 1:37:22.011 | |
| 115 | 1 | 1:38.439 | 30.804 | 31.560 | 36.075 | 266.0 | 4:01:37.471 | 50 | 2 | 1:41.439 | 31.638 | 33.134 | 36.667 | 267.3 | 1:39:03.450 | |



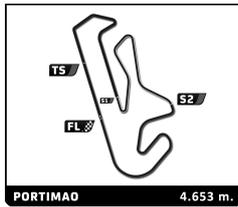


EUROPEAN LE MANS SERIES
4 Hours of Portimao
Race

Sector Analysis

| | | | | | | | | | | | Lap under Red Flag | Invalidated Lap | Personal Best | Session Best | B Crossing the pit lane | | | | | | | | | | | | | | | |
|-----|---|------------|----------|----------|----------|--------|-------------|--|---|------------|--------------------|-----------------|---------------|--------------|-------------------------|--|--|--|----|---|----------|----------|--------|----------|----------|-----------|--|--|--|--|
| Lap | D | Time | Sector 1 | Sector 2 | Sector 3 | T. Spd | Elapsed | Lap | D | Time | Sector 1 | Sector 2 | Sector 3 | T. Spd | Elapsed | | | | | | | | | | | | | | | |
| 51 | 2 | 1:41.303 | 32.265 | 32.436 | 36.602 | 268.0 | 1:40:44.753 | 104 | 3 | 1:40.714 | 31.903 | 32.157 | 36.654 | 266.7 | 3:31:43.358 | | | | | | | | | | | | | | | |
| 52 | 2 | 1:40.451 | 31.507 | 32.325 | 36.619 | 268.0 | 1:42:25.204 | 105 | 3 | 1:44.196 | 33.340 | 32.517 | 38.339 | 267.3 | 3:33:27.554 | | | | | | | | | | | | | | | |
| 53 | 2 | 1:42.107 | 31.682 | 32.785 | 37.640 | 268.7 | 1:44:07.311 | 106 | 3 | 1:43.573 | 32.326 | 33.476 | 37.771 | 268.0 | 3:35:11.127 | | | | | | | | | | | | | | | |
| 54 | 2 | 1:42.867 | 32.170 | 33.167 | 37.530 | 267.3 | 1:45:50.178 | 107 | 3 | 1:41.666 | 31.667 | 33.180 | 36.819 | 267.3 | 3:36:52.793 | | | | | | | | | | | | | | | |
| 55 | 2 | 1:41.658 | 31.688 | 32.567 | 37.403 | 266.7 | 1:47:31.836 | 108 | 3 | 1:40.503 | 31.746 | 32.268 | 36.489 | 267.3 | 3:38:33.296 | | | | | | | | | | | | | | | |
| 56 | 2 | 1:41.378 | 31.980 | 32.461 | 36.937 | 266.0 | 1:49:13.214 | 109 | 3 | 1:40.497 | 31.678 | 32.230 | 36.589 | 266.7 | 3:40:13.793 | | | | | | | | | | | | | | | |
| 57 | 2 | 1:40.972 | 31.932 | 32.352 | 36.688 | 268.0 | 1:50:54.186 | 110 | 3 | 1:41.226 | 31.640 | 32.938 | 36.648 | 266.7 | 3:41:55.019 | | | | | | | | | | | | | | | |
| 58 | 2 | 1:40.789 | 31.485 | 32.548 | 36.756 | 266.7 | 1:52:34.975 | 111 | 3 | 1:40.867 | 31.432 | 32.072 | 37.363 | 266.7 | 3:43:35.886 | | | | | | | | | | | | | | | |
| 59 | 2 | 1:41.216 | 31.369 | 32.313 | 37.534 | 268.0 | 1:54:16.191 | 112 | 3 | 1:44.225 | 33.783 | 33.314 | 37.128 | 254.7 | 3:45:20.111 | | | | | | | | | | | | | | | |
| 60 | 2 | 1:41.107 | 32.039 | 32.512 | 36.556 | 263.4 | 1:55:57.298 | 113 | 3 | 2:07.052 B | 31.721 | 36.596 | 58.735 | 267.3 | 3:47:27.163 | | | | | | | | | | | | | | | |
| 61 | 2 | 1:41.635 | 31.812 | 32.376 | 37.447 | 268.7 | 1:57:38.933 | <div style="border: 1px solid black; padding: 5px;"> <p>14 Inter Europol Competition Ligier JS P320 - Nissan 1. James DAYSON 3. Mateusz KAPRZYK LMP3 2. Noam ABRAMCZYK</p> </div> | | | | | | | | | | | 1 | 1 | 3:28.182 | 1:26.045 | 47.885 | 1:14.252 | 3:28.182 | | | | | |
| 62 | 2 | 1:52.571 | 32.094 | 41.893 | 38.584 | 269.3 | 1:59:31.504 | | | | | | | | | | | | 2 | 1 | 2:26.979 | 53.152 | 46.203 | 47.624 | 182.4 | 5:55.161 | | | | |
| 63 | 2 | 1:46.355 | 33.186 | 34.031 | 39.138 | 263.4 | 2:01:17.859 | | | | | | | | | | | | 3 | 1 | 2:10.191 | 43.337 | 42.879 | 43.975 | 240.5 | 8:05.352 | | | | |
| 64 | 2 | 1:45.560 | 33.017 | 33.472 | 39.071 | 261.5 | 2:03:03.419 | | | | | | | | | | | | 4 | 1 | 2:03.364 | 40.780 | 39.394 | 43.190 | 246.6 | 10:08.716 | | | | |
| 65 | 2 | 1:51.394 | 33.429 | 34.966 | 42.999 | 263.4 | 2:04:54.813 | | | | | | | | | | | | 5 | 1 | 2:01.115 | 39.398 | 39.237 | 42.480 | 242.7 | 12:09.831 | | | | |
| 66 | 2 | 2:37.489 B | 36.720 | 44.350 | 1:16.419 | 257.8 | 2:07:32.302 | | | | | | | | | | | | 6 | 1 | 1:53.606 | 37.004 | 36.303 | 40.299 | 260.2 | 14:03.437 | | | | |
| 67 | 1 | 5:03.445 | 2:46.803 | 1:02.066 | 1:14.576 | | 2:12:35.747 | | | | | | | | | | | | 7 | 1 | 1:50.265 | 35.773 | 35.365 | 39.127 | 261.5 | 15:53.702 | | | | |
| 68 | 1 | 3:28.882 | 1:13.003 | 1:01.637 | 1:14.242 | | 2:16:04.629 | | | | | | | | | | | | 8 | 1 | 1:48.686 | 35.123 | 35.101 | 38.462 | 262.8 | 17:42.388 | | | | |
| 69 | 1 | 3:29.582 B | 1:12.609 | 1:01.228 | 1:15.745 | | 2:19:34.211 | | | | | | | | | | | | 9 | 1 | 1:47.552 | 34.833 | 34.846 | 37.873 | 268.0 | 19:29.940 | | | | |
| 70 | 1 | 4:20.115 | 2:45.969 | 53.659 | 40.487 | | 2:23:54.326 | | | | | | | | | | | | 10 | 1 | 1:48.861 | 34.338 | 35.239 | 39.284 | 268.0 | 21:18.801 | | | | |
| 71 | 1 | 1:46.243 | 34.469 | 33.843 | 37.931 | 258.4 | 2:25:40.569 | | | | | | | | | | | | 11 | 1 | 1:44.547 | 33.646 | 33.623 | 37.278 | 266.0 | 23:03.348 | | | | |
| 72 | 1 | 1:44.496 | 32.958 | 32.885 | 38.653 | 264.1 | 2:27:25.065 | | | | | | | | | | | | 12 | 1 | 1:43.366 | 33.004 | 33.298 | 37.064 | 265.4 | 24:46.714 | | | | |
| 73 | 1 | 1:45.022 | 33.568 | 34.158 | 37.296 | 266.0 | 2:29:10.087 | | | | | | | | | | | | 13 | 1 | 1:44.130 | 32.762 | 34.062 | 37.306 | 266.7 | 26:30.844 | | | | |
| 74 | 1 | 1:41.264 | 32.115 | 32.474 | 36.675 | 268.0 | 2:30:51.351 | | | | | | | | | | | | 14 | 1 | 1:42.358 | 32.385 | 33.143 | 36.830 | 266.0 | 28:13.202 | | | | |
| 75 | 1 | 1:42.180 | 31.717 | 33.245 | 37.218 | 268.0 | 2:32:33.531 | 15 | 1 | 1:42.267 | 32.533 | 32.882 | 36.852 | 266.7 | 29:55.469 | | | | | | | | | | | | | | | |
| 76 | 1 | 1:41.539 | 31.873 | 32.956 | 36.710 | 267.3 | 2:34:15.070 | 16 | 1 | 3:11.851 | 54.632 | 1:01.821 | 1:15.398 | 266.7 | 33:07.320 | | | | | | | | | | | | | | | |
| 77 | 1 | 1:40.873 | 31.442 | 32.000 | 37.431 | 268.7 | 2:35:55.943 | 17 | 1 | 3:28.183 | 1:12.836 | 1:01.255 | 1:14.092 | | 36:35.503 | | | | | | | | | | | | | | | |
| 78 | 1 | 1:42.293 | 31.561 | 33.041 | 37.691 | 269.3 | 2:37:38.236 | 18 | 1 | 3:27.423 | 1:12.462 | 1:01.199 | 1:13.762 | | 40:02.926 | | | | | | | | | | | | | | | |
| 79 | 1 | 1:40.252 | 31.540 | 32.103 | 36.609 | 266.7 | 2:39:18.488 | 19 | 1 | 2:40.135 | 1:12.550 | 48.515 | 39.070 | | 42:43.061 | | | | | | | | | | | | | | | |
| 80 | 1 | 1:41.146 | 31.535 | 32.085 | 37.526 | 270.0 | 2:40:59.634 | 20 | 1 | 1:44.993 | 33.523 | 33.398 | 38.072 | 269.3 | 44:28.054 | | | | | | | | | | | | | | | |
| 81 | 1 | 1:39.475 | 31.316 | 31.890 | 36.269 | 270.0 | 2:42:39.109 | 21 | 1 | 1:42.556 | 32.914 | 32.913 | 36.729 | 270.0 | 46:10.610 | | | | | | | | | | | | | | | |
| 82 | 1 | 1:40.164 | 31.207 | 32.110 | 36.847 | 270.7 | 2:44:19.273 | 22 | 1 | 1:43.074 | 32.497 | 32.909 | 37.668 | 272.7 | 47:53.684 | | | | | | | | | | | | | | | |
| 83 | 1 | 1:39.257 | 31.217 | 31.778 | 36.262 | 270.0 | 2:45:58.530 | 23 | 1 | 1:42.016 | 32.305 | 33.088 | 36.623 | 269.3 | 49:35.700 | | | | | | | | | | | | | | | |
| 84 | 1 | 1:40.976 | 31.739 | 32.714 | 36.523 | 271.4 | 2:47:39.506 | 24 | 1 | 1:41.650 | 31.834 | 32.655 | 37.161 | 272.0 | 51:17.350 | | | | | | | | | | | | | | | |
| 85 | 1 | 1:58.654 B | 32.151 | 32.342 | 54.161 | 272.0 | 2:49:38.160 | 25 | 1 | 1:41.367 | 31.892 | 32.645 | 36.830 | 271.4 | 52:58.717 | | | | | | | | | | | | | | | |
| 86 | 1 | 4:28.925 | 2:13.583 | 1:01.104 | 1:14.238 | | 2:54:07.085 | 26 | 1 | 1:53.317 | 41.888 | 34.102 | 37.327 | 272.0 | 54:52.034 | | | | | | | | | | | | | | | |
| 87 | 1 | 3:30.552 | 1:13.274 | 1:02.450 | 1:14.828 | | 2:57:37.637 | 27 | 1 | 1:42.820 | 32.101 | 33.688 | 37.031 | 270.0 | 56:34.854 | | | | | | | | | | | | | | | |
| 88 | 1 | 2:19.736 | 51.348 | 40.803 | 47.585 | 155.2 | 2:59:57.373 | 28 | 1 | 1:43.151 | 32.433 | 32.902 | 37.816 | 270.0 | 58:18.005 | | | | | | | | | | | | | | | |
| 89 | 1 | 2:59.221 | 41.814 | 1:02.112 | 1:15.295 | 250.6 | 3:02:56.594 | 29 | 1 | 1:43.155 | 32.180 | 33.949 | 37.026 | 270.0 | 1:00:01.160 | | | | | | | | | | | | | | | |
| 90 | 1 | 2:14.969 | 48.398 | 40.267 | 46.304 | 192.5 | 3:05:11.563 | 30 | 1 | 1:42.329 | 32.172 | 32.777 | 37.380 | 270.7 | 1:01:43.489 | | | | | | | | | | | | | | | |
| 91 | 1 | 2:02.509 | 38.549 | 39.390 | 44.570 | 254.1 | 3:07:14.072 | 31 | 1 | 1:44.770 | 32.228 | 33.700 | 38.842 | 271.4 | 1:03:28.259 | | | | | | | | | | | | | | | |
| 92 | 1 | 1:59.170 | 37.636 | 37.992 | 43.542 | 252.9 | 3:09:13.242 | 32 | 1 | 1:42.562 | 32.785 | 32.821 | 36.956 | 266.7 | 1:05:10.821 | | | | | | | | | | | | | | | |
| 93 | 1 | 1:57.646 | 37.804 | 37.074 | 42.768 | 253.5 | 3:11:10.888 | 33 | 1 | 1:42.122 | 32.169 | 33.140 | 36.813 | 268.7 | 1:06:52.943 | | | | | | | | | | | | | | | |
| 94 | 1 | 1:56.623 | 37.916 | 36.629 | 42.078 | 259.0 | 3:13:07.511 | 34 | 1 | 1:41.315 | 31.927 | 32.809 | 36.579 | 270.0 | 1:08:34.258 | | | | | | | | | | | | | | | |
| 95 | 1 | 1:53.378 | 35.758 | 35.873 | 41.747 | 257.1 | 3:15:00.889 | 35 | 1 | 2:15.525 | 1:04.179 | 33.867 | 37.479 | 269.3 | 1:10:49.783 | | | | | | | | | | | | | | | |
| 96 | 1 | 1:58.738 B | 35.292 | 36.250 | 47.196 | 257.1 | 3:16:59.627 | 36 | 1 | 1:42.676 | 32.645 | 33.083 | 36.948 | 266.0 | 1:12:32.459 | | | | | | | | | | | | | | | |
| 97 | 3 | 2:42.068 | 1:27.339 | 35.292 | 39.437 | | 3:19:41.695 | 37 | 1 | 1:43.346 | 32.224 | 33.567 | 37.555 | 268.7 | 1:14:15.805 | | | | | | | | | | | | | | | |
| 98 | 3 | 1:44.476 | 33.425 | 33.318 | 37.733 | 259.6 | 3:21:26.171 | 38 | 1 | 1:42.525 | 31.917 | 32.960 | 37.648 | 269.3 | 1:15:58.330 | | | | | | | | | | | | | | | |
| 99 | 3 | 1:42.862 | 32.581 | 32.728 | 37.553 | 262.1 | 3:23:09.033 | 39 | 1 | 1:50.432 B | 33.837 | 33.074 | 43.521 | 267.3 | 1:17:48.762 | | | | | | | | | | | | | | | |
| 100 | 3 | 1:45.280 | 33.532 | 33.961 | 37.787 | 263.4 | 3:24:54.313 | 40 | 1 | 3:27.576 | 2:16.176 | 33.881 | 37.519 | | 1:21:16.338 | | | | | | | | | | | | | | | |
| 101 | 3 | 1:45.154 | 34.431 | 33.460 | 37.263 | 264.7 | 3:26:39.467 | | | | | | | | | | | | | | | | | | | | | | | |
| 102 | 3 | 1:41.572 | 32.368 | 32.626 | 36.578 | 265.4 | 3:28:21.039 | | | | | | | | | | | | | | | | | | | | | | | |
| 103 | 3 | 1:41.605 | 32.061 | 32.972 | 36.572 | 265.4 | 3:30:02.644 | | | | | | | | | | | | | | | | | | | | | | | |



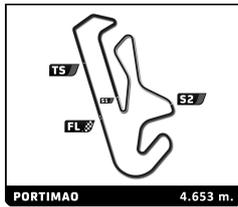


EUROPEAN LE MANS SERIES
4 Hours of Portimao
Race

Sector Analysis

| | | | | | | | | | | | Lap under Red Flag | | Invalidated Lap | | Personal Best | | Session Best | | B Crossing the pit lane | |
|-----|---|----------|----------|----------|----------|--------|-------------|---|---|----------|--------------------|----------|-----------------|--------|------------------------------|--|--------------|--|-------------------------|--|
| Lap | D | Time | Sector 1 | Sector 2 | Sector 3 | T. Spd | Elapsed | Lap | D | Time | Sector 1 | Sector 2 | Sector 3 | T. Spd | Elapsed | | | | | |
| 41 | 1 | 1:43.286 | 32.307 | 33.336 | 37.643 | 267.3 | 1:22:59.624 | 94 | 2 | 1:52.391 | 35.060 | 36.156 | 41.175 | 257.8 | 3:17:56.249 | | | | | |
| 42 | 1 | 3:16.488 | 1:01.671 | 1:01.064 | 1:13.753 | 123.3 | 1:26:16.112 | 95 | 2 | 1:51.064 | 34.971 | 35.316 | 40.777 | 257.8 | 3:19:47.313 | | | | | |
| 43 | 1 | 3:27.788 | 1:12.465 | 1:01.204 | 1:14.119 | | 1:29:43.900 | 96 | 2 | 1:56.480 | 34.579 | 34.986 | 46.915 | 258.4 | 3:21:43.793 | | | | | |
| 44 | 1 | 2:07.405 | 56.716 | 33.410 | 37.279 | | 1:31:51.305 | 97 | 2 | 2:42.911 | 1:28.726 | 34.425 | 39.760 | | 3:24:26.704 | | | | | |
| 45 | 1 | 1:43.198 | 32.279 | 33.674 | 37.245 | 266.7 | 1:33:34.503 | 98 | 2 | 1:45.218 | 33.343 | 33.471 | 38.404 | 265.4 | 3:26:11.922 | | | | | |
| 46 | 1 | 1:44.178 | 32.981 | 34.086 | 37.111 | 267.3 | 1:35:18.681 | 99 | 2 | 1:43.801 | 33.024 | 33.584 | 37.193 | 266.7 | 3:27:55.723 | | | | | |
| 47 | 1 | 1:42.510 | 32.048 | 33.333 | 37.129 | 266.7 | 1:37:01.191 | 100 | 2 | 1:41.190 | 32.436 | 32.119 | 36.635 | 265.4 | 3:29:36.913 | | | | | |
| 48 | 1 | 1:42.642 | 32.026 | 33.077 | 37.539 | 268.7 | 1:38:43.833 | 101 | 2 | 1:41.654 | 31.765 | 32.791 | 37.098 | 265.4 | 3:31:18.567 | | | | | |
| 49 | 1 | 1:43.259 | 32.328 | 33.166 | 37.765 | 270.0 | 1:40:27.092 | 102 | 2 | 1:40.008 | 31.650 | 31.961 | 36.397 | 265.4 | 3:32:58.575 | | | | | |
| 50 | 1 | 1:42.343 | 32.159 | 33.108 | 37.076 | 266.7 | 1:42:09.435 | 103 | 2 | 1:39.744 | 31.269 | 31.708 | 36.767 | 265.4 | 3:34:38.319 | | | | | |
| 51 | 1 | 1:43.319 | 31.999 | 34.140 | 37.180 | 268.7 | 1:43:52.754 | 104 | 2 | 1:40.524 | 31.704 | 31.913 | 36.907 | 264.1 | 3:36:18.843 | | | | | |
| 52 | 1 | 1:42.431 | 32.262 | 32.906 | 37.263 | 270.0 | 1:45:35.185 | 105 | 2 | 1:40.517 | 31.981 | 32.003 | 36.533 | 267.3 | 3:37:59.360 | | | | | |
| 53 | 1 | 1:42.476 | 32.160 | 33.148 | 37.168 | 268.7 | 1:47:17.661 | 106 | 2 | 1:39.681 | 31.372 | 31.791 | 36.518 | 266.0 | 3:39:39.041 | | | | | |
| 54 | 1 | 1:43.100 | 32.508 | 33.281 | 37.311 | 271.4 | 1:49:00.761 | 107 | 2 | 1:39.850 | 31.258 | 31.738 | 36.854 | 266.7 | 3:41:18.891 | | | | | |
| 55 | 1 | 1:42.964 | 32.129 | 32.892 | 37.943 | 267.3 | 1:50:43.725 | 108 | 2 | 1:39.604 | 31.327 | 31.738 | 36.539 | 264.7 | 3:42:58.495 | | | | | |
| 56 | 1 | 1:42.776 | 31.964 | 32.973 | 37.839 | 268.7 | 1:52:26.501 | 109 | 2 | 1:40.085 | 31.307 | 31.623 | 37.155 | 268.0 | 3:44:38.580 | | | | | |
| 57 | 1 | 1:42.407 | 32.186 | 32.867 | 37.354 | 265.4 | 1:54:08.908 | 110 | 2 | 1:41.835 | 32.114 | 32.384 | 37.337 | 267.3 | 3:46:20.415 | | | | | |
| 58 | 1 | 1:42.771 | 32.404 | 32.859 | 37.508 | 268.0 | 1:55:51.679 | 111 | 2 | 1:41.533 | 31.592 | 32.585 | 37.356 | 268.0 | 3:48:01.948 | | | | | |
| 59 | 1 | 1:41.837 | 32.032 | 32.605 | 37.200 | 267.3 | 1:57:33.516 | 112 | 2 | 2:10.517 | 31.476 | 33.318 | 1:05.723 | 266.7 | 3:50:12.465 | | | | | |
| 60 | 1 | 2:31.654 | 32.264 | 33.161 | 1:26.229 | 268.0 | 2:00:05.170 | 113 | 2 | 3:27.727 | 1:12.667 | 1:01.152 | 1:13.908 | | 3:53:40.192 | | | | | |
| 61 | 1 | 1:48.680 | 34.862 | 34.494 | 39.324 | 254.1 | 2:01:53.850 | 114 | 2 | 3:26.085 | 1:12.820 | 1:01.049 | 1:12.216 | | 3:57:06.277 | | | | | |
| 62 | 1 | 1:48.649 | 32.725 | 34.168 | 41.756 | 265.4 | 2:03:42.499 | 115 | 2 | 1:43.608 | 34.378 | 32.317 | 36.913 | 227.4 | 3:58:49.885 | | | | | |
| 63 | 1 | 2:14.370 | 35.171 | 37.867 | 1:01.332 | 260.9 | 2:05:56.869 | 116 | 2 | 1:40.751 | 31.618 | 31.910 | 37.223 | 266.7 | 4:00:30.636 | | | | | |
| 64 | 1 | 3:24.993 | 1:02.257 | 1:03.371 | 1:19.365 | 146.3 | 2:09:21.862 | <div style="border: 1px solid black; padding: 5px;"> 15 RLR M Sport 1. Horst FELBERMAYR JR 2. Austin MCCUSKER </div> | | | | | | | Ligier JS P320 - Nissan LMP3 | | | | | |
| 65 | 3 | 4:59.832 | 2:43.369 | 1:01.810 | 1:14.653 | | 2:14:21.694 | | | | | | | | | | | | | |
| 66 | 3 | 3:29.102 | 1:13.382 | 1:01.447 | 1:14.273 | | 2:17:50.796 | | | | | | | | | | | | | |
| 67 | 3 | 3:27.986 | 1:12.828 | 1:01.061 | 1:14.097 | | 2:21:18.782 | | | | | | | | | | | | | |
| 68 | 3 | 2:40.354 | 1:12.938 | 47.450 | 39.966 | | 2:23:59.136 | | | | | | | | | | | | | |
| 69 | 3 | 1:51.188 | 34.822 | 35.290 | 41.076 | 259.0 | 2:25:50.324 | | | | | | | | | | | | | |
| 70 | 3 | 1:50.379 | 34.824 | 35.093 | 40.462 | 254.7 | 2:27:40.703 | | | | | | | | | | | | | |
| 71 | 3 | 1:54.794 | 34.014 | 34.628 | 46.152 | 260.9 | 2:29:35.497 | | | | | | | | | | | | | |
| 72 | 3 | 2:37.019 | 1:27.999 | 32.466 | 36.554 | | 2:32:12.516 | | | | | | | | | | | | | |
| 73 | 3 | 1:40.778 | 31.951 | 32.415 | 36.412 | 268.0 | 2:33:53.294 | | | | | | | | | | | | | |
| 74 | 3 | 1:42.211 | 31.718 | 33.327 | 37.166 | 269.3 | 2:35:35.505 | | | | | | | | | | | | | |
| 75 | 3 | 1:40.923 | 31.490 | 32.032 | 37.401 | 270.0 | 2:37:16.428 | | | | | | | | | | | | | |
| 76 | 3 | 1:40.184 | 31.412 | 31.963 | 36.809 | 268.0 | 2:38:56.612 | | | | | | | | | | | | | |
| 77 | 3 | 1:41.289 | 31.545 | 32.487 | 37.257 | 269.3 | 2:40:37.901 | | | | | | | | | | | | | |
| 78 | 3 | 1:40.329 | 31.500 | 31.954 | 36.875 | 270.0 | 2:42:18.230 | | | | | | | | | | | | | |
| 79 | 3 | 1:40.929 | 31.412 | 32.532 | 36.985 | 268.0 | 2:43:59.159 | | | | | | | | | | | | | |
| 80 | 3 | 1:42.874 | 32.259 | 33.654 | 36.961 | 271.4 | 2:45:42.033 | | | | | | | | | | | | | |
| 81 | 3 | 1:41.586 | 31.444 | 33.457 | 36.685 | 269.3 | 2:47:23.619 | | | | | | | | | | | | | |
| 82 | 3 | 1:39.671 | 31.427 | 31.927 | 36.317 | 269.3 | 2:49:03.290 | | | | | | | | | | | | | |
| 83 | 3 | 1:42.003 | 32.084 | 32.911 | 37.008 | 270.7 | 2:50:45.293 | | | | | | | | | | | | | |
| 84 | 3 | 3:19.561 | 1:03.692 | 1:01.200 | 1:14.669 | | 2:54:04.854 | | | | | | | | | | | | | |
| 85 | 3 | 3:32.585 | 1:13.463 | 1:02.365 | 1:16.757 | | 2:57:37.439 | | | | | | | | | | | | | |
| 86 | 2 | 4:22.065 | 2:23.723 | 43.879 | 1:14.463 | | 3:01:59.504 | | | | | | | | | | | | | |
| 87 | 2 | 2:31.164 | 1:09.010 | 38.630 | 43.524 | | 3:04:30.668 | | | | | | | | | | | | | |
| 88 | 2 | 1:57.689 | 37.497 | 37.293 | 42.899 | 250.6 | 3:06:28.357 | | | | | | | | | | | | | |
| 89 | 2 | 1:58.663 | 38.519 | 37.821 | 42.323 | 254.7 | 3:08:27.020 | | | | | | | | | | | | | |
| 90 | 2 | 1:56.196 | 38.045 | 36.845 | 41.306 | 255.3 | 3:10:23.216 | | | | | | | | | | | | | |
| 91 | 2 | 1:54.073 | 36.160 | 36.654 | 41.259 | 257.1 | 3:12:17.289 | | | | | | | | | | | | | |
| 92 | 2 | 1:54.427 | 36.741 | 36.548 | 41.138 | 257.1 | 3:14:11.716 | | | | | | | | | | | | | |
| 93 | 2 | 1:52.142 | 35.298 | 36.085 | 40.759 | 259.6 | 3:16:03.858 | | | | | | | | | | | | | |
| 94 | 2 | 1:52.391 | 35.060 | 36.156 | 41.175 | 257.8 | 3:17:56.249 | | | | | | | | | | | | | |
| 95 | 2 | 1:51.064 | 34.971 | 35.316 | 40.777 | 257.8 | 3:19:47.313 | | | | | | | | | | | | | |
| 96 | 2 | 1:56.480 | 34.579 | 34.986 | 46.915 | 258.4 | 3:21:43.793 | | | | | | | | | | | | | |
| 97 | 2 | 2:42.911 | 1:28.726 | 34.425 | 39.760 | | 3:24:26.704 | | | | | | | | | | | | | |
| 98 | 2 | 1:45.218 | 33.343 | 33.471 | 38.404 | 265.4 | 3:26:11.922 | | | | | | | | | | | | | |
| 99 | 2 | 1:43.801 | 33.024 | 33.584 | 37.193 | 266.7 | 3:27:55.723 | | | | | | | | | | | | | |
| 100 | 2 | 1:41.190 | 32.436 | 32.119 | 36.635 | 265.4 | 3:29:36.913 | | | | | | | | | | | | | |
| 101 | 2 | 1:41.654 | 31.765 | 32.791 | 37.098 | 265.4 | 3:31:18.567 | | | | | | | | | | | | | |
| 102 | 2 | 1:40.008 | 31.650 | 31.961 | 36.397 | 265.4 | 3:32:58.575 | | | | | | | | | | | | | |
| 103 | 2 | 1:39.744 | 31.269 | 31.708 | 36.767 | 265.4 | 3:34:38.319 | | | | | | | | | | | | | |
| 104 | 2 | 1:40.524 | 31.704 | 31.913 | 36.907 | 264.1 | 3:36:18.843 | | | | | | | | | | | | | |
| 105 | 2 | 1:40.517 | 31.981 | 32.003 | 36.533 | 267.3 | 3:37:59.360 | | | | | | | | | | | | | |
| 106 | 2 | 1:39.681 | 31.372 | 31.791 | 36.518 | 266.0 | 3:39:39.041 | | | | | | | | | | | | | |
| 107 | 2 | 1:39.850 | 31.258 | 31.738 | 36.854 | 266.7 | 3:41:18.891 | | | | | | | | | | | | | |
| 108 | 2 | 1:39.604 | 31.327 | 31.738 | 36.539 | 264.7 | 3:42:58.495 | | | | | | | | | | | | | |
| 109 | 2 | 1:40.085 | 31.307 | 31.623 | 37.155 | 268.0 | 3:44:38.580 | | | | | | | | | | | | | |
| 110 | 2 | 1:41.835 | 32.114 | 32.384 | 37.337 | 267.3 | 3:46:20.415 | | | | | | | | | | | | | |
| 111 | 2 | 1:41.533 | 31.592 | 32.585 | 37.356 | 268.0 | 3:48:01.948 | | | | | | | | | | | | | |
| 112 | 2 | 2:10.517 | 31.476 | 33.318 | 1:05.723 | 266.7 | 3:50:12.465 | | | | | | | | | | | | | |
| 113 | 2 | 3:27.727 | 1:12.667 | 1:01.152 | 1:13.908 | | 3:53:40.192 | | | | | | | | | | | | | |
| 114 | 2 | 3:26.085 | 1:12.820 | 1:01.049 | 1:12.216 | | 3:57:06.277 | | | | | | | | | | | | | |
| 115 | 2 | 1:43.608 | 34.378 | 32.317 | 36.913 | 227.4 | 3:58:49.885 | | | | | | | | | | | | | |
| 116 | 2 | 1:40.751 | 31.618 | 31.910 | 37.223 | 266.7 | 4:00:30.636 | | | | | | | | | | | | | |



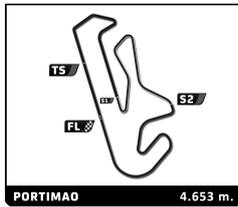


EUROPEAN LE MANS SERIES
4 Hours of Portimao
Race

Sector Analysis

| | | | | | | | | | | | Lap under Red Flag | | Invalidated Lap | | Personal Best | | Session Best | | B Crossing the pit lane | |
|-----|---|----------|----------|----------|----------|--------|-------------|--|---|----------|--------------------|----------|-----------------|--------|---------------|--|--------------|--|-------------------------|--|
| Lap | D | Time | Sector 1 | Sector 2 | Sector 3 | T. Spd | Elapsed | Lap | D | Time | Sector 1 | Sector 2 | Sector 3 | T. Spd | Elapsed | | | | | |
| 28 | 1 | 1:41.566 | 31.998 | 32.486 | 37.082 | 266.7 | 59:13.928 | 81 | 2 | 1:40.532 | 31.363 | 32.520 | 36.649 | 270.7 | 2:46:33.642 | | | | | |
| 29 | 1 | 1:43.096 | 32.988 | 33.005 | 37.103 | 266.0 | 1:00:57.024 | 82 | 2 | 1:39.964 | 31.300 | 31.965 | 36.699 | 268.7 | 2:48:13.606 | | | | | |
| 30 | 1 | 1:41.930 | 31.944 | 32.908 | 37.078 | 265.4 | 1:02:38.954 | 83 | 2 | 1:42.379 | 31.575 | 33.371 | 37.433 | 270.0 | 2:49:55.985 | | | | | |
| 31 | 1 | 1:42.946 | 32.158 | 33.097 | 37.691 | 266.0 | 1:04:21.900 | 84 | 2 | 2:32.770 | B 31.320 | 46.016 | 1:15.434 | 268.0 | 2:52:28.755 | | | | | |
| 32 | 1 | 1:42.106 | 31.988 | 32.527 | 37.591 | 265.4 | 1:06:04.006 | 85 | 3 | 4:36.766 | 2:19.687 | 1:02.272 | 1:14.807 | | 2:57:05.521 | | | | | |
| 33 | 1 | 1:41.572 | 31.600 | 32.548 | 37.424 | 267.3 | 1:07:45.578 | 86 | 3 | 2:32.400 | 1:03.720 | 41.960 | 46.720 | | 2:59:37.921 | | | | | |
| 34 | 1 | 1:44.740 | 33.733 | 33.502 | 37.505 | 263.4 | 1:09:30.318 | 87 | 3 | 2:50.628 | 40.397 | 55.186 | 1:15.045 | 246.0 | 3:02:28.549 | | | | | |
| 35 | 1 | 1:43.136 | 31.933 | 33.617 | 37.586 | 267.3 | 1:11:13.454 | 88 | 3 | 2:27.069 | 1:00.594 | 40.647 | 45.828 | | 3:04:55.618 | | | | | |
| 36 | 1 | 1:42.006 | 31.966 | 32.968 | 37.072 | 266.0 | 1:12:55.460 | 89 | 3 | 2:04.984 | 39.803 | 39.810 | 45.371 | 244.9 | 3:07:00.602 | | | | | |
| 37 | 1 | 1:42.589 | 31.977 | 33.256 | 37.356 | 266.0 | 1:14:38.049 | 90 | 3 | 2:00.615 | 39.017 | 38.683 | 42.915 | 252.9 | 3:09:01.217 | | | | | |
| 38 | 1 | 1:43.085 | 31.836 | 33.498 | 37.751 | 267.3 | 1:16:21.134 | 91 | 3 | 1:57.550 | 38.013 | 37.654 | 41.883 | 253.5 | 3:10:58.767 | | | | | |
| 39 | 1 | 1:41.665 | 31.838 | 32.711 | 37.116 | 267.3 | 1:18:02.799 | 92 | 3 | 1:53.329 | 36.209 | 36.330 | 40.790 | 258.4 | 3:12:52.096 | | | | | |
| 40 | 1 | 1:41.263 | 31.815 | 32.440 | 37.008 | 267.3 | 1:19:44.062 | 93 | 3 | 1:50.499 | 34.643 | 35.100 | 40.756 | 260.9 | 3:14:42.595 | | | | | |
| 41 | 1 | 1:43.193 | 31.717 | 33.043 | 38.433 | 266.7 | 1:21:27.255 | 94 | 3 | 1:48.001 | 34.955 | 34.881 | 38.165 | 261.5 | 3:16:30.596 | | | | | |
| 42 | 1 | 1:55.999 | 33.224 | 32.623 | 50.152 | 265.4 | 1:23:23.254 | 95 | 3 | 1:45.465 | 33.718 | 33.989 | 37.758 | 263.4 | 3:18:16.061 | | | | | |
| 43 | 1 | 3:28.960 | 1:13.286 | 1:01.174 | 1:14.500 | | 1:26:52.214 | 96 | 3 | 1:47.287 | 33.646 | 33.969 | 39.672 | 266.0 | 3:20:03.348 | | | | | |
| 44 | 1 | 3:27.583 | 1:12.937 | 1:01.118 | 1:13.528 | | 1:30:19.797 | 97 | 3 | 1:43.478 | 32.748 | 33.415 | 37.315 | 264.1 | 3:21:46.826 | | | | | |
| 45 | 1 | 1:46.411 | 36.003 | 33.017 | 37.391 | 219.5 | 1:32:06.208 | 98 | 3 | 1:42.079 | 32.322 | 32.656 | 37.101 | 266.0 | 3:23:28.905 | | | | | |
| 46 | 1 | 1:43.334 | 32.279 | 32.600 | 38.455 | 266.0 | 1:33:49.542 | 99 | 3 | 1:44.011 | 32.933 | 33.706 | 37.372 | 263.4 | 3:25:12.916 | | | | | |
| 47 | 1 | 1:41.190 | 31.644 | 32.305 | 37.241 | 266.7 | 1:35:30.732 | 100 | 3 | 1:44.975 | 33.339 | 34.286 | 37.350 | 267.3 | 3:26:57.891 | | | | | |
| 48 | 1 | 1:42.059 | 31.990 | 32.849 | 37.220 | 266.0 | 1:37:12.791 | 101 | 3 | 1:44.587 | 33.172 | 33.257 | 38.158 | 265.4 | 3:28:42.478 | | | | | |
| 49 | 1 | 1:41.986 | 31.905 | 32.890 | 37.191 | 269.3 | 1:38:54.777 | 102 | 3 | 1:40.965 | 32.056 | 32.151 | 36.758 | 268.7 | 3:30:23.443 | | | | | |
| 50 | 1 | 1:45.714 | 32.486 | 35.111 | 38.117 | 270.7 | 1:40:40.491 | 103 | 3 | 1:40.244 | 31.673 | 31.895 | 36.676 | 264.7 | 3:32:03.687 | | | | | |
| 51 | 1 | 1:42.581 | 31.867 | 32.863 | 37.851 | 266.7 | 1:42:23.072 | 104 | 3 | 1:39.926 | 31.611 | 31.786 | 36.529 | 266.0 | 3:33:43.613 | | | | | |
| 52 | 1 | 1:43.512 | 32.277 | 32.792 | 38.443 | 267.3 | 1:44:06.584 | 105 | 3 | 1:39.467 | 31.262 | 31.705 | 36.500 | 266.0 | 3:35:23.080 | | | | | |
| 53 | 1 | 1:44.454 | 32.312 | 34.303 | 37.839 | 264.7 | 1:45:51.038 | 106 | 3 | 1:39.226 | 31.215 | 31.661 | 36.350 | 266.0 | 3:37:02.306 | | | | | |
| 54 | 1 | 1:42.812 | 32.201 | 32.724 | 37.887 | 266.7 | 1:47:33.850 | 107 | 3 | 1:40.007 | 31.132 | 31.781 | 37.094 | 267.3 | 3:38:42.313 | | | | | |
| 55 | 1 | 1:43.477 | 32.414 | 33.549 | 37.514 | 267.3 | 1:49:17.327 | 108 | 3 | 1:40.831 | 32.121 | 32.054 | 36.656 | 266.7 | 3:40:23.144 | | | | | |
| 56 | 1 | 1:42.811 | 32.123 | 32.696 | 37.992 | 268.0 | 1:51:00.138 | 109 | 3 | 1:39.195 | 31.288 | 31.649 | 36.258 | 266.0 | 3:42:02.339 | | | | | |
| 57 | 1 | 1:50.549 | B 32.030 | 33.069 | 45.450 | 264.1 | 1:52:50.687 | 110 | 3 | 1:40.615 | 31.208 | 31.714 | 37.693 | 266.7 | 3:43:42.954 | | | | | |
| 58 | 2 | 3:29.273 | 2:18.906 | 33.078 | 37.289 | | 1:56:19.960 | 111 | 3 | 1:41.104 | 32.347 | 32.099 | 36.658 | 258.4 | 3:45:24.058 | | | | | |
| 59 | 2 | 1:41.606 | 32.047 | 32.616 | 36.943 | 263.4 | 1:58:01.566 | 112 | 3 | 1:41.141 | 31.684 | 32.291 | 37.166 | 266.7 | 3:47:05.199 | | | | | |
| 60 | 2 | 1:44.427 | 31.785 | 33.317 | 39.325 | 266.7 | 1:59:45.993 | 113 | 3 | 1:39.605 | 31.492 | 31.757 | 36.356 | 266.0 | 3:48:44.804 | | | | | |
| 61 | 2 | 1:46.979 | 33.562 | 34.827 | 38.590 | 260.2 | 2:01:32.972 | 114 | 3 | 2:51.123 | 36.676 | 1:00.615 | 1:13.832 | 267.3 | 3:51:35.927 | | | | | |
| 62 | 2 | 1:48.814 | 32.606 | 34.764 | 41.444 | 263.4 | 2:03:21.786 | 115 | 3 | 3:27.137 | 1:12.478 | 1:00.717 | 1:13.942 | | 3:55:03.064 | | | | | |
| 63 | 2 | 1:57.015 | 34.438 | 37.997 | 44.580 | 259.0 | 2:05:18.801 | 116 | 3 | 2:43.732 | 1:12.512 | 54.362 | 36.858 | | 3:57:46.796 | | | | | |
| 64 | 2 | 2:56.175 | B 37.725 | 1:01.343 | 1:17.107 | 253.5 | 2:08:14.976 | 117 | 3 | 1:39.484 | 31.382 | 31.728 | 36.374 | 265.4 | 3:59:26.280 | | | | | |
| 65 | 2 | 4:31.105 | 2:14.746 | 1:01.994 | 1:14.365 | | 2:12:46.081 | 118 | 3 | 1:39.358 | 31.208 | 31.740 | 36.410 | 267.3 | 4:01:05.638 | | | | | |
| 66 | 2 | 3:28.669 | 1:13.201 | 1:01.199 | 1:14.269 | | 2:16:14.750 | <div style="border: 1px solid black; padding: 5px;"> 17 COOL Racing 1. Malthe JAKOBSEN 3. Michael BENHAM 2. Maurice SMITH Ligier JS P320 - Nissan LMP3 </div> | | | | | | | | | | | | |
| 67 | 2 | 3:28.201 | 1:12.971 | 1:00.983 | 1:14.247 | | 2:19:42.951 | | | | | | | | | | | | | |
| 68 | 2 | 3:24.493 | 1:12.645 | 1:01.100 | 1:10.748 | | 2:23:07.444 | | | | | | | | | | | | | |
| 69 | 2 | 1:54.591 | 37.246 | 36.366 | 40.979 | 235.8 | 2:25:02.035 | | | | | | | | | | | | | |
| 70 | 2 | 1:57.430 | B 35.303 | 35.294 | 46.833 | 258.4 | 2:26:59.465 | | | | | | | | | | | | | |
| 71 | 2 | 2:41.952 | 1:32.089 | 32.926 | 36.937 | | 2:29:41.417 | | | | | | | | | | | | | |
| 72 | 2 | 1:41.826 | 31.885 | 32.994 | 36.947 | 266.7 | 2:31:23.243 | | | | | | | | | | | | | |
| 73 | 2 | 1:40.574 | 31.578 | 32.108 | 36.888 | 266.0 | 2:33:03.817 | | | | | | | | | | | | | |
| 74 | 2 | 1:42.991 | 33.061 | 33.125 | 36.805 | 269.3 | 2:34:46.808 | | | | | | | | | | | | | |
| 75 | 2 | 1:41.516 | 31.771 | 32.769 | 36.976 | 267.3 | 2:36:28.324 | | | | | | | | | | | | | |
| 76 | 2 | 1:40.614 | 31.532 | 32.147 | 36.935 | 266.7 | 2:38:08.938 | | | | | | | | | | | | | |
| 77 | 2 | 1:40.956 | 31.354 | 32.019 | 37.583 | 268.0 | 2:39:49.894 | | | | | | | | | | | | | |
| 78 | 2 | 1:42.423 | 33.188 | 32.418 | 36.817 | 267.3 | 2:41:32.317 | | | | | | | | | | | | | |
| 79 | 2 | 1:40.527 | 31.928 | 32.043 | 36.556 | 268.7 | 2:43:12.844 | | | | | | | | | | | | | |
| 80 | 2 | 1:40.266 | 31.485 | 31.972 | 36.809 | 271.4 | 2:44:53.110 | | | | | | | | | | | | | |
| | | | | | | | | 1 | 2 | 3:25.452 | 1:15.010 | 49.561 | 1:20.881 | | 3:25.452 | | | | | |
| | | | | | | | | 2 | 2 | 2:15.161 | 48.831 | 41.088 | 45.242 | 196.4 | 5:40.613 | | | | | |
| | | | | | | | | 3 | 2 | 2:03.721 | 40.225 | 40.520 | 42.976 | 251.7 | 7:44.334 | | | | | |
| | | | | | | | | 4 | 2 | 2:00.294 | 39.335 | 38.121 | 42.838 | 255.3 | 9:44.628 | | | | | |
| | | | | | | | | 5 | 2 | 1:57.980 | 38.875 | 37.808 | 41.297 | 254.7 | 11:42.608 | | | | | |
| | | | | | | | | 6 | 2 | 1:53.730 | 38.202 | 36.044 | 39.484 | 248.8 | 13:36.338 | | | | | |
| | | | | | | | | 7 | 2 | 1:48.644 | 35.231 | 34.826 | 38.587 | 260.9 | 15:24.982 | | | | | |
| | | | | | | | | 8 | 2 | 1:48.477 | 34.982 | 34.891 | 38.604 | 262.8 | 17:13.459 | | | | | |
| | | | | | | | | 9 | 2 | 1:47.174 | 34.813 | 34.736 | 37.625 | 264.7 | 19:00.633 | | | | | |
| | | | | | | | | 10 | 2 | 1:44.334 | 33.450 | 33.385 | 37.499 | 264.7 | 20:44.967 | | | | | |
| | | | | | | | | 11 | 2 | 1:44.388 | 33.282 | 33.299 | 37.807 | 264.1 | 22:29.355 | | | | | |
| | | | | | | | | 12 | 2 | 1:45.052 | 33.090 | 34.196 | 37.766 | 263.4 | 24:14.407 | | | | | |



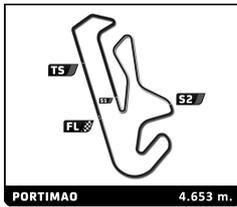


EUROPEAN LE MANS SERIES
4 Hours of Portimao
Race

Sector Analysis

| | | | | | | | | | | | Lap under Red Flag | | Invalidated Lap | | Personal Best | | Session Best | | B Crossing the pit lane | | | |
|-----|---|----------|----------|----------|----------|--------|-------------|-------------|----|----------|--------------------|----------|-----------------|----------|---------------|-------------|--------------|--|-------------------------|--|--|--|
| Lap | D | Time | Sector 1 | Sector 2 | Sector 3 | T. Spd | Elapsed | Lap | D | Time | Sector 1 | Sector 2 | Sector 3 | T. Spd | Elapsed | | | | | | | |
| 13 | 2 | 1:44.324 | 33.003 | 33.767 | 37.554 | 264.7 | 25:58.731 | 66 | 3 | 3:32.068 | B | 1:13.279 | 1:02.475 | 1:16.314 | 2:10:14.452 | | | | | | | |
| 14 | 2 | 1:44.551 | 33.736 | 33.561 | 37.254 | 266.0 | 27:43.282 | 67 | 1 | 4:58.724 | | 2:42.022 | 1:01.908 | 1:14.794 | 2:15:13.176 | | | | | | | |
| 15 | 2 | 1:41.944 | 32.279 | 32.755 | 36.910 | 267.3 | 29:25.226 | 68 | 1 | 3:29.574 | | 1:13.598 | 1:01.569 | 1:14.407 | 2:18:42.750 | | | | | | | |
| 16 | 2 | 2:46.394 | 32.467 | 1:00.197 | 1:13.730 | 268.0 | 32:11.620 | 69 | 1 | 3:29.839 | | 1:13.596 | 1:01.467 | 1:14.776 | 2:22:12.589 | | | | | | | |
| 17 | 2 | 3:27.303 | 1:12.237 | 1:00.838 | 1:14.228 | | 35:38.923 | 70 | 1 | 2:19.063 | | 1:01.836 | 37.215 | 40.012 | 2:24:31.652 | | | | | | | |
| 18 | 2 | 3:27.953 | 1:12.652 | 1:01.105 | 1:14.196 | | 39:06.876 | 71 | 1 | 1:44.011 | | 33.556 | 33.360 | 37.095 | 260.9 | 2:26:15.663 | | | | | | |
| 19 | 2 | 3:02.347 | 1:12.632 | 1:01.288 | 48.427 | | 42:09.223 | 72 | 1 | 1:41.967 | | 32.227 | 32.392 | 37.348 | 264.7 | 2:27:57.630 | | | | | | |
| 20 | 2 | 1:43.399 | 33.708 | 32.813 | 36.878 | 262.8 | 43:52.622 | 73 | 1 | 1:40.970 | | 32.317 | 32.000 | 36.653 | 267.3 | 2:29:38.600 | | | | | | |
| 21 | 2 | 1:42.419 | 32.315 | 32.834 | 37.270 | 268.0 | 45:35.041 | 74 | 1 | 1:40.833 | | 32.494 | 31.952 | 36.387 | 268.7 | 2:31:19.433 | | | | | | |
| 22 | 2 | 1:40.959 | 31.716 | 32.467 | 36.776 | 268.7 | 47:16.000 | 75 | 1 | 1:40.000 | | 31.380 | 31.768 | 36.852 | 267.3 | 2:32:59.433 | | | | | | |
| 23 | 2 | 1:41.588 | 31.838 | 32.730 | 37.020 | 270.7 | 48:57.588 | 76 | 1 | 1:39.745 | | 31.341 | 31.927 | 36.477 | 268.7 | 2:34:39.178 | | | | | | |
| 24 | 2 | 1:42.616 | 32.574 | 33.120 | 36.922 | 270.7 | 50:40.204 | 77 | 1 | 1:41.002 | | 31.322 | 32.247 | 37.433 | 268.7 | 2:36:20.180 | | | | | | |
| 25 | 2 | 1:41.294 | 32.212 | 32.314 | 36.768 | 269.3 | 52:21.498 | 78 | 1 | 1:40.041 | | 31.541 | 31.964 | 36.536 | 264.7 | 2:38:00.221 | | | | | | |
| 26 | 2 | 1:41.360 | 31.798 | 32.652 | 36.910 | 269.3 | 54:02.858 | 79 | 1 | 1:39.363 | | 31.300 | 31.827 | 36.236 | 267.3 | 2:39:39.584 | | | | | | |
| 27 | 2 | 1:40.623 | 31.489 | 32.274 | 36.860 | 268.7 | 55:43.481 | 80 | 1 | 1:41.132 | | 31.364 | 32.947 | 36.821 | 270.0 | 2:41:20.716 | | | | | | |
| 28 | 2 | 1:41.197 | 31.783 | 32.687 | 36.727 | 270.0 | 57:24.678 | 81 | 1 | 1:40.502 | | 31.209 | 31.723 | 37.570 | 270.0 | 2:43:01.218 | | | | | | |
| 29 | 2 | 1:40.636 | 31.526 | 32.314 | 36.796 | 268.7 | 59:05.314 | 82 | 1 | 1:39.725 | | 31.307 | 31.865 | 36.553 | 267.3 | 2:44:40.943 | | | | | | |
| 30 | 2 | 1:40.944 | 31.848 | 32.241 | 36.855 | 268.7 | 1:00:46.258 | 83 | 1 | 1:39.909 | | 31.079 | 31.901 | 36.929 | 271.4 | 2:46:20.852 | | | | | | |
| 31 | 2 | 1:40.699 | 31.524 | 32.308 | 36.867 | 268.0 | 1:02:26.957 | 84 | 1 | 1:39.044 | | 31.169 | 31.743 | 36.132 | 271.4 | 2:47:59.896 | | | | | | |
| 32 | 2 | 1:42.147 | 31.593 | 32.568 | 37.986 | 269.3 | 1:04:09.104 | 85 | 1 | 1:39.123 | | 31.101 | 31.696 | 36.326 | 270.7 | 2:49:39.019 | | | | | | |
| 33 | 2 | 1:41.406 | 31.803 | 32.641 | 36.962 | 264.1 | 1:05:50.510 | 86 | 1 | 2:12.251 | | 31.144 | 31.659 | 1:09.448 | 270.7 | 2:51:51.270 | | | | | | |
| 34 | 2 | 1:41.790 | 32.342 | 32.629 | 36.819 | 270.7 | 1:07:32.300 | 87 | 1 | 3:28.991 | B | 1:12.135 | 1:01.440 | 1:15.416 | | 2:55:20.261 | | | | | | |
| 35 | 2 | 1:41.252 | 31.987 | 32.347 | 36.918 | 271.4 | 1:09:13.552 | 88 | 1 | 3:24.018 | | 1:44.859 | 54.099 | 45.060 | | 2:58:44.279 | | | | | | |
| 36 | 2 | 1:40.210 | 31.689 | 31.972 | 36.549 | 268.0 | 1:10:53.762 | 89 | 1 | 2:22.474 | | 39.936 | 39.690 | 1:02.848 | 244.3 | 3:01:06.753 | | | | | | |
| 37 | 2 | 1:40.519 | 31.451 | 32.209 | 36.859 | 269.3 | 1:12:34.281 | 90 | 1 | 2:51.261 | | 1:13.042 | 53.831 | 44.388 | | 3:03:58.014 | | | | | | |
| 38 | 2 | 1:42.034 | 32.515 | 32.294 | 37.225 | 270.0 | 1:14:16.315 | 91 | 1 | 2:00.450 | | 38.199 | 38.462 | 43.789 | 247.1 | 3:05:58.464 | | | | | | |
| 39 | 2 | 1:47.029 | B | 31.857 | 32.555 | 42.617 | 271.4 | 1:16:03.344 | 92 | 1 | 1:58.853 | | 37.267 | 38.490 | 43.096 | 249.4 | 3:07:57.317 | | | | | |
| 40 | 3 | 3:27.180 | 2:17.283 | 32.855 | 37.042 | | 1:19:30.524 | 93 | 1 | 1:52.997 | | 36.525 | 36.514 | 39.958 | 251.2 | 3:09:50.314 | | | | | | |
| 41 | 3 | 1:43.209 | 32.089 | 33.360 | 37.760 | 266.7 | 1:21:13.733 | 94 | 1 | 1:49.358 | | 34.426 | 34.599 | 40.333 | 257.1 | 3:11:39.672 | | | | | | |
| 42 | 3 | 1:42.269 | 32.082 | 32.831 | 37.356 | 265.4 | 1:22:56.002 | 95 | 1 | 1:45.443 | | 34.137 | 33.635 | 37.671 | 259.6 | 3:13:25.115 | | | | | | |
| 43 | 3 | 3:09.978 | 55.203 | 1:01.018 | 1:13.757 | 266.7 | 1:26:05.980 | 96 | 1 | 1:45.491 | | 34.513 | 32.851 | 38.127 | 267.3 | 3:15:10.606 | | | | | | |
| 44 | 3 | 3:27.378 | 1:12.423 | 1:01.078 | 1:13.877 | | 1:29:33.358 | 97 | 1 | 1:42.934 | | 32.747 | 32.940 | 37.247 | 261.5 | 3:16:53.540 | | | | | | |
| 45 | 3 | 2:10.245 | 59.166 | 33.839 | 37.240 | | 1:31:43.603 | 98 | 1 | 1:41.340 | | 32.182 | 32.187 | 36.971 | 257.8 | 3:18:34.880 | | | | | | |
| 46 | 3 | 1:43.768 | 33.080 | 33.438 | 37.250 | 265.4 | 1:33:27.371 | 99 | 1 | 1:41.051 | | 31.990 | 32.175 | 36.886 | 262.8 | 3:20:15.931 | | | | | | |
| 47 | 3 | 1:42.456 | 32.086 | 32.792 | 37.578 | 267.3 | 1:35:09.827 | 100 | 1 | 1:40.559 | | 31.818 | 31.879 | 36.862 | 262.1 | 3:21:56.490 | | | | | | |
| 48 | 3 | 1:42.500 | 31.946 | 33.077 | 37.477 | 267.3 | 1:36:52.327 | 101 | 1 | 1:40.794 | | 31.915 | 31.971 | 36.908 | 260.2 | 3:23:37.284 | | | | | | |
| 49 | 3 | 1:43.015 | 31.994 | 33.221 | 37.800 | 267.3 | 1:38:35.342 | 102 | 1 | 1:45.522 | | 33.792 | 33.953 | 37.777 | 263.4 | 3:25:22.806 | | | | | | |
| 50 | 3 | 1:41.903 | 32.013 | 32.544 | 37.346 | 266.7 | 1:40:17.245 | 103 | 1 | 1:43.081 | | 32.288 | 33.214 | 37.579 | 264.7 | 3:27:05.887 | | | | | | |
| 51 | 3 | 1:41.201 | 31.731 | 32.436 | 37.034 | 269.3 | 1:41:58.446 | 104 | 1 | 1:41.985 | | 31.852 | 33.177 | 36.956 | 262.1 | 3:28:47.872 | | | | | | |
| 52 | 3 | 1:41.787 | 31.802 | 32.666 | 37.319 | 267.3 | 1:43:40.233 | 105 | 1 | 1:42.457 | | 32.885 | 32.171 | 37.401 | 263.4 | 3:30:30.329 | | | | | | |
| 53 | 3 | 1:41.616 | 31.930 | 32.465 | 37.221 | 268.0 | 1:45:21.849 | 106 | 1 | 1:41.740 | | 31.896 | 32.669 | 37.175 | 265.4 | 3:32:12.069 | | | | | | |
| 54 | 3 | 1:41.864 | 31.852 | 32.771 | 37.241 | 267.3 | 1:47:03.713 | 107 | 1 | 1:41.326 | | 31.722 | 32.079 | 37.525 | 265.4 | 3:33:53.395 | | | | | | |
| 55 | 3 | 1:41.874 | 31.828 | 32.749 | 37.297 | 268.0 | 1:48:45.587 | 108 | 1 | 1:41.881 | | 31.744 | 32.454 | 37.683 | 264.7 | 3:35:35.276 | | | | | | |
| 56 | 3 | 1:42.224 | 31.782 | 32.928 | 37.514 | 268.0 | 1:50:27.811 | 109 | 1 | 1:40.550 | | 31.723 | 31.974 | 36.853 | 264.7 | 3:37:15.826 | | | | | | |
| 57 | 3 | 1:41.676 | 32.073 | 32.330 | 37.273 | 266.7 | 1:52:09.487 | 110 | 1 | 1:40.437 | | 31.683 | 32.088 | 36.666 | 264.7 | 3:38:56.263 | | | | | | |
| 58 | 3 | 1:41.218 | 31.861 | 32.355 | 37.002 | 266.7 | 1:53:50.705 | 111 | 1 | 1:40.106 | | 31.648 | 31.765 | 36.693 | 262.1 | 3:40:36.369 | | | | | | |
| 59 | 3 | 1:40.963 | 31.662 | 32.186 | 37.115 | 269.3 | 1:55:31.668 | 112 | 1 | 1:39.509 | | 31.336 | 31.648 | 36.525 | 266.7 | 3:42:15.878 | | | | | | |
| 60 | 3 | 1:41.910 | 31.737 | 32.161 | 38.012 | 270.0 | 1:57:13.578 | 113 | 1 | 1:39.861 | | 31.446 | 31.668 | 36.747 | 267.3 | 3:43:55.739 | | | | | | |
| 61 | 3 | 1:45.255 | 32.473 | 33.472 | 39.310 | 270.7 | 1:58:58.833 | 114 | 1 | 1:41.037 | | 31.737 | 31.958 | 37.342 | 268.0 | 3:45:36.776 | | | | | | |
| 62 | 3 | 1:47.155 | 32.477 | 35.246 | 39.432 | 264.1 | 2:00:45.988 | 115 | 1 | 1:42.076 | | 31.620 | 31.926 | 38.530 | 266.0 | 3:47:18.852 | | | | | | |
| 63 | 3 | 1:46.336 | 34.070 | 34.023 | 38.243 | 265.4 | 2:02:32.324 | 116 | 1 | 1:41.374 | | 32.197 | 32.141 | 37.036 | 260.2 | 3:49:00.226 | | | | | | |
| 64 | 3 | 1:52.099 | 33.663 | 34.796 | 43.640 | 266.0 | 2:04:24.423 | 117 | 1 | 3:00.296 | | 46.338 | 1:00.547 | 1:13.411 | 266.7 | 3:52:00.522 | | | | | | |
| 65 | 3 | 2:17.961 | 35.075 | 37.037 | 1:05.849 | 259.0 | 2:06:42.384 | 118 | 1 | 3:27.361 | | 1:12.591 | 1:01.117 | 1:13.653 | | 3:55:27.883 | | | | | | |



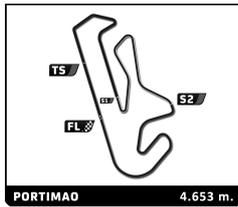


EUROPEAN LE MANS SERIES
4 Hours of Portimao
Race

Sector Analysis

| | | | | | | | | | | | Lap under Red Flag | | Invalidated Lap | | Personal Best | | Session Best | | B Crossing the pit lane | |
|--|---|-------------------|----------|----------|----------|--------|-------------|-----|---|-------------------|--------------------|---------------|-----------------|--------|---------------|--|--------------|--|-------------------------|--|
| Lap | D | Time | Sector 1 | Sector 2 | Sector 3 | T. Spd | Elapsed | Lap | D | Time | Sector 1 | Sector 2 | Sector 3 | T. Spd | Elapsed | | | | | |
| 119 | 1 | 2:34.737 | 1:12.779 | 44.462 | 37.496 | | 3:58:02.620 | 48 | 1 | 1:50.098 B | 33.143 | 33.257 | 43.698 | 265.4 | 1:40:20.213 | | | | | |
| 120 | 1 | 1:41.149 | 31.880 | 32.194 | 37.075 | 262.8 | 3:59:43.769 | 49 | 3 | 2:56.149 | 1:45.705 | 32.740 | 37.704 | | 1:43:16.362 | | | | | |
| 121 | 1 | 1:41.279 | 31.722 | 32.007 | 37.550 | 265.4 | 4:01:25.048 | 50 | 3 | 1:42.438 | 32.278 | 32.535 | 37.625 | 260.2 | 1:44:58.800 | | | | | |
| 18 Absolute Racing Porsche 911 RSR - 19 | | | | | | | | | | | | | | | | | | | | |
| 1. Andrew HARYANTO 3. Alessio PICARIELLO LMGTE | | | | | | | | | | | | | | | | | | | | |
| 2. Martin RUMP | | | | | | | | | | | | | | | | | | | | |
| 1 | 1 | 3:36.812 B | 1:44.726 | 51.175 | 1:00.911 | | 3:36.812 | 51 | 3 | 1:43.448 | 33.029 | 32.881 | 37.538 | 262.8 | 1:46:42.248 | | | | | |
| 2 | 1 | 4:50.520 | 3:28.941 | 38.129 | 43.450 | | 8:27.332 | 52 | 3 | 1:42.298 | 32.116 | 32.666 | 37.516 | 261.5 | 1:48:24.546 | | | | | |
| 3 | 1 | 1:59.585 | 38.246 | 38.788 | 42.551 | 254.1 | 10:26.917 | 53 | 3 | 1:42.436 | 32.059 | 32.793 | 37.584 | 263.4 | 1:50:06.982 | | | | | |
| 4 | 1 | 1:56.909 | 37.427 | 37.241 | 42.241 | 254.7 | 12:23.826 | 54 | 3 | 1:42.161 | 32.066 | 32.681 | 37.414 | 262.1 | 1:51:49.143 | | | | | |
| 5 | 1 | 1:53.367 | 37.029 | 36.333 | 40.005 | 248.8 | 14:17.193 | 55 | 3 | 1:43.195 | 32.165 | 32.660 | 38.370 | 261.5 | 1:53:32.338 | | | | | |
| 6 | 1 | 1:52.196 | 35.629 | 35.813 | 40.754 | 258.4 | 16:09.389 | 56 | 3 | 1:42.501 | 32.196 | 32.896 | 37.409 | 262.1 | 1:55:14.839 | | | | | |
| 7 | 1 | 1:50.822 | 35.224 | 35.109 | 40.489 | 259.0 | 18:00.211 | 57 | 3 | 1:42.368 | 32.137 | 32.626 | 37.605 | 261.5 | 1:56:57.207 | | | | | |
| 8 | 1 | 1:50.118 | 34.662 | 34.643 | 40.813 | 259.6 | 19:50.329 | 58 | 3 | 1:42.660 | 32.223 | 32.670 | 37.767 | 261.5 | 1:58:39.867 | | | | | |
| 9 | 1 | 1:52.096 | 34.930 | 34.916 | 42.250 | 257.8 | 21:42.425 | 59 | 3 | 1:45.850 | 32.445 | 33.539 | 39.866 | 261.5 | 2:00:25.717 | | | | | |
| 10 | 1 | 1:50.522 | 35.417 | 34.647 | 40.458 | 257.1 | 23:32.947 | 60 | 3 | 1:48.760 | 34.938 | 34.286 | 39.536 | 259.6 | 2:02:14.477 | | | | | |
| 11 | 1 | 1:51.449 | 34.999 | 34.785 | 41.665 | 257.1 | 25:24.396 | 61 | 3 | 1:49.510 | 33.231 | 34.070 | 42.209 | 260.2 | 2:04:03.987 | | | | | |
| 12 | 1 | 1:52.096 | 35.738 | 34.835 | 41.523 | 256.5 | 27:16.492 | 62 | 3 | 1:57.061 | 34.810 | 36.370 | 45.881 | 257.8 | 2:06:01.048 | | | | | |
| 13 | 1 | 1:52.360 | 34.846 | 35.405 | 42.109 | 257.8 | 29:08.852 | 63 | 3 | 3:30.797 B | 1:12.365 | 1:02.079 | 1:16.353 | | 2:09:31.845 | | | | | |
| 14 | 1 | 2:43.390 B | 36.225 | 51.286 | 1:15.879 | 257.8 | 31:52.242 | 64 | 3 | 4:10.820 | 1:54.951 | 1:01.579 | 1:14.290 | | 2:13:42.665 | | | | | |
| 15 | 1 | 4:08.085 | 1:53.074 | 1:00.983 | 1:14.028 | | 36:00.327 | 65 | 3 | 3:28.241 | 1:12.891 | 1:01.145 | 1:14.205 | | 2:17:10.906 | | | | | |
| 16 | 1 | 3:27.795 | 1:12.474 | 1:00.952 | 1:14.369 | | 39:28.122 | 66 | 3 | 3:27.892 | 1:12.842 | 1:00.962 | 1:14.088 | | 2:20:38.798 | | | | | |
| 17 | 1 | 2:57.276 | 1:12.974 | 1:01.337 | 42.965 | | 42:25.398 | 67 | 3 | 2:58.969 | 1:12.894 | 1:01.017 | 45.058 | | 2:23:37.767 | | | | | |
| 18 | 1 | 1:46.232 | 33.777 | 33.449 | 39.006 | 259.6 | 44:11.630 | 68 | 3 | 1:49.247 | 33.827 | 35.327 | 40.093 | 254.7 | 2:25:27.014 | | | | | |
| 19 | 1 | 1:44.591 | 33.091 | 33.382 | 38.118 | 260.2 | 45:56.221 | 69 | 3 | 1:45.864 | 33.217 | 33.828 | 38.819 | 259.0 | 2:27:12.878 | | | | | |
| 20 | 1 | 1:44.124 | 32.848 | 33.269 | 38.007 | 262.8 | 47:40.345 | 70 | 3 | 1:46.305 | 33.538 | 33.720 | 39.047 | 261.5 | 2:28:59.183 | | | | | |
| 21 | 1 | 1:44.409 | 32.732 | 33.308 | 38.369 | 262.1 | 49:24.754 | 71 | 3 | 1:46.728 | 33.412 | 33.872 | 39.444 | 260.2 | 2:30:45.911 | | | | | |
| 22 | 1 | 1:44.533 | 32.867 | 33.283 | 38.383 | 262.8 | 51:09.287 | 72 | 3 | 1:47.595 | 33.710 | 34.173 | 39.712 | 259.0 | 2:32:33.506 | | | | | |
| 23 | 1 | 1:47.154 | 35.178 | 33.802 | 38.174 | 262.8 | 52:56.441 | 73 | 3 | 1:49.835 | 34.556 | 34.334 | 40.945 | 259.6 | 2:34:23.341 | | | | | |
| 24 | 1 | 1:45.282 | 32.957 | 34.230 | 38.095 | 264.1 | 54:41.723 | 74 | 3 | 1:50.503 | 35.094 | 35.355 | 40.054 | 258.4 | 2:36:13.844 | | | | | |
| 25 | 1 | 1:45.844 | 33.852 | 33.500 | 38.492 | 264.7 | 56:27.567 | 75 | 3 | 1:47.912 | 33.818 | 34.125 | 39.969 | 258.4 | 2:38:01.756 | | | | | |
| 26 | 1 | 1:43.347 | 32.445 | 32.858 | 38.044 | 263.4 | 58:10.914 | 76 | 3 | 1:47.781 | 33.654 | 34.539 | 39.588 | 257.8 | 2:39:49.537 | | | | | |
| 27 | 1 | 1:44.199 | 32.704 | 33.025 | 38.470 | 264.1 | 59:55.113 | 77 | 3 | 1:49.198 | 34.992 | 34.801 | 39.405 | 260.9 | 2:41:38.735 | | | | | |
| 28 | 1 | 1:44.519 | 32.503 | 32.971 | 39.045 | 263.4 | 1:01:39.632 | 78 | 3 | 1:47.895 | 34.079 | 34.417 | 39.399 | 260.9 | 2:43:26.630 | | | | | |
| 29 | 1 | 1:50.408 | 32.705 | 38.200 | 39.503 | 262.1 | 1:03:30.040 | 79 | 3 | 1:47.791 | 34.002 | 34.120 | 39.669 | 259.6 | 2:45:14.421 | | | | | |
| 30 | 1 | 1:44.611 | 33.011 | 33.407 | 38.193 | 263.4 | 1:05:14.651 | 80 | 3 | 1:46.858 | 33.398 | 34.286 | 39.174 | 259.6 | 2:47:01.279 | | | | | |
| 31 | 1 | 1:43.770 | 32.726 | 32.929 | 38.115 | 262.8 | 1:06:58.421 | 81 | 3 | 1:46.854 | 33.420 | 34.023 | 39.411 | 261.5 | 2:48:48.133 | | | | | |
| 32 | 1 | 1:45.262 | 33.048 | 33.574 | 38.640 | 262.8 | 1:08:43.683 | 82 | 3 | 1:46.941 | 33.293 | 34.283 | 39.365 | 260.9 | 2:50:35.074 | | | | | |
| 33 | 1 | 1:44.487 | 32.882 | 33.172 | 38.433 | 262.1 | 1:10:28.170 | 83 | 3 | 3:07.528 B | 51.180 | 1:00.734 | 1:15.614 | 260.9 | 2:53:42.602 | | | | | |
| 34 | 1 | 1:45.798 | 32.866 | 34.407 | 38.525 | 264.1 | 1:12:13.968 | 84 | 2 | 4:13.044 | 2:00.069 | 1:03.027 | 1:09.948 | | 2:57:55.646 | | | | | |
| 35 | 1 | 1:45.028 | 33.368 | 33.283 | 38.377 | 262.8 | 1:13:58.996 | 85 | 2 | 2:21.064 | 44.119 | 45.555 | 51.390 | 235.3 | 3:00:16.710 | | | | | |
| 36 | 1 | 1:43.944 | 32.484 | 33.211 | 38.249 | 262.8 | 1:15:42.940 | 86 | 2 | 2:58.703 | 52.922 | 1:02.679 | 1:03.102 | 227.8 | 3:03:15.413 | | | | | |
| 37 | 1 | 1:44.880 | 33.381 | 33.012 | 38.487 | 262.8 | 1:17:27.820 | 87 | 2 | 2:14.315 | 42.104 | 43.464 | 48.747 | 242.2 | 3:05:29.728 | | | | | |
| 38 | 1 | 1:43.719 | 32.468 | 33.026 | 38.225 | 262.8 | 1:19:11.539 | 88 | 2 | 2:08.817 | 41.771 | 40.734 | 46.312 | 228.3 | 3:07:38.545 | | | | | |
| 39 | 1 | 1:44.424 | 32.605 | 33.037 | 38.782 | 262.8 | 1:20:55.963 | 89 | 2 | 2:03.665 | 39.994 | 39.648 | 44.023 | 247.1 | 3:09:42.210 | | | | | |
| 40 | 1 | 1:45.263 | 32.782 | 33.970 | 38.511 | 262.8 | 1:22:41.226 | 90 | 2 | 1:57.703 | 38.442 | 37.186 | 42.075 | 252.3 | 3:11:39.913 | | | | | |
| 41 | 1 | 2:59.700 | 45.592 | 1:00.412 | 1:13.696 | 264.7 | 1:25:40.926 | 91 | 2 | 1:54.145 | 36.986 | 36.861 | 40.298 | 254.7 | 3:13:34.058 | | | | | |
| 42 | 1 | 3:26.191 | 1:12.147 | 1:00.495 | 1:13.549 | | 1:29:07.117 | 92 | 2 | 1:48.007 | 34.682 | 34.612 | 38.713 | 257.8 | 3:15:22.065 | | | | | |
| 43 | 1 | 2:25.660 | 1:12.207 | 34.449 | 39.004 | | 1:31:32.777 | 93 | 2 | 1:46.162 | 34.090 | 33.750 | 38.322 | 258.4 | 3:17:08.227 | | | | | |
| 44 | 1 | 1:44.712 | 33.107 | 33.418 | 38.187 | 260.2 | 1:33:17.489 | 94 | 2 | 1:45.528 | 33.122 | 33.517 | 38.889 | 259.0 | 3:18:53.755 | | | | | |
| 45 | 1 | 1:43.912 | 32.656 | 33.148 | 38.108 | 264.1 | 1:35:01.401 | 95 | 2 | 1:44.379 | 33.272 | 33.144 | 37.963 | 250.6 | 3:20:38.134 | | | | | |
| 46 | 1 | 1:44.297 | 32.520 | 33.046 | 38.731 | 262.8 | 1:36:45.698 | 96 | 2 | 1:43.444 | 32.646 | 33.026 | 37.772 | 259.0 | 3:22:21.578 | | | | | |
| 47 | 1 | 1:44.417 | 32.674 | 33.422 | 38.321 | 262.1 | 1:38:30.115 | 97 | 2 | 1:43.803 | 32.477 | 32.896 | 38.430 | 259.6 | 3:24:05.381 | | | | | |
| | | | | | | | | 98 | 2 | 1:48.598 | 34.035 | 35.213 | 39.350 | 257.8 | 3:25:53.979 | | | | | |
| | | | | | | | | 99 | 2 | 1:45.501 | 33.338 | 33.832 | 38.331 | 260.9 | 3:27:39.480 | | | | | |
| | | | | | | | | 100 | 2 | 1:43.774 | 32.431 | 33.150 | 38.193 | 259.6 | 3:29:23.254 | | | | | |



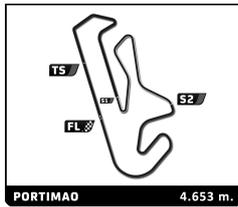


EUROPEAN LE MANS SERIES
4 Hours of Portimao
Race

Sector Analysis

| | | | | | | | | | | | | | Lap under Red Flag | Invalidated Lap | Personal Best | Session Best | Crossing the pit lane |
|-----------|---|---------------------------|----------|----------|----------|--------|-------------------|-----|---|----------|----------|----------|--------------------|-----------------|---------------|--------------|-----------------------|
| Lap | D | Time | Sector 1 | Sector 2 | Sector 3 | T. Spd | Elapsed | Lap | D | Time | Sector 1 | Sector 2 | Sector 3 | T. Spd | Elapsed | | |
| 101 | 2 | 1:43.431 | 32.463 | 33.325 | 37.643 | 260.9 | 3:31:06.685 | 35 | 1 | 1:35.161 | 29.827 | 30.587 | 34.747 | 285.7 | 1:06:02.448 | | |
| 102 | 2 | 1:43.177 | 32.333 | 32.955 | 37.889 | 260.2 | 3:32:49.862 | 36 | 1 | 1:35.017 | 29.533 | 30.479 | 35.005 | 285.0 | 1:07:37.465 | | |
| 103 | 2 | 1:43.417 | 32.539 | 33.100 | 37.778 | 260.9 | 3:34:33.279 | 37 | 1 | 1:36.168 | 29.467 | 30.799 | 35.902 | 285.0 | 1:09:13.633 | | |
| 104 | 2 | 1:44.972 | 32.568 | 33.999 | 38.405 | 259.6 | 3:36:18.251 | 38 | 1 | 1:34.843 | 29.846 | 30.228 | 34.769 | 277.6 | 1:10:48.476 | | |
| 105 | 2 | 1:43.721 | 32.481 | 33.353 | 37.887 | 260.2 | 3:38:01.972 | 39 | 1 | 1:33.964 | 29.501 | 30.158 | 34.305 | 285.0 | 1:12:22.440 | | |
| 106 | 2 | 1:43.154 | 32.466 | 32.940 | 37.748 | 259.6 | 3:39:45.126 | 40 | 1 | 1:34.768 | 29.323 | 30.432 | 35.013 | 285.0 | 1:13:57.208 | | |
| 107 | 2 | 1:43.266 | 32.386 | 32.955 | 37.925 | 259.6 | 3:41:28.392 | 41 | 1 | 1:34.484 | 29.489 | 30.298 | 34.697 | 285.0 | 1:15:31.692 | | |
| 108 | 2 | 1:43.362 | 32.308 | 33.038 | 38.016 | 260.2 | 3:43:11.754 | 42 | 1 | 1:34.485 | 29.398 | 30.592 | 34.495 | 285.0 | 1:17:06.177 | | |
| 109 | 2 | 1:42.967 | 32.432 | 32.768 | 37.767 | 260.2 | 3:44:54.721 | 43 | 1 | 1:40.624 | 29.970 | 30.567 | 40.087 | 285.7 | 1:18:46.801 | | |
| 110 | 2 | 1:42.896 | 32.295 | 32.889 | 37.712 | 262.1 | 3:46:37.617 | 44 | 1 | 2:52.841 | 1:47.136 | 30.672 | 35.033 | | 1:21:39.642 | | |
| 111 | 2 | 1:42.901 | 32.283 | 32.872 | 37.746 | 260.9 | 3:48:20.518 | 45 | 1 | 1:52.736 | 29.604 | 30.358 | 52.774 | 284.2 | 1:23:32.378 | | |
| 112 | 2 | 2:27.766 | 32.378 | 42.074 | 1:13.314 | 260.2 | 3:50:48.284 | 46 | 1 | 3:25.122 | 1:11.646 | 1:00.076 | 1:13.400 | | 1:26:57.500 | | |
| 113 | 2 | 3:25.884 | 1:11.977 | 1:00.430 | 1:13.477 | | 3:54:14.168 | 47 | 1 | 3:23.389 | 1:11.599 | 1:00.269 | 1:11.521 | | 1:30:20.889 | | |
| 114 | 2 | 3:04.853 | 1:12.133 | 1:00.483 | 52.237 | | 3:57:19.021 | 48 | 1 | 1:38.871 | 32.574 | 31.188 | 35.109 | 241.6 | 1:31:59.760 | | |
| 115 | 2 | 1:43.397 | 32.734 | 32.958 | 37.705 | 259.6 | 3:59:02.418 | 49 | 1 | 1:36.837 | 30.182 | 31.500 | 35.155 | 282.0 | 1:33:36.597 | | |
| 116 | 2 | 1:42.745 | 32.264 | 32.680 | 37.801 | 261.5 | 4:00:45.163 | 50 | 1 | 1:36.345 | 30.461 | 30.616 | 35.268 | 283.5 | 1:35:12.942 | | |
| 19 | | Algarve Pro Racing | | | | | Oreca 07 - Gibson | | | | | | | | LMP2 | | |
| | | 1. Bent VISCAAL | | | | | | | | | | | | | | | |
| | | 2. Filip UGRAN | | | | | | | | | | | | | | | |
| 1 | 1 | 3:25.718 | 1:14.587 | 48.980 | 1:22.151 | | 3:25.718 | 51 | 1 | 1:36.126 | 30.240 | 31.133 | 34.753 | 285.0 | 1:36:49.068 | | |
| 2 | 1 | 2:14.721 | 50.125 | 40.575 | 44.021 | 196.7 | 5:40.439 | 52 | 1 | 1:34.805 | 29.523 | 30.680 | 34.602 | 284.2 | 1:38:23.873 | | |
| 3 | 1 | 1:55.815 | 39.074 | 37.404 | 39.337 | 266.0 | 7:36.254 | 53 | 1 | 1:34.904 | 29.433 | 30.506 | 34.965 | 284.2 | 1:39:58.777 | | |
| 4 | 1 | 1:49.677 | 37.273 | 35.179 | 37.225 | 273.4 | 9:25.931 | 54 | 1 | 1:35.446 | 30.187 | 30.753 | 34.506 | 285.7 | 1:41:34.223 | | |
| 5 | 1 | 1:46.570 | 36.208 | 33.631 | 36.731 | 279.8 | 11:12.501 | 55 | 1 | 1:35.418 | 30.098 | 30.500 | 34.820 | 284.2 | 1:43:09.641 | | |
| 6 | 1 | 1:43.529 | 34.750 | 32.538 | 36.241 | 279.1 | 12:56.030 | 56 | 1 | 1:34.719 | 29.603 | 30.469 | 34.647 | 284.2 | 1:44:44.360 | | |
| 7 | 1 | 1:41.761 | 33.734 | 32.170 | 35.857 | 283.5 | 14:37.791 | 57 | 1 | 1:35.330 | 29.601 | 30.596 | 35.133 | 285.0 | 1:46:19.690 | | |
| 8 | 1 | 1:39.102 | 33.134 | 31.281 | 34.687 | 284.2 | 16:16.893 | 58 | 1 | 1:34.791 | 29.945 | 30.405 | 34.441 | 286.5 | 1:47:54.481 | | |
| 9 | 1 | 1:40.999 | 33.051 | 31.053 | 36.895 | 285.7 | 17:57.892 | 59 | 1 | 1:35.129 | 29.861 | 30.760 | 34.508 | 285.7 | 1:49:29.610 | | |
| 10 | 1 | 1:35.983 | 30.892 | 30.539 | 34.552 | 274.1 | 19:33.875 | 60 | 1 | 1:34.598 | 29.553 | 30.371 | 34.674 | 284.2 | 1:51:04.208 | | |
| 11 | 1 | 1:39.157 | 31.670 | 32.649 | 34.838 | 286.5 | 21:13.032 | 61 | 1 | 1:36.305 | 30.466 | 30.525 | 35.314 | 285.7 | 1:52:40.513 | | |
| 12 | 1 | 1:35.405 | 30.363 | 30.649 | 34.393 | 285.0 | 22:48.437 | 62 | 1 | 1:34.819 | 29.387 | 30.440 | 34.992 | 283.5 | 1:54:15.332 | | |
| 13 | 1 | 1:36.280 | 30.417 | 31.310 | 34.553 | 283.5 | 24:24.717 | 63 | 1 | 1:35.152 | 29.627 | 30.600 | 34.925 | 282.7 | 1:55:50.484 | | |
| 14 | 1 | 1:35.466 | 29.627 | 30.470 | 35.369 | 283.5 | 26:00.183 | 64 | 1 | 1:35.114 | 29.481 | 31.024 | 34.609 | 285.0 | 1:57:25.598 | | |
| 15 | 1 | 1:36.595 | 31.719 | 30.447 | 34.429 | 287.2 | 27:36.778 | 65 | 1 | 1:34.896 | 29.322 | 30.629 | 34.945 | 285.0 | 1:59:00.494 | | |
| 16 | 1 | 1:36.038 | 30.226 | 30.851 | 34.961 | 285.0 | 29:12.816 | 66 | 1 | 1:41.571 | 30.964 | 32.970 | 37.637 | 286.5 | 2:00:42.065 | | |
| 17 | 1 | 2:27.224 | 30.098 | 43.909 | 1:13.217 | 285.0 | 31:40.040 | 67 | 1 | 1:39.444 | 31.466 | 31.967 | 36.011 | 279.8 | 2:02:21.509 | | |
| 18 | 1 | 3:25.720 | 1:11.513 | 59.886 | 1:14.321 | | 35:05.760 | 68 | 1 | 1:49.514 | 31.554 | 31.855 | 46.105 | 283.5 | 2:04:11.023 | | |
| 19 | 1 | 4:02.074 | 1:48.533 | 1:00.176 | 1:13.365 | | 39:07.834 | 69 | 2 | 4:32.947 | 2:16.361 | 1:02.198 | 1:14.388 | | 2:08:43.970 | | |
| 20 | 1 | 3:01.689 | 1:12.173 | 1:01.437 | 48.079 | | 42:09.523 | 70 | 2 | 3:30.513 | 1:13.310 | 1:02.671 | 1:14.532 | | 2:12:14.483 | | |
| 21 | 1 | 1:37.301 | 31.640 | 31.020 | 34.641 | 279.1 | 43:46.824 | 71 | 2 | 3:29.564 | 1:13.489 | 1:01.704 | 1:14.371 | | 2:15:44.047 | | |
| 22 | 1 | 1:37.353 | 30.300 | 31.797 | 35.256 | 285.0 | 45:24.177 | 72 | 2 | 3:28.530 | 1:13.084 | 1:01.283 | 1:14.163 | | 2:19:12.577 | | |
| 23 | 1 | 1:34.791 | 29.761 | 30.498 | 34.532 | 282.7 | 46:58.968 | 73 | 2 | 3:27.988 | 1:12.932 | 1:01.208 | 1:13.848 | | 2:22:40.565 | | |
| 24 | 1 | 1:36.198 | 29.779 | 31.154 | 35.265 | 286.5 | 48:35.166 | 74 | 2 | 2:05.849 | 51.848 | 34.760 | 39.241 | | 2:24:46.414 | | |
| 25 | 1 | 1:34.025 | 29.537 | 30.172 | 34.316 | 285.0 | 50:09.191 | 75 | 2 | 1:44.765 | 33.649 | 33.115 | 38.001 | 273.4 | 2:26:31.179 | | |
| 26 | 1 | 1:35.905 | 29.593 | 31.891 | 34.421 | 287.2 | 51:45.096 | 76 | 2 | 1:51.537 | 32.426 | 33.387 | 45.724 | 277.6 | 2:28:22.716 | | |
| 27 | 1 | 1:34.809 | 29.681 | 30.740 | 34.388 | 286.5 | 53:19.905 | 77 | 2 | 2:36.240 | 1:29.218 | 31.537 | 35.485 | | 2:30:58.956 | | |
| 28 | 1 | 1:34.521 | 29.388 | 30.248 | 34.885 | 285.7 | 54:54.426 | 78 | 2 | 1:36.261 | 30.067 | 31.077 | 35.117 | 284.2 | 2:32:35.217 | | |
| 29 | 1 | 1:35.390 | 29.786 | 30.571 | 35.033 | 286.5 | 56:29.816 | 79 | 2 | 1:36.476 | 30.864 | 31.076 | 34.536 | 282.7 | 2:34:11.693 | | |
| 30 | 1 | 1:35.276 | 29.775 | 30.431 | 35.070 | 285.7 | 58:05.092 | 80 | 2 | 1:37.007 | 29.798 | 31.758 | 35.451 | 285.7 | 2:35:48.700 | | |
| 31 | 1 | 1:34.836 | 29.674 | 30.447 | 34.715 | 285.0 | 59:39.928 | 81 | 2 | 1:36.099 | 30.050 | 31.078 | 34.971 | 279.1 | 2:37:24.799 | | |
| 32 | 1 | 1:34.611 | 29.536 | 30.398 | 34.677 | 285.7 | 1:01:14.539 | 82 | 2 | 1:35.635 | 30.090 | 30.794 | 34.751 | 283.5 | 2:39:00.434 | | |
| 33 | 1 | 1:35.847 | 30.070 | 30.778 | 34.999 | 285.0 | 1:02:50.386 | 83 | 2 | 1:37.559 | 29.959 | 31.480 | 36.120 | 286.5 | 2:40:37.993 | | |
| 34 | 1 | 1:36.901 | 31.745 | 30.411 | 34.745 | 285.7 | 1:04:27.287 | 84 | 2 | 1:35.707 | 29.898 | 31.134 | 34.675 | 286.5 | 2:42:13.700 | | |
| | | | | | | | | 85 | 2 | 1:36.303 | 29.846 | 31.444 | 35.013 | 286.5 | 2:43:50.003 | | |
| | | | | | | | | 86 | 2 | 1:35.618 | 30.321 | 30.536 | 34.761 | 289.5 | 2:45:25.621 | | |
| | | | | | | | | 87 | 2 | 1:35.252 | 29.806 | 30.744 | 34.702 | 285.7 | 2:47:00.873 | | |



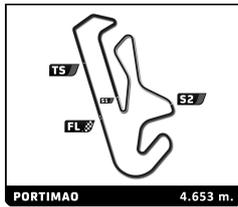


EUROPEAN LE MANS SERIES
4 Hours of Portimao
Race

Sector Analysis

| | | | | | | | | | | | Lap under Red Flag | | Invalidated Lap | | Personal Best | | Session Best | | B Crossing the pit lane | | | | | | | | | | | | |
|-----|---|------------|----------|----------|----------|--------|-------------|-----|---|-----------------|--------------------|----------------|-----------------|--------|---------------|-------------------|--------------|---------------------------|-------------------------|-------------------|--|----------|--|----------|--|----------|--|-------|--|-------------|--|
| Lap | D | Time | Sector 1 | Sector 2 | Sector 3 | T. Spd | Elapsed | Lap | D | Time | Sector 1 | Sector 2 | Sector 3 | T. Spd | Elapsed | | | | | | | | | | | | | | | | |
| 88 | 2 | 1:35.214 | 29.721 | 30.725 | 34.768 | 285.7 | 2:48:36.087 | 13 | 1 | 1:38.550 | 32.100 | 31.455 | 34.995 | 283.5 | 24:49.798 | | | | | | | | | | | | | | | | |
| 89 | 2 | 1:38.820 | 30.051 | 32.366 | 36.403 | 285.7 | 2:50:14.907 | 14 | 1 | 1:37.209 | 30.859 | 31.950 | 34.400 | 282.0 | 26:27.007 | | | | | | | | | | | | | | | | |
| 90 | 2 | 2:44.699 | 30.190 | 1:00.948 | 1:13.561 | 285.0 | 2:52:59.606 | 15 | 1 | 1:35.642 | 30.206 | 30.871 | 34.565 | 282.7 | 28:02.649 | | | | | | | | | | | | | | | | |
| 91 | 2 | 3:27.658 | 1:12.184 | 1:01.530 | 1:13.944 | | 2:56:27.264 | 16 | 1 | 3:05.679 B | 1:04.049 | 46.576 | 1:15.054 | 285.0 | 31:08.328 | | | | | | | | | | | | | | | | |
| 92 | 2 | 2:40.216 | 1:12.492 | 41.874 | 45.850 | | 2:59:07.480 | | | | | | | | | 22 | | United Autosports | | Oreca 07 - Gibson | | | | | | | | | | | |
| 93 | 2 | 2:33.898 | 39.657 | 41.090 | 1:13.151 | 255.9 | 3:01:41.378 | | | 1.Philip HANSON | | 3.Duncan TAPPY | | LMP2 | | | | | | | | | | | | | | | | | |
| 94 | 2 | 2:43.926 | 1:13.676 | 43.005 | 47.245 | | 3:04:25.304 | | | 2.Tom GAMBLE | | | | | | | | | | | | | | | | | | | | | |
| 95 | 2 | 2:06.970 | 38.588 | 41.008 | 47.374 | 259.6 | 3:06:32.274 | 1 | 3 | 3:22.932 | 1:02.314 | 51.156 | 1:29.462 | | 3:22.932 | | | | | | | | | | | | | | | | |
| 96 | 2 | 2:04.318 | 38.885 | 40.796 | 44.637 | 243.8 | 3:08:36.592 | 2 | 3 | 2:12.880 | 48.400 | 40.919 | 43.561 | 195.3 | 5:35.812 | | | | | | | | | | | | | | | | |
| 97 | 2 | 1:57.408 | 38.089 | 38.130 | 41.189 | 234.8 | 3:10:34.000 | 3 | 3 | 1:56.621 | 39.191 | 38.336 | 39.094 | 264.7 | 7:32.433 | | | | | | | | | | | | | | | | |
| 98 | 2 | 1:51.315 | 37.132 | 35.031 | 39.152 | 248.3 | 3:12:25.315 | 4 | 3 | 1:49.321 | 37.059 | 35.408 | 36.854 | 273.4 | 9:21.754 | | | | | | | | | | | | | | | | |
| 99 | 2 | 1:44.318 | 33.612 | 33.270 | 37.436 | 272.7 | 3:14:09.633 | 5 | 3 | 1:45.614 | 35.879 | 33.757 | 35.978 | 276.2 | 11:07.368 | | | | | | | | | | | | | | | | |
| 100 | 2 | 1:42.423 | 32.015 | 31.853 | 38.555 | 279.1 | 3:15:52.056 | 6 | 3 | 1:46.799 | 35.373 | 33.184 | 38.242 | 279.1 | 12:54.167 | | | | | | | | | | | | | | | | |
| 101 | 2 | 1:38.619 | 31.585 | 31.620 | 35.414 | 277.6 | 3:17:30.675 | 7 | 3 | 1:42.471 | 34.654 | 31.867 | 35.950 | 270.0 | 14:36.638 | | | | | | | | | | | | | | | | |
| 102 | 2 | 1:38.112 | 30.899 | 31.586 | 35.627 | 281.2 | 3:19:08.787 | 8 | 3 | 1:39.108 | 32.306 | 31.237 | 35.565 | 280.5 | 16:15.746 | | | | | | | | | | | | | | | | |
| 103 | 2 | 1:46.482 B | 32.161 | 32.059 | 42.262 | 281.2 | 3:20:55.269 | 9 | 3 | 1:40.175 | 32.728 | 31.351 | 36.096 | 262.8 | 17:55.921 | | | | | | | | | | | | | | | | |
| 104 | 1 | 2:44.418 | 1:36.888 | 31.754 | 35.776 | | 3:23:39.687 | 10 | 3 | 1:36.721 | 30.730 | 30.644 | 35.347 | 282.0 | 19:32.642 | | | | | | | | | | | | | | | | |
| 105 | 1 | 1:39.780 | 31.497 | 32.907 | 35.376 | 277.6 | 3:25:19.467 | 11 | 3 | 1:40.884 | 32.946 | 32.851 | 35.087 | 280.5 | 21:13.526 | | | | | | | | | | | | | | | | |
| 106 | 1 | 1:38.517 | 30.481 | 31.989 | 36.047 | 279.8 | 3:26:57.984 | 12 | 3 | 1:36.417 | 30.938 | 31.092 | 34.387 | 285.0 | 22:49.943 | | | | | | | | | | | | | | | | |
| 107 | 1 | 1:40.105 | 32.319 | 31.963 | 35.823 | 276.9 | 3:28:38.089 | 13 | 3 | 1:36.398 | 30.292 | 31.145 | 34.961 | 282.0 | 24:26.341 | | | | | | | | | | | | | | | | |
| 108 | 1 | 1:35.094 | 29.967 | 30.583 | 34.544 | 281.2 | 3:30:13.183 | 14 | 3 | 1:35.638 | 29.970 | 30.550 | 35.118 | 282.7 | 26:01.979 | | | | | | | | | | | | | | | | |
| 109 | 1 | 1:35.853 | 29.822 | 30.700 | 35.331 | 282.0 | 3:31:49.036 | 15 | 3 | 1:37.444 | 30.965 | 32.155 | 34.324 | 280.5 | 27:39.423 | | | | | | | | | | | | | | | | |
| 110 | 1 | 1:37.034 | 29.782 | 31.163 | 36.089 | 282.7 | 3:33:26.070 | 16 | 3 | 1:36.242 | 29.810 | 31.918 | 34.514 | 283.5 | 29:15.665 | | | | | | | | | | | | | | | | |
| 111 | 1 | 1:36.141 | 30.534 | 30.541 | 35.066 | 284.2 | 3:35:02.211 | 17 | 3 | 2:29.327 | 30.617 | 45.785 | 1:12.925 | 285.0 | 31:44.992 | | | | | | | | | | | | | | | | |
| 112 | 1 | 1:35.286 | 29.748 | 30.731 | 34.807 | 281.2 | 3:36:37.497 | 18 | 3 | 3:26.330 B | 1:11.628 | 1:00.227 | 1:14.475 | | 35:11.322 | | | | | | | | | | | | | | | | |
| 113 | 1 | 1:35.935 | 29.762 | 30.931 | 35.242 | 283.5 | 3:38:13.432 | 19 | 3 | 4:05.211 | 1:51.457 | 1:00.613 | 1:13.147 | | 39:16.539 | | | | | | | | | | | | | | | | |
| 114 | 1 | 1:37.381 | 29.751 | 31.706 | 35.924 | 282.0 | 3:39:50.813 | 20 | 3 | 2:57.817 | 1:11.842 | 1:00.552 | 45.417 | | 42:14.350 | | | | | | | | | | | | | | | | |
| 115 | 1 | 1:36.144 | 30.165 | 30.532 | 35.447 | 282.0 | 3:41:26.957 | 21 | 3 | 1:39.083 | 31.505 | 32.250 | 35.328 | 276.2 | 43:53.433 | | | | | | | | | | | | | | | | |
| 116 | 1 | 1:35.315 | 29.932 | 30.550 | 34.833 | 282.0 | 3:43:02.272 | 22 | 3 | 1:36.245 | 30.672 | 30.578 | 34.995 | 284.2 | 45:29.678 | | | | | | | | | | | | | | | | |
| 117 | 1 | 1:35.492 | 29.649 | 30.629 | 35.214 | 284.2 | 3:44:37.764 | 23 | 3 | 1:36.828 | 30.525 | 30.646 | 35.657 | 283.5 | 47:06.506 | | | | | | | | | | | | | | | | |
| 118 | 1 | 1:36.291 | 29.824 | 30.659 | 35.808 | 282.0 | 3:46:14.055 | 24 | 3 | 1:34.466 | 29.608 | 30.306 | 34.552 | 282.0 | 48:40.972 | | | | | | | | | | | | | | | | |
| 119 | 1 | 1:35.464 | 29.999 | 31.048 | 34.417 | 284.2 | 3:47:49.519 | 25 | 3 | 1:34.835 | 29.671 | 30.768 | 34.396 | 285.0 | 50:15.807 | | | | | | | | | | | | | | | | |
| 120 | 1 | 1:49.895 | 29.669 | 30.520 | 49.706 | 282.7 | 3:49:39.414 | 26 | 3 | 1:35.456 | 29.755 | 30.921 | 34.780 | 285.0 | 51:51.263 | | | | | | | | | | | | | | | | |
| 121 | 1 | 3:26.852 | 1:12.405 | 1:00.442 | 1:14.005 | | 3:53:06.266 | 27 | 3 | 1:35.556 | 30.638 | 30.470 | 34.448 | 284.2 | 53:26.819 | | | | | | | | | | | | | | | | |
| 122 | 1 | 3:26.984 | 1:12.548 | 1:00.545 | 1:13.891 | | 3:56:33.250 | 28 | 3 | 1:35.417 | 29.740 | 30.527 | 35.150 | 285.7 | 55:02.236 | | | | | | | | | | | | | | | | |
| 123 | 1 | 1:57.219 | 51.962 | 30.776 | 34.481 | | 3:58:30.469 | 29 | 3 | 1:37.455 | 31.189 | 30.871 | 35.395 | 285.7 | 56:39.691 | | | | | | | | | | | | | | | | |
| 124 | 1 | 1:34.271 | 29.557 | 30.237 | 34.477 | 281.2 | 4:00:04.740 | 30 | 3 | 1:36.663 | 30.248 | 31.028 | 35.387 | 283.5 | 58:16.354 | | | | | | | | | | | | | | | | |
| 125 | 1 | 1:35.202 | 29.472 | 30.582 | 35.148 | 282.0 | 4:01:39.942 | 31 | 3 | 1:36.158 | 30.151 | 30.690 | 35.317 | 285.7 | 59:52.512 | | | | | | | | | | | | | | | | |
| | | | | | | | | | | | | | | | | 21 | | Mühlner Motorsport | | Oreca 07 - Gibson | | | | | | | | | | | |
| | | | | | | | | | | | | | | | | 1.Matthias KAISER | | 3.Ugo DE WILDE | | LMP2 | | | | | | | | | | | |
| | | | | | | | | | | | | | | | | 2.Thomas LAURENT | | | | | | | | | | | | | | | |
| 1 | 1 | 3:24.579 | 1:11.048 | 49.077 | 1:24.454 | | 3:24.579 | 32 | 3 | 1:35.334 | 29.985 | 30.567 | 34.782 | 286.5 | 1:01:27.846 | | | | | | | | | | | | | | | | |
| 2 | 1 | 2:17.160 | 51.270 | 42.097 | 43.793 | 198.9 | 5:41.739 | 33 | 3 | 1:34.856 | 29.764 | 30.614 | 34.478 | 284.2 | 1:03:02.702 | | | | | | | | | | | | | | | | |
| 3 | 1 | 2:02.607 | 40.039 | 40.205 | 42.363 | 260.9 | 7:44.346 | 34 | 3 | 1:35.313 | 29.748 | 30.780 | 34.785 | 282.7 | 1:04:38.015 | | | | | | | | | | | | | | | | |
| 4 | 1 | 1:52.537 | 37.973 | 36.602 | 37.962 | 268.0 | 9:36.883 | 35 | 3 | 1:35.841 | 30.087 | 30.640 | 35.114 | 286.5 | 1:06:13.856 | | | | | | | | | | | | | | | | |
| 5 | 1 | 1:48.331 | 36.760 | 34.507 | 37.064 | 272.7 | 11:25.214 | 36 | 3 | 1:34.672 | 29.577 | 30.670 | 34.425 | 282.7 | 1:07:48.528 | | | | | | | | | | | | | | | | |
| 6 | 1 | 1:46.767 | 36.744 | 33.489 | 36.534 | 272.7 | 13:11.981 | 37 | 3 | 1:35.862 | 30.236 | 30.783 | 34.843 | 284.2 | 1:09:24.390 | | | | | | | | | | | | | | | | |
| 7 | 1 | 1:41.955 | 33.887 | 32.767 | 35.301 | 274.8 | 14:53.936 | 38 | 3 | 1:35.178 | 29.608 | 30.661 | 34.909 | 284.2 | 1:10:59.568 | | | | | | | | | | | | | | | | |
| 8 | 1 | 1:42.029 | 34.582 | 31.858 | 35.589 | 279.1 | 16:35.965 | 39 | 3 | 1:35.292 | 29.680 | 30.652 | 34.960 | 284.2 | 1:12:34.860 | | | | | | | | | | | | | | | | |
| 9 | 1 | 1:39.289 | 32.075 | 32.292 | 34.922 | 279.8 | 18:15.254 | 40 | 3 | 1:36.041 | 30.659 | 30.771 | 34.611 | 287.2 | 1:14:10.901 | | | | | | | | | | | | | | | | |
| 10 | 1 | 1:38.438 | 31.217 | 32.455 | 34.766 | 279.8 | 19:53.692 | 41 | 3 | 1:34.509 | 29.567 | 30.472 | 34.470 | 284.2 | 1:15:45.410 | | | | | | | | | | | | | | | | |
| 11 | 1 | 1:41.030 | 31.819 | 32.469 | 36.742 | 285.0 | 21:34.722 | 42 | 3 | 1:35.441 | 30.109 | 30.613 | 34.719 | 285.0 | 1:17:20.851 | | | | | | | | | | | | | | | | |
| 12 | 1 | 1:36.526 | 30.800 | 31.027 | 34.699 | 279.1 | 23:11.248 | 43 | 3 | 1:40.847 B | 30.320 | 30.465 | 40.062 | 285.7 | 1:19:01.698 | | | | | | | | | | | | | | | | |
| | | | | | | | | | | | | | | | | 44 | | 2 | | 3:03.418 | | 1:56.875 | | 31.133 | | 35.410 | | | | 1:22:05.116 | |
| | | | | | | | | | | | | | | | | 45 | | 2 | | 2:19.148 | | 30.522 | | 34.981 | | 1:13.645 | | 278.4 | | 1:24:24.264 | |
| | | | | | | | | | | | | | | | | 46 | | 2 | | 3:26.086 | | 1:11.801 | | 1:00.687 | | 1:13.598 | | | | 1:27:50.350 | |





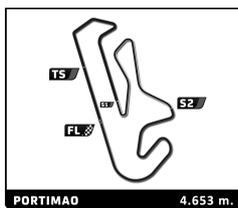
EUROPEAN LE MANS SERIES
4 Hours of Portimao
Race

Sector Analysis

| | | | | | | | | | | | | | | Lap under Red Flag | Invalidated Lap | Personal Best | Session Best | B Crossing the pit lane | |
|-----|---|-------------------|---------------|---------------|---------------|--------|-------------|-----|---|-------------------|----------|----------|----------|--------------------|-----------------|---------------|--------------|-------------------------|--|
| Lap | D | Time | Sector 1 | Sector 2 | Sector 3 | T. Spd | Elapsed | Lap | D | Time | Sector 1 | Sector 2 | Sector 3 | T. Spd | Elapsed | | | | |
| 47 | 2 | 2:56.755 | 1:11.977 | 1:01.272 | 43.506 | | 1:30:47.105 | 2 | 1 | 2:25.509 | 54.229 | 44.900 | 46.380 | 184.3 | 5:49.682 | | | | |
| 48 | 2 | 1:35.420 | 30.333 | 30.729 | 34.358 | 280.5 | 1:32:22.525 | 3 | 1 | 2:06.221 | 40.495 | 41.749 | 43.977 | 260.2 | 7:55.903 | | | | |
| 49 | 2 | 1:35.118 | 29.526 | 30.417 | 35.175 | 282.7 | 1:33:57.643 | 4 | 1 | 2:38.509 | 1:14.865 | 39.685 | 43.959 | 259.6 | 10:34.412 | | | | |
| 50 | 2 | 1:34.913 | 29.587 | 30.607 | 34.719 | 283.5 | 1:35:32.556 | 5 | 1 | 2:04.330 | 38.838 | 40.433 | 45.059 | 259.0 | 12:38.742 | | | | |
| 51 | 2 | 1:34.941 | 29.863 | 30.568 | 34.510 | 285.0 | 1:37:07.497 | 6 | 1 | 1:57.816 | 37.488 | 37.715 | 42.613 | 265.4 | 14:36.558 | | | | |
| 52 | 2 | 1:34.890 | 29.377 | 30.510 | 35.003 | 283.5 | 1:38:42.387 | 7 | 1 | 1:53.575 | 36.869 | 35.975 | 40.731 | 264.1 | 16:30.133 | | | | |
| 53 | 2 | 1:34.715 | 29.572 | 30.549 | 34.594 | 283.5 | 1:40:17.102 | 8 | 1 | 1:50.687 | 35.826 | 35.632 | 39.229 | 269.3 | 18:20.820 | | | | |
| 54 | 2 | 1:34.050 | 29.476 | 30.288 | 34.286 | 279.8 | 1:41:51.152 | 9 | 1 | 1:47.788 | 34.367 | 34.886 | 38.535 | 271.4 | 20:08.608 | | | | |
| 55 | 2 | 1:34.799 | 29.311 | 30.362 | 35.126 | 283.5 | 1:43:25.951 | 10 | 1 | 1:45.121 | 33.244 | 34.143 | 37.734 | 272.7 | 21:53.729 | | | | |
| 56 | 2 | 1:35.199 | 30.178 | 30.476 | 34.545 | 285.0 | 1:45:01.150 | 11 | 1 | 1:43.604 | 33.044 | 33.282 | 37.278 | 274.1 | 23:37.333 | | | | |
| 57 | 2 | 1:36.242 | 30.368 | 30.855 | 35.019 | 284.2 | 1:46:37.392 | 12 | 1 | 1:44.062 | 32.471 | 33.386 | 38.205 | 275.5 | 25:21.395 | | | | |
| 58 | 2 | 1:35.697 | 30.192 | 30.689 | 34.816 | 286.5 | 1:48:13.089 | 13 | 1 | 1:39.910 | 31.672 | 32.533 | 35.705 | 276.9 | 27:01.305 | | | | |
| 59 | 2 | 1:34.505 | 29.853 | 30.281 | 34.371 | 288.0 | 1:49:47.594 | 14 | 1 | 1:40.074 | 30.920 | 32.138 | 37.016 | 280.5 | 28:41.379 | | | | |
| 60 | 2 | 1:34.328 | 29.621 | 30.403 | 34.304 | 283.5 | 1:51:21.922 | 15 | 1 | 2:05.520 | 31.304 | 32.618 | 1:01.598 | 276.9 | 30:46.899 | | | | |
| 61 | 2 | 1:34.482 | 29.506 | 30.606 | 34.370 | 284.2 | 1:52:56.404 | 16 | 1 | 3:28.864 B | 1:11.984 | 1:00.759 | 1:16.121 | | 34:15.763 | | | | |
| 62 | 2 | 1:35.399 | 30.178 | 30.530 | 34.691 | 285.0 | 1:54:31.803 | 17 | 1 | 4:00.741 | 1:45.413 | 1:01.051 | 1:14.277 | | 38:16.504 | | | | |
| 63 | 2 | 1:35.295 | 30.318 | 30.509 | 34.468 | 283.5 | 1:56:07.098 | 18 | 1 | 3:28.050 | 1:12.552 | 1:01.168 | 1:14.330 | | 41:44.554 | | | | |
| 64 | 2 | 1:34.595 | 29.565 | 30.503 | 34.527 | 285.0 | 1:57:41.693 | 19 | 1 | 1:54.517 | 40.965 | 35.292 | 38.260 | 208.9 | 43:39.071 | | | | |
| 65 | 2 | 1:37.683 | 29.837 | 31.274 | 36.572 | 285.7 | 1:59:19.376 | 20 | 1 | 1:39.964 | 31.776 | 32.170 | 36.018 | 276.9 | 45:19.035 | | | | |
| 66 | 2 | 1:39.843 | 30.790 | 32.282 | 36.771 | 278.4 | 2:00:59.219 | 21 | 1 | 1:38.315 | 31.123 | 31.681 | 35.511 | 279.8 | 46:57.350 | | | | |
| 67 | 2 | 1:38.941 | 30.295 | 31.252 | 37.394 | 281.2 | 2:02:38.160 | 22 | 1 | 1:39.387 | 30.954 | 31.698 | 36.735 | 281.2 | 48:36.737 | | | | |
| 68 | 2 | 1:52.156 B | 30.384 | 32.593 | 49.179 | 276.2 | 2:04:30.316 | 23 | 1 | 1:37.969 | 31.266 | 31.291 | 35.412 | 277.6 | 50:14.706 | | | | |
| 69 | 2 | 4:02.076 | 1:46.259 | 1:01.421 | 1:14.396 | | 2:08:32.392 | 24 | 1 | 1:37.937 | 30.442 | 31.822 | 35.673 | 282.0 | 51:52.643 | | | | |
| 70 | 2 | 3:29.530 | 1:12.779 | 1:02.110 | 1:14.641 | | 2:12:01.922 | 25 | 1 | 1:38.190 | 31.017 | 31.781 | 35.392 | 280.5 | 53:30.833 | | | | |
| 71 | 2 | 3:29.770 | 1:13.163 | 1:02.055 | 1:14.552 | | 2:15:31.692 | 26 | 1 | 1:37.224 | 30.534 | 31.487 | 35.203 | 282.0 | 55:08.057 | | | | |
| 72 | 2 | 3:28.666 | 1:13.097 | 1:01.362 | 1:14.207 | | 2:19:00.358 | 27 | 1 | 1:38.096 | 30.489 | 31.342 | 36.265 | 281.2 | 56:46.153 | | | | |
| 73 | 2 | 3:27.687 | 1:12.514 | 1:01.096 | 1:14.077 | | 2:22:28.045 | 28 | 1 | 1:36.780 | 30.429 | 31.120 | 35.231 | 281.2 | 58:22.933 | | | | |
| 74 | 2 | 2:08.253 | 56.736 | 33.443 | 38.074 | | 2:24:36.298 | 29 | 1 | 1:38.358 | 30.372 | 31.998 | 35.988 | 282.7 | 1:00:01.291 | | | | |
| 75 | 2 | 1:39.743 | 31.778 | 32.074 | 35.891 | 274.1 | 2:26:16.041 | 30 | 1 | 1:39.097 | 30.582 | 31.395 | 37.120 | 282.0 | 1:01:40.388 | | | | |
| 76 | 2 | 1:37.308 | 30.766 | 31.074 | 35.468 | 279.8 | 2:27:53.349 | 31 | 1 | 1:41.830 | 32.663 | 33.188 | 35.979 | 272.7 | 1:03:22.218 | | | | |
| 77 | 2 | 1:36.224 | 29.994 | 30.804 | 35.426 | 279.8 | 2:29:29.573 | 32 | 1 | 1:37.314 | 30.570 | 31.375 | 35.369 | 282.0 | 1:04:59.532 | | | | |
| 78 | 2 | 1:36.547 | 29.846 | 31.096 | 35.605 | 278.4 | 2:31:06.120 | 33 | 1 | 1:37.333 | 30.714 | 31.345 | 35.274 | 282.7 | 1:06:36.865 | | | | |
| 79 | 2 | 1:36.505 | 30.671 | 30.596 | 35.238 | 281.2 | 2:32:42.625 | 34 | 1 | 1:37.032 | 30.091 | 30.883 | 36.058 | 282.0 | 1:08:13.897 | | | | |
| 80 | 2 | 1:35.967 | 29.584 | 30.626 | 35.757 | 280.5 | 2:34:18.592 | 35 | 1 | 1:39.352 | 31.340 | 31.470 | 36.542 | 283.5 | 1:09:53.249 | | | | |
| 81 | 2 | 1:35.163 | 29.382 | 30.585 | 35.196 | 282.0 | 2:35:53.755 | 36 | 1 | 1:36.489 | 30.387 | 31.047 | 35.055 | 276.2 | 1:11:29.738 | | | | |
| 82 | 2 | 1:35.355 | 29.569 | 30.741 | 35.045 | 283.5 | 2:37:29.110 | 37 | 1 | 1:36.110 | 30.113 | 30.868 | 35.129 | 281.2 | 1:13:05.848 | | | | |
| 83 | 2 | 1:34.624 | 29.587 | 30.418 | 34.619 | 282.0 | 2:39:03.734 | 38 | 1 | 1:36.409 | 30.152 | 30.906 | 35.351 | 282.7 | 1:14:42.257 | | | | |
| 84 | 2 | 1:36.918 | 29.470 | 30.525 | 36.923 | 284.2 | 2:40:40.652 | 39 | 1 | 1:36.624 | 30.055 | 31.081 | 35.488 | 282.7 | 1:16:18.881 | | | | |
| 85 | 2 | 1:35.675 | 29.699 | 30.859 | 35.117 | 282.0 | 2:42:16.327 | 40 | 1 | 1:35.997 | 30.203 | 30.716 | 35.078 | 283.5 | 1:17:54.878 | | | | |
| 86 | 2 | 1:35.563 | 29.635 | 30.631 | 35.297 | 284.2 | 2:43:51.890 | 41 | 1 | 1:44.672 B | 30.246 | 31.858 | 42.568 | 283.5 | 1:19:39.550 | | | | |
| 87 | 2 | 1:34.902 | 29.582 | 30.802 | 34.518 | 284.2 | 2:45:26.792 | 42 | 2 | 2:59.822 | 1:53.832 | 30.719 | 35.271 | | 1:22:39.372 | | | | |
| 88 | 2 | 1:34.773 | 29.515 | 30.583 | 34.675 | 285.0 | 2:47:01.565 | 43 | 2 | 2:52.783 | 39.121 | 1:00.319 | 1:13.343 | 282.7 | 1:25:32.155 | | | | |
| 89 | 2 | 1:35.039 | 29.560 | 30.749 | 34.730 | 285.7 | 2:48:36.604 | 44 | 2 | 3:25.776 | 1:11.925 | 1:00.419 | 1:13.432 | | 1:28:57.931 | | | | |
| 90 | 2 | 1:37.262 | 29.654 | 31.938 | 35.670 | 288.0 | 2:50:13.866 | 45 | 2 | 2:21.983 | 1:12.269 | 33.813 | 35.901 | | 1:31:19.914 | | | | |
| 91 | 2 | 2:43.073 B | 29.502 | 58.567 | 1:15.004 | 283.5 | 2:52:56.939 | 46 | 2 | 1:36.920 | 30.584 | 31.267 | 35.069 | 279.1 | 1:32:56.834 | | | | |
| 92 | 1 | 4:41.081 | 2:23.896 | 1:02.395 | 1:14.790 | | 2:57:38.020 | 47 | 2 | 1:34.931 | 29.721 | 30.423 | 34.787 | 281.2 | 1:34:31.765 | | | | |
| 93 | 1 | 5:16.709 | 49.923 | 40.963 | 3:45.823 | 183.1 | 3:02:54.729 | 48 | 2 | 1:34.765 | 29.656 | 30.316 | 34.793 | 279.8 | 1:36:06.530 | | | | |
| 94 | 1 | 2:12.737 | 47.436 | 40.315 | 44.986 | 190.8 | 3:05:07.466 | 49 | 2 | 1:35.012 | 29.626 | 30.380 | 35.006 | 282.7 | 1:37:41.542 | | | | |
| 95 | 1 | 2:08.379 B | 38.813 | 38.989 | 50.577 | 240.0 | 3:07:15.845 | 50 | 2 | 1:35.831 | 29.923 | 30.304 | 35.604 | 282.7 | 1:39:17.373 | | | | |
| | | | | | | | | 51 | 2 | 1:35.015 | 30.026 | 30.352 | 34.637 | 279.1 | 1:40:52.388 | | | | |
| | | | | | | | | 52 | 2 | 1:34.740 | 29.795 | 30.313 | 34.632 | 282.7 | 1:42:27.128 | | | | |
| | | | | | | | | 53 | 2 | 1:36.494 | 29.687 | 31.702 | 35.105 | 284.2 | 1:44:03.622 | | | | |
| | | | | | | | | 54 | 2 | 1:35.872 | 30.037 | 30.807 | 35.028 | 283.5 | 1:45:39.494 | | | | |

| | | | | | | | |
|-----------|-----------------------|---------------|-------------------|--------|----------|--|----------|
| 24 | Nielsen Racing | | Oreca 07 - Gibson | | | | |
| | 1. Rodrigo SALES | 3. Ben HANLEY | LMP2 P/A | | | | |
| | 2. Matthew BELL | | | | | | |
| 1 | 1 | 3:24.173 | 1:07.805 | 50.229 | 1:26.139 | | 3:24.173 |



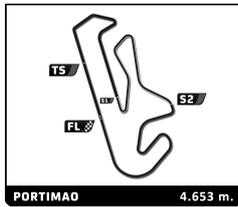


EUROPEAN LE MANS SERIES
4 Hours of Portimao
Race

Sector Analysis

| | | | | | | | | | | | Lap under Red Flag | | Invalidated Lap | | Personal Best | | Session Best | | B Crossing the pit lane | |
|-----|---|----------|------------|----------|----------|--------|-------------|--|---|----------|--------------------|----------|-----------------|--------|------------------------|--|--------------|--|-------------------------|--|
| Lap | D | Time | Sector 1 | Sector 2 | Sector 3 | T. Spd | Elapsed | Lap | D | Time | Sector 1 | Sector 2 | Sector 3 | T. Spd | Elapsed | | | | | |
| 36 | 1 | 1:44.075 | 32.548 | 33.465 | 38.062 | 266.7 | 1:12:14.136 | 89 | 2 | 2:05.840 | 39.733 | 40.469 | 45.638 | 250.6 | 3:05:31.114 | | | | | |
| 37 | 1 | 1:50.177 | B 32.537 | 32.895 | 44.745 | 272.7 | 1:14:04.313 | 90 | 2 | 2:01.774 | 39.196 | 39.187 | 43.391 | 252.9 | 3:07:32.888 | | | | | |
| 38 | 1 | 2:35.803 | 1:25.026 | 32.977 | 37.800 | | 1:16:40.116 | 91 | 2 | 1:58.804 | 38.010 | 37.992 | 42.802 | 257.1 | 3:09:31.692 | | | | | |
| 39 | 1 | 1:44.232 | 32.958 | 32.822 | 38.452 | 266.7 | 1:18:24.348 | 92 | 2 | 1:55.751 | 37.835 | 36.452 | 41.464 | 258.4 | 3:11:27.443 | | | | | |
| 40 | 1 | 1:44.840 | 32.564 | 33.114 | 39.162 | 264.1 | 1:20:09.188 | 93 | 2 | 1:49.351 | 35.864 | 34.495 | 38.992 | 260.9 | 3:13:16.794 | | | | | |
| 41 | 1 | 1:44.598 | 32.372 | 33.928 | 38.298 | 261.5 | 1:21:53.786 | 94 | 2 | 1:46.837 | 34.667 | 33.679 | 38.491 | 262.1 | 3:15:03.631 | | | | | |
| 42 | 1 | 2:20.422 | 32.803 | 33.920 | 1:13.699 | 263.4 | 1:24:14.208 | 95 | 2 | 1:45.200 | 33.188 | 34.298 | 37.714 | 263.4 | 3:16:48.831 | | | | | |
| 43 | 1 | 3:27.725 | 1:12.560 | 1:00.908 | 1:14.257 | | 1:27:41.933 | 96 | 2 | 1:42.043 | 32.018 | 32.610 | 37.415 | 264.1 | 3:18:30.874 | | | | | |
| 44 | 1 | 3:01.975 | 1:12.540 | 1:02.161 | 47.274 | | 1:30:43.908 | 97 | 2 | 1:40.868 | 32.044 | 32.274 | 36.550 | 265.4 | 3:20:11.742 | | | | | |
| 45 | 1 | 1:44.739 | 33.765 | 33.451 | 37.523 | 262.8 | 1:32:28.647 | 98 | 2 | 1:40.183 | 31.559 | 32.199 | 36.425 | 264.7 | 3:21:51.925 | | | | | |
| 46 | 1 | 1:44.854 | 32.755 | 33.398 | 38.701 | 264.7 | 1:34:13.501 | 99 | 2 | 1:40.240 | 31.360 | 31.894 | 36.986 | 266.0 | 3:23:32.165 | | | | | |
| 47 | 1 | 1:43.102 | 32.427 | 33.133 | 37.542 | 262.8 | 1:35:56.603 | 100 | 2 | 1:42.081 | 32.263 | 32.639 | 37.179 | 265.4 | 3:25:14.246 | | | | | |
| 48 | 1 | 1:42.944 | 32.077 | 33.178 | 37.689 | 268.0 | 1:37:39.547 | 101 | 2 | 1:43.112 | 32.166 | 33.682 | 37.264 | 264.7 | 3:26:57.358 | | | | | |
| 49 | 1 | 1:44.290 | 33.470 | 33.070 | 37.750 | 266.0 | 1:39:23.837 | 102 | 2 | 1:42.287 | 32.309 | 32.280 | 37.698 | 264.7 | 3:28:39.645 | | | | | |
| 50 | 1 | 1:43.945 | 32.621 | 33.437 | 37.887 | 266.0 | 1:41:07.782 | 103 | 2 | 1:39.791 | 31.335 | 32.095 | 36.361 | 266.7 | 3:30:19.436 | | | | | |
| 51 | 1 | 1:45.008 | 32.857 | 33.675 | 38.476 | 265.4 | 1:42:52.790 | 104 | 2 | 1:39.348 | 31.187 | 31.773 | 36.388 | 266.0 | 3:31:58.784 | | | | | |
| 52 | 1 | 1:44.057 | 33.283 | 33.108 | 37.666 | 272.0 | 1:44:36.847 | 105 | 2 | 1:38.896 | 31.148 | 31.620 | 36.128 | 266.0 | 3:33:37.680 | | | | | |
| 53 | 1 | 1:52.960 | B 33.234 | 33.913 | 45.813 | 267.3 | 1:46:29.807 | 106 | 2 | 1:40.314 | 31.967 | 31.876 | 36.471 | 266.7 | 3:35:17.994 | | | | | |
| 54 | 3 | 3:26.047 | 2:16.870 | 32.445 | 36.732 | | 1:49:55.854 | 107 | 2 | 1:39.790 | 31.302 | 32.019 | 36.469 | 267.3 | 3:36:57.784 | | | | | |
| 55 | 3 | 1:41.215 | 31.950 | 32.519 | 36.746 | 265.4 | 1:51:37.069 | 108 | 2 | 1:39.068 | 31.084 | 31.700 | 36.284 | 266.7 | 3:38:36.852 | | | | | |
| 56 | 3 | 1:40.685 | 31.772 | 32.257 | 36.656 | 266.0 | 1:53:17.754 | 109 | 2 | 1:39.484 | 31.203 | 31.926 | 36.355 | 266.7 | 3:40:16.336 | | | | | |
| 57 | 3 | 1:40.768 | 31.558 | 32.281 | 36.929 | 266.0 | 1:54:58.522 | 110 | 2 | 1:39.992 | 31.739 | 31.860 | 36.393 | 266.7 | 3:41:56.328 | | | | | |
| 58 | 3 | 1:40.453 | 31.610 | 32.195 | 36.648 | 266.7 | 1:56:38.975 | 111 | 2 | 1:39.643 | 31.289 | 32.029 | 36.325 | 268.0 | 3:43:35.971 | | | | | |
| 59 | 3 | 1:42.268 | 31.636 | 33.171 | 37.461 | 268.0 | 1:58:21.243 | 112 | 2 | 1:39.999 | 31.552 | 32.022 | 36.425 | 267.3 | 3:45:15.970 | | | | | |
| 60 | 3 | 1:43.819 | 31.685 | 32.731 | 39.403 | 267.3 | 2:00:05.062 | 113 | 2 | 1:40.122 | 31.656 | 32.186 | 36.280 | 268.0 | 3:46:56.092 | | | | | |
| 61 | 3 | 1:45.445 | 33.323 | 34.061 | 38.061 | 260.9 | 2:01:50.507 | 114 | 2 | 1:40.812 | 31.678 | 32.534 | 36.600 | 262.1 | 3:48:36.904 | | | | | |
| 62 | 3 | 1:47.437 | 33.109 | 33.656 | 40.672 | 264.1 | 2:03:37.944 | 115 | 2 | 2:41.850 | 31.574 | 56.488 | 1:13.788 | 266.7 | 3:51:18.754 | | | | | |
| 63 | 3 | 1:57.167 | 34.067 | 34.689 | 48.411 | 259.6 | 2:05:35.111 | 116 | 2 | 3:27.514 | 1:12.551 | 1:00.866 | 1:14.097 | | 3:54:46.268 | | | | | |
| 64 | 3 | 3:07.448 | 51.061 | 1:01.937 | 1:14.450 | 233.3 | 2:08:42.559 | 117 | 2 | 2:51.735 | 1:12.875 | 1:00.899 | 37.961 | | 3:57:38.003 | | | | | |
| 65 | 3 | 3:31.344 | 1:13.804 | 1:02.739 | 1:14.801 | | 2:12:13.903 | 118 | 2 | 1:39.400 | 31.468 | 31.701 | 36.231 | 262.1 | 3:59:17.403 | | | | | |
| 66 | 3 | 3:29.460 | 1:13.502 | 1:01.524 | 1:14.434 | | 2:15:43.363 | 119 | 2 | 1:41.032 | 31.498 | 32.114 | 37.420 | 267.3 | 4:00:58.435 | | | | | |
| 67 | 3 | 3:28.357 | 1:13.255 | 1:01.116 | 1:13.986 | | 2:19:11.720 | 28 IDEC Sport 1. Paul LAFARGUE 3. Patrick PILET 2. Paul Loup CHATIN | | | | | | | Oreca 07 - Gibson LMP2 | | | | | |
| 68 | 3 | 3:27.983 | 1:12.850 | 1:01.215 | 1:13.918 | | 2:22:39.703 | | | | | | | | | | | | | |
| 69 | 3 | 2:07.005 | 52.623 | 34.544 | 39.838 | | 2:24:46.708 | 1 | 1 | 3:23.596 | 1:06.668 | 49.620 | 1:27.308 | | 3:23.596 | | | | | |
| 70 | 3 | 1:46.439 | 33.833 | 33.648 | 38.958 | 256.5 | 2:26:33.147 | 2 | 1 | 2:20.397 | 52.342 | 43.654 | 44.401 | 184.3 | 5:43.993 | | | | | |
| 71 | 3 | 1:44.003 | 32.650 | 33.535 | 37.818 | 262.1 | 2:28:17.150 | 3 | 1 | 2:04.494 | 41.138 | 41.727 | 41.629 | 232.3 | 7:48.487 | | | | | |
| 72 | 3 | 1:41.975 | 32.207 | 32.736 | 37.032 | 262.1 | 2:29:59.125 | 4 | 1 | 2:00.774 | 39.934 | 39.564 | 41.276 | 229.3 | 9:49.261 | | | | | |
| 73 | 3 | 1:41.280 | 31.858 | 32.302 | 37.120 | 266.0 | 2:31:40.405 | 5 | 1 | 1:55.212 | 39.280 | 36.537 | 39.395 | 242.2 | 11:44.473 | | | | | |
| 74 | 3 | 1:42.126 | 31.855 | 33.018 | 37.253 | 266.7 | 2:33:22.531 | 6 | 1 | 1:54.962 | 37.399 | 38.140 | 39.423 | 262.1 | 13:39.435 | | | | | |
| 75 | 3 | 1:42.055 | 31.730 | 32.369 | 37.956 | 266.0 | 2:35:04.586 | 7 | 1 | 1:46.239 | 34.522 | 34.652 | 37.065 | 257.1 | 15:25.674 | | | | | |
| 76 | 3 | 1:40.974 | 31.500 | 32.469 | 37.005 | 270.0 | 2:36:45.560 | 8 | 1 | 1:47.807 | 34.822 | 34.770 | 38.215 | 251.7 | 17:13.481 | | | | | |
| 77 | 3 | 1:43.171 | 32.949 | 32.231 | 37.991 | 267.3 | 2:38:28.731 | 9 | 1 | 1:42.527 | 33.137 | 33.327 | 36.063 | 274.8 | 18:56.008 | | | | | |
| 78 | 3 | 1:41.323 | 31.814 | 32.544 | 36.965 | 268.0 | 2:40:10.054 | 10 | 1 | 1:40.998 | 32.348 | 33.003 | 35.647 | 279.1 | 20:37.006 | | | | | |
| 79 | 3 | 1:40.133 | 31.557 | 31.885 | 36.691 | 268.0 | 2:41:50.187 | 11 | 1 | 1:42.880 | 32.588 | 32.708 | 37.584 | 281.2 | 22:19.886 | | | | | |
| 80 | 3 | 1:41.460 | 31.446 | 33.141 | 36.873 | 268.7 | 2:43:31.647 | 12 | 1 | 1:41.640 | 33.569 | 32.884 | 35.187 | 259.0 | 24:01.526 | | | | | |
| 81 | 3 | 1:40.691 | 31.414 | 32.114 | 37.163 | 270.0 | 2:45:12.338 | 13 | 1 | 1:42.290 | 30.980 | 33.253 | 38.057 | 279.8 | 25:43.816 | | | | | |
| 82 | 3 | 1:39.992 | 31.451 | 32.018 | 36.523 | 268.0 | 2:46:52.330 | 14 | 1 | 1:40.141 | 31.301 | 33.221 | 35.619 | 274.8 | 27:23.957 | | | | | |
| 83 | 3 | 1:41.097 | 31.476 | 33.081 | 36.540 | 270.0 | 2:48:33.427 | 15 | 1 | 1:40.120 | 31.108 | 32.303 | 36.709 | 280.5 | 29:04.077 | | | | | |
| 84 | 3 | 1:42.575 | 31.932 | 32.636 | 38.007 | 271.4 | 2:50:16.002 | 16 | 1 | 2:19.365 | 31.249 | 34.448 | 1:13.668 | 281.2 | 31:23.442 | | | | | |
| 85 | 3 | 2:46.226 | 32.437 | 1:00.363 | 1:13.426 | 266.7 | 2:53:02.228 | 17 | 1 | 3:25.760 | 1:11.722 | 1:00.622 | 1:13.416 | | 34:49.202 | | | | | |
| 86 | 3 | 3:30.225 | B 1:12.704 | 1:01.648 | 1:15.873 | | 2:56:32.453 | 18 | 1 | 3:27.614 | 1:12.399 | 1:01.070 | 1:14.145 | | 38:16.816 | | | | | |
| 87 | 2 | 3:54.473 | 2:26.381 | 41.258 | 46.834 | | 3:00:26.926 | 19 | 1 | 3:28.046 | 1:12.711 | 1:01.085 | 1:14.250 | | 41:44.862 | | | | | |
| 88 | 2 | 2:58.348 | 59.638 | 1:03.053 | 55.657 | 189.8 | 3:03:25.274 | | | | | | | | | | | | | |



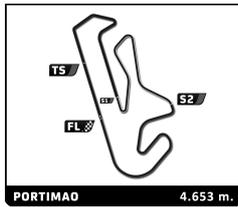


EUROPEAN LE MANS SERIES
4 Hours of Portimao
Race

Sector Analysis

| | | | | | | | | | | | Lap under Red Flag | | Invalidated Lap | | Personal Best | | Session Best | | B Crossing the pit lane | |
|-----|---|----------|------------|----------|----------|--------|-------------|-----|---|----------|--------------------|----------|-----------------|--------|---------------|--|--------------|--|-------------------------|--|
| Lap | D | Time | Sector 1 | Sector 2 | Sector 3 | T. Spd | Elapsed | Lap | D | Time | Sector 1 | Sector 2 | Sector 3 | T. Spd | Elapsed | | | | | |
| 20 | 1 | 1:48.181 | 39.995 | 33.138 | 35.048 | 216.9 | 43:33.043 | 73 | 3 | 2:33.230 | 1:12.831 | 41.439 | 38.960 | | 2:24:04.861 | | | | | |
| 21 | 1 | 1:37.117 | 30.906 | 31.629 | 34.582 | 281.2 | 45:10.160 | 74 | 3 | 1:45.737 | 32.249 | 34.142 | 39.346 | 276.2 | 2:25:50.598 | | | | | |
| 22 | 1 | 1:37.373 | 30.520 | 31.476 | 35.377 | 282.7 | 46:47.533 | 75 | 3 | 1:46.987 | 33.220 | 33.903 | 39.864 | 273.4 | 2:27:37.585 | | | | | |
| 23 | 1 | 1:38.599 | 31.948 | 31.006 | 35.645 | 285.7 | 48:26.132 | 76 | 3 | 1:48.709 | 33.523 | 34.935 | 40.251 | 273.4 | 2:29:26.294 | | | | | |
| 24 | 1 | 1:38.443 | 31.727 | 31.552 | 35.164 | 286.5 | 50:04.575 | 77 | 3 | 1:55.537 | B 33.340 | 36.287 | 45.910 | 276.2 | 2:31:21.831 | | | | | |
| 25 | 1 | 1:36.778 | 31.003 | 31.362 | 34.413 | 287.2 | 51:41.353 | 78 | 3 | 2:35.161 | 1:28.190 | 31.781 | 35.190 | | 2:33:56.992 | | | | | |
| 26 | 1 | 1:35.584 | 29.922 | 30.927 | 34.735 | 284.2 | 53:16.937 | 79 | 3 | 1:36.247 | 29.806 | 31.308 | 35.133 | 283.5 | 2:35:33.239 | | | | | |
| 27 | 1 | 1:35.552 | 29.765 | 31.059 | 34.728 | 285.0 | 54:52.489 | 80 | 3 | 1:35.751 | 30.082 | 30.807 | 34.862 | 282.7 | 2:37:08.990 | | | | | |
| 28 | 1 | 1:44.082 | B 31.527 | 31.718 | 40.837 | 287.2 | 56:36.571 | 81 | 3 | 1:35.152 | 29.657 | 30.698 | 34.797 | 282.7 | 2:38:44.142 | | | | | |
| 29 | 2 | 2:56.371 | 1:50.015 | 30.672 | 35.684 | | 59:32.942 | 82 | 3 | 1:34.650 | 29.552 | 30.516 | 34.582 | 285.0 | 2:40:18.792 | | | | | |
| 30 | 2 | 1:35.416 | 29.650 | 30.875 | 34.891 | 284.2 | 1:01:08.358 | 83 | 3 | 1:34.638 | 29.649 | 30.375 | 34.614 | 282.7 | 2:41:53.430 | | | | | |
| 31 | 2 | 1:36.213 | 29.960 | 31.010 | 35.243 | 282.7 | 1:02:44.571 | 84 | 3 | 1:35.723 | 29.516 | 31.118 | 35.089 | 285.0 | 2:43:29.153 | | | | | |
| 32 | 2 | 1:34.738 | 29.414 | 30.655 | 34.669 | 282.0 | 1:04:19.309 | 85 | 3 | 1:35.492 | 30.246 | 30.653 | 34.593 | 287.2 | 2:45:04.645 | | | | | |
| 33 | 2 | 1:34.848 | 30.036 | 30.250 | 34.562 | 282.7 | 1:05:54.157 | 86 | 3 | 1:35.314 | 30.250 | 30.683 | 34.381 | 286.5 | 2:46:39.959 | | | | | |
| 34 | 2 | 1:35.213 | 29.472 | 31.176 | 34.565 | 280.5 | 1:07:29.370 | 87 | 3 | 1:35.611 | 29.932 | 30.589 | 35.090 | 287.2 | 2:48:15.570 | | | | | |
| 35 | 2 | 1:33.586 | 29.226 | 30.285 | 34.075 | 282.7 | 1:09:02.956 | 88 | 3 | 1:36.181 | 29.872 | 31.823 | 34.486 | 287.2 | 2:49:51.751 | | | | | |
| 36 | 2 | 1:34.022 | 29.386 | 30.430 | 34.206 | 282.0 | 1:10:36.978 | 89 | 3 | 2:16.371 | 29.670 | 33.531 | 1:13.170 | 286.5 | 2:52:08.122 | | | | | |
| 37 | 2 | 1:34.692 | 29.276 | 30.448 | 34.968 | 283.5 | 1:12:11.670 | 90 | 3 | 3:29.107 | B 1:12.068 | 1:01.308 | 1:15.731 | | 2:55:37.229 | | | | | |
| 38 | 2 | 1:33.897 | 29.294 | 30.442 | 34.161 | 285.0 | 1:13:45.567 | 91 | 3 | 3:28.639 | 1:56.050 | 45.098 | 47.491 | | 2:59:05.868 | | | | | |
| 39 | 2 | 1:34.196 | 29.206 | 30.459 | 34.531 | 285.7 | 1:15:19.763 | 92 | 3 | 2:34.872 | 40.398 | 40.767 | 1:13.707 | 263.4 | 3:01:40.740 | | | | | |
| 40 | 2 | 1:35.505 | 29.916 | 30.642 | 34.947 | 285.7 | 1:16:55.268 | 93 | 3 | 2:41.879 | 1:13.945 | 42.144 | 45.790 | | 3:04:22.619 | | | | | |
| 41 | 2 | 1:35.363 | 29.816 | 30.752 | 34.795 | 284.2 | 1:18:30.631 | 94 | 3 | 2:04.198 | 38.553 | 39.746 | 45.899 | 264.7 | 3:06:26.817 | | | | | |
| 42 | 2 | 1:34.931 | 29.381 | 30.398 | 35.152 | 284.2 | 1:20:05.562 | 95 | 3 | 1:59.760 | 37.439 | 38.508 | 43.813 | 266.0 | 3:08:26.577 | | | | | |
| 43 | 2 | 1:34.958 | 29.429 | 30.823 | 34.706 | 281.2 | 1:21:40.520 | 96 | 3 | 1:58.724 | 38.194 | 40.385 | 40.145 | 267.3 | 3:10:25.301 | | | | | |
| 44 | 2 | 1:53.851 | 29.367 | 30.606 | 53.878 | 285.7 | 1:23:34.371 | 97 | 3 | 1:46.785 | 34.723 | 34.952 | 37.110 | 273.4 | 3:12:12.086 | | | | | |
| 45 | 2 | 3:26.812 | B 1:11.722 | 1:00.410 | 1:14.680 | | 1:27:01.183 | 98 | 3 | 1:42.630 | 32.396 | 33.831 | 36.403 | 276.9 | 3:13:54.716 | | | | | |
| 46 | 2 | 3:43.998 | 1:58.692 | 1:01.067 | 44.239 | | 1:30:45.181 | 99 | 3 | 1:38.915 | 31.685 | 31.782 | 35.448 | 279.1 | 3:15:33.631 | | | | | |
| 47 | 2 | 1:35.763 | 30.619 | 30.612 | 34.532 | 277.6 | 1:32:20.944 | 100 | 3 | 1:37.905 | 30.274 | 30.860 | 36.771 | 280.5 | 3:17:11.536 | | | | | |
| 48 | 2 | 1:34.991 | 29.432 | 30.692 | 34.867 | 281.2 | 1:33:55.935 | 101 | 3 | 1:35.640 | 30.195 | 30.729 | 34.716 | 276.9 | 3:18:47.176 | | | | | |
| 49 | 2 | 1:35.055 | 29.573 | 31.135 | 34.347 | 281.2 | 1:35:30.990 | 102 | 3 | 1:35.795 | 29.844 | 31.302 | 34.649 | 281.2 | 3:20:22.971 | | | | | |
| 50 | 2 | 1:34.111 | 29.402 | 30.434 | 34.275 | 284.2 | 1:37:05.101 | 103 | 3 | 1:33.866 | 29.526 | 30.131 | 34.209 | 280.5 | 3:21:56.837 | | | | | |
| 51 | 2 | 1:35.171 | 29.655 | 30.690 | 34.826 | 284.2 | 1:38:40.272 | 104 | 3 | 1:34.349 | 29.484 | 30.142 | 34.723 | 284.2 | 3:23:31.186 | | | | | |
| 52 | 2 | 1:34.829 | 29.721 | 30.488 | 34.620 | 285.0 | 1:40:15.101 | 105 | 3 | 1:37.846 | 30.313 | 31.943 | 35.590 | 280.5 | 3:25:09.032 | | | | | |
| 53 | 2 | 1:33.793 | 29.317 | 30.288 | 34.188 | 284.2 | 1:41:48.894 | 106 | 3 | 1:38.272 | 30.786 | 32.111 | 35.375 | 278.4 | 3:26:47.304 | | | | | |
| 54 | 2 | 1:35.115 | 29.417 | 30.516 | 35.182 | 284.2 | 1:43:24.009 | 107 | 3 | 1:37.017 | 30.509 | 31.253 | 35.255 | 279.8 | 3:28:24.321 | | | | | |
| 55 | 2 | 1:35.259 | 29.848 | 30.571 | 34.840 | 281.2 | 1:44:59.268 | 108 | 3 | 1:34.484 | 29.575 | 30.588 | 34.321 | 282.0 | 3:29:58.805 | | | | | |
| 56 | 2 | 1:36.161 | 30.948 | 30.604 | 34.609 | 287.2 | 1:46:35.429 | 109 | 3 | 1:34.142 | 30.232 | 29.740 | 34.170 | 283.5 | 3:31:32.947 | | | | | |
| 57 | 2 | 1:34.708 | 29.695 | 30.559 | 34.454 | 286.5 | 1:48:10.137 | 110 | 3 | 1:33.624 | 29.187 | 30.010 | 34.427 | 282.0 | 3:33:06.571 | | | | | |
| 58 | 2 | 1:34.440 | 29.700 | 30.473 | 34.267 | 287.2 | 1:49:44.577 | 111 | 3 | 1:33.752 | 29.347 | 29.985 | 34.420 | 282.0 | 3:34:40.323 | | | | | |
| 59 | 2 | 1:34.290 | 29.286 | 30.280 | 34.724 | 283.5 | 1:51:18.867 | 112 | 3 | 1:35.099 | 29.560 | 30.385 | 35.154 | 284.2 | 3:36:15.422 | | | | | |
| 60 | 2 | 1:34.949 | 29.500 | 30.484 | 34.965 | 284.2 | 1:52:53.816 | 113 | 3 | 1:34.378 | 29.308 | 30.885 | 34.185 | 285.0 | 3:37:49.800 | | | | | |
| 61 | 2 | 1:35.278 | 29.586 | 30.929 | 34.763 | 284.2 | 1:54:29.094 | 114 | 3 | 1:34.070 | 29.255 | 30.161 | 34.654 | 282.7 | 3:39:23.870 | | | | | |
| 62 | 2 | 1:33.659 | 29.408 | 30.234 | 34.017 | 285.7 | 1:56:02.753 | 115 | 3 | 1:40.030 | B 29.980 | 29.988 | 40.062 | 284.2 | 3:41:03.900 | | | | | |
| 63 | 2 | 1:33.986 | 29.192 | 30.180 | 34.614 | 282.7 | 1:57:36.739 | 116 | 1 | 2:32.866 | 1:26.429 | 31.509 | 34.928 | | 3:43:36.766 | | | | | |
| 64 | 2 | 1:35.259 | 29.561 | 30.450 | 35.248 | 283.5 | 1:59:11.998 | 117 | 1 | 1:39.350 | 32.770 | 31.632 | 34.948 | 278.4 | 3:45:16.116 | | | | | |
| 65 | 2 | 1:40.751 | 30.086 | 32.993 | 37.672 | 282.0 | 2:00:52.749 | 118 | 1 | 1:35.970 | 30.039 | 31.095 | 34.836 | 282.7 | 3:46:52.086 | | | | | |
| 66 | 2 | 1:40.041 | 32.051 | 32.413 | 35.577 | 282.0 | 2:02:32.790 | 119 | 1 | 1:36.552 | 30.329 | 31.257 | 34.966 | 283.5 | 3:48:28.638 | | | | | |
| 67 | 2 | 1:45.657 | 32.240 | 32.559 | 40.858 | 283.5 | 2:04:18.447 | 120 | 1 | 3:28.945 | 30.336 | 45.301 | 1:13.308 | 282.7 | 3:50:57.583 | | | | | |
| 68 | 2 | 2:08.520 | 34.242 | 36.311 | 57.967 | 274.1 | 2:06:26.967 | 121 | 1 | 3:25.259 | 1:11.742 | 1:00.272 | 1:13.245 | | 3:54:22.842 | | | | | |
| 69 | 2 | 3:31.892 | B 1:12.523 | 1:02.505 | 1:16.864 | | 2:09:58.859 | 122 | 1 | 3:03.633 | 1:14.058 | 1:01.330 | 48.245 | | 3:57:26.475 | | | | | |
| 70 | 3 | 4:33.350 | 2:16.957 | 1:01.903 | 1:14.490 | | 2:14:32.209 | 123 | 1 | 1:38.876 | 31.801 | 32.031 | 35.044 | 277.6 | 3:59:05.351 | | | | | |
| 71 | 3 | 3:30.999 | 1:13.530 | 1:02.452 | 1:15.017 | | 2:18:03.208 | 124 | 1 | 1:39.533 | 30.941 | 31.372 | 37.220 | 278.4 | 4:00:44.884 | | | | | |
| 72 | 3 | 3:28.423 | 1:12.863 | 1:01.341 | 1:14.219 | | 2:21:31.631 | | | | | | | | | | | | | |



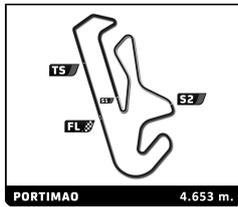


EUROPEAN LE MANS SERIES
4 Hours of Portimao
Race

Sector Analysis

| | | | | | | | | | | | Lap under Red Flag | | Invalidated Lap | | Personal Best | | Session Best | | B Crossing the pit lane | |
|-----------|----------------------|------------|-------------------|----------|----------|--------|-------------|-----|---|------------|--------------------|----------|-----------------|--------|---------------|--|--------------|--|-------------------------|--|
| Lap | D | Time | Sector 1 | Sector 2 | Sector 3 | T. Spd | Elapsed | Lap | D | Time | Sector 1 | Sector 2 | Sector 3 | T. Spd | Elapsed | | | | | |
| 30 | Duqueine Team | | Oreca 07 - Gibson | | | | | | | | | | | | | | | | | |
| | 1.Memo ROJAS | | 3.Rui ANDRADE | | | | | | | | | | | | | | | | | |
| | 2.Richard BRADLEY | | LMP2 | | | | | | | | | | | | | | | | | |
| 1 | 1 | 3:24.891 | 1:13.531 | 49.197 | 1:22.163 | | 3:24.891 | 51 | 2 | 1:35.478 | 29.928 | 30.781 | 34.769 | 283.5 | 1:37:59.518 | | | | | |
| 2 | 1 | 2:16.337 | 50.894 | 41.506 | 43.937 | 201.1 | 5:41.228 | 52 | 2 | 1:35.513 | 29.973 | 30.701 | 34.839 | 283.5 | 1:39:35.031 | | | | | |
| 3 | 1 | 1:59.752 | 39.958 | 38.999 | 40.795 | 269.3 | 7:40.980 | 53 | 2 | 1:35.085 | 29.720 | 30.571 | 34.794 | 283.5 | 1:41:10.116 | | | | | |
| 4 | 1 | 1:52.628 | 38.025 | 36.246 | 38.357 | 279.1 | 9:33.608 | 54 | 2 | 1:35.618 | 30.144 | 30.624 | 34.850 | 284.2 | 1:42:45.734 | | | | | |
| 5 | 1 | 1:48.770 | 37.004 | 34.440 | 37.326 | 274.8 | 11:22.378 | 55 | 2 | 1:36.704 | 29.981 | 31.632 | 35.091 | 284.2 | 1:44:22.438 | | | | | |
| 6 | 1 | 1:53.086 | 40.744 | 34.805 | 37.537 | 276.2 | 13:15.464 | 56 | 2 | 1:36.515 | 30.788 | 30.721 | 35.006 | 285.7 | 1:45:58.953 | | | | | |
| 7 | 1 | 1:43.561 | 33.103 | 33.225 | 37.233 | 276.9 | 14:59.025 | 57 | 2 | 1:36.696 | 30.905 | 30.810 | 34.981 | 282.7 | 1:47:35.649 | | | | | |
| 8 | 1 | 1:41.520 | 32.617 | 32.764 | 36.139 | 278.4 | 16:40.545 | 58 | 2 | 1:37.508 | 30.269 | 31.631 | 35.608 | 283.5 | 1:49:13.157 | | | | | |
| 9 | 1 | 1:41.471 | 32.151 | 33.406 | 35.914 | 280.5 | 18:22.016 | 59 | 2 | 1:35.902 | 30.013 | 30.849 | 35.040 | 279.8 | 1:50:49.059 | | | | | |
| 10 | 1 | 1:43.126 | 33.823 | 33.174 | 36.129 | 280.5 | 20:05.142 | 60 | 2 | 1:36.308 | 29.900 | 31.012 | 35.396 | 282.0 | 1:52:25.367 | | | | | |
| 11 | 1 | 1:39.415 | 31.549 | 32.474 | 35.392 | 279.8 | 21:44.557 | 61 | 2 | 1:35.470 | 29.956 | 30.694 | 34.820 | 281.2 | 1:54:00.837 | | | | | |
| 12 | 1 | 1:39.433 | 32.019 | 31.673 | 35.741 | 279.1 | 23:23.990 | 62 | 2 | 1:35.435 | 29.949 | 30.698 | 34.788 | 283.5 | 1:55:36.272 | | | | | |
| 13 | 1 | 1:41.805 | 33.829 | 32.735 | 35.241 | 279.1 | 25:05.795 | 63 | 2 | 1:36.852 | 29.777 | 30.641 | 36.434 | 283.5 | 1:57:13.124 | | | | | |
| 14 | 1 | 1:38.108 | 30.754 | 31.473 | 35.881 | 281.2 | 26:43.903 | 64 | 2 | 1:37.705 | 30.613 | 30.873 | 36.219 | 278.4 | 1:58:50.829 | | | | | |
| 15 | 1 | 1:38.572 | 31.273 | 31.592 | 35.707 | 281.2 | 28:22.475 | 65 | 2 | 1:39.140 | 30.399 | 31.685 | 37.056 | 281.2 | 2:00:29.969 | | | | | |
| 16 | 1 | 1:41.720 | 31.508 | 31.827 | 38.385 | 284.2 | 30:04.195 | 66 | 2 | 1:41.917 | 32.560 | 32.600 | 36.757 | 279.8 | 2:02:11.886 | | | | | |
| 17 | 1 | 3:29.883 B | 1:12.645 | 1:00.840 | 1:16.398 | | 33:34.078 | 67 | 2 | 1:44.287 | 31.020 | 32.961 | 40.306 | 281.2 | 2:03:56.173 | | | | | |
| 18 | 1 | 4:02.325 | 1:47.146 | 1:00.152 | 1:15.027 | | 37:36.403 | 68 | 2 | 1:59.365 B | 33.561 | 34.480 | 51.324 | 276.9 | 2:05:55.538 | | | | | |
| 19 | 1 | 3:27.202 | 1:12.617 | 1:00.771 | 1:13.814 | | 41:03.605 | 69 | 2 | 4:38.529 | 2:21.357 | 1:01.934 | 1:15.238 | | 2:10:34.067 | | | | | |
| 20 | 1 | 2:09.002 | 1:00.221 | 32.791 | 35.990 | | 43:12.607 | 70 | 2 | 3:30.642 | 1:13.225 | 1:02.120 | 1:15.297 | | 2:14:04.709 | | | | | |
| 21 | 1 | 1:37.294 | 30.513 | 31.246 | 35.535 | 282.0 | 44:49.901 | 71 | 2 | 3:29.740 | 1:13.136 | 1:01.416 | 1:15.188 | | 2:17:34.449 | | | | | |
| 22 | 1 | 1:36.924 | 30.275 | 31.360 | 35.289 | 282.0 | 46:26.825 | 72 | 2 | 3:28.817 | 1:12.563 | 1:01.319 | 1:14.935 | | 2:21:03.266 | | | | | |
| 23 | 1 | 1:36.242 | 30.188 | 31.475 | 34.579 | 283.5 | 48:03.067 | 73 | 2 | 2:45.946 | 1:12.418 | 54.422 | 39.106 | | 2:23:49.212 | | | | | |
| 24 | 1 | 1:35.637 | 30.015 | 30.933 | 34.689 | 285.0 | 49:38.704 | 74 | 2 | 1:46.549 | 33.164 | 34.686 | 38.699 | 274.8 | 2:25:35.761 | | | | | |
| 25 | 1 | 1:37.621 | 31.388 | 31.078 | 35.155 | 287.2 | 51:16.325 | 75 | 2 | 1:49.976 | 34.011 | 34.496 | 41.469 | 275.5 | 2:27:25.737 | | | | | |
| 26 | 1 | 1:36.798 | 30.035 | 31.302 | 35.461 | 284.2 | 52:53.123 | 76 | 2 | 1:51.538 | 34.656 | 35.941 | 40.941 | 272.0 | 2:29:17.275 | | | | | |
| 27 | 1 | 1:35.310 | 30.029 | 30.580 | 34.701 | 283.5 | 54:28.433 | 77 | 2 | 1:59.205 B | 35.107 | 35.797 | 48.301 | 276.2 | 2:31:16.480 | | | | | |
| 28 | 1 | 1:34.970 | 29.850 | 30.589 | 34.531 | 285.0 | 56:03.403 | 78 | 3 | 2:43.071 | 1:33.402 | 33.567 | 36.102 | | 2:33:59.551 | | | | | |
| 29 | 1 | 1:37.233 | 29.998 | 31.925 | 35.310 | 285.0 | 57:40.636 | 79 | 3 | 1:38.293 | 30.773 | 31.718 | 35.802 | 282.0 | 2:35:37.844 | | | | | |
| 30 | 1 | 1:36.001 | 30.417 | 30.906 | 34.678 | 284.2 | 59:16.637 | 80 | 3 | 1:37.942 | 30.439 | 31.196 | 36.307 | 281.2 | 2:37:15.786 | | | | | |
| 31 | 1 | 1:35.911 | 30.246 | 30.953 | 34.712 | 284.2 | 1:00:52.548 | 81 | 3 | 1:36.995 | 30.329 | 31.024 | 35.642 | 282.7 | 2:38:52.781 | | | | | |
| 32 | 1 | 1:36.063 | 30.740 | 30.732 | 34.991 | 285.7 | 1:02:28.611 | 82 | 3 | 1:37.349 | 31.433 | 31.107 | 34.809 | 285.0 | 2:40:30.130 | | | | | |
| 33 | 1 | 1:35.602 | 29.954 | 30.907 | 34.741 | 285.0 | 1:04:04.213 | 83 | 3 | 1:36.278 | 30.087 | 31.230 | 34.961 | 285.0 | 2:42:06.408 | | | | | |
| 34 | 1 | 1:35.879 | 30.653 | 30.661 | 34.565 | 284.2 | 1:05:40.092 | 84 | 3 | 1:36.089 | 30.619 | 30.750 | 34.720 | 287.2 | 2:43:42.497 | | | | | |
| 35 | 1 | 1:35.123 | 29.880 | 30.801 | 34.442 | 283.5 | 1:07:15.215 | 85 | 3 | 1:35.253 | 30.051 | 30.551 | 34.651 | 285.0 | 2:45:17.750 | | | | | |
| 36 | 1 | 1:34.677 | 29.672 | 30.449 | 34.556 | 284.2 | 1:08:49.892 | 86 | 3 | 1:36.072 | 30.197 | 31.000 | 34.875 | 285.7 | 2:46:53.822 | | | | | |
| 37 | 1 | 1:36.681 | 30.125 | 31.016 | 35.540 | 284.2 | 1:10:26.573 | 87 | 3 | 1:36.668 | 30.154 | 31.586 | 34.928 | 286.5 | 2:48:30.490 | | | | | |
| 38 | 1 | 1:35.253 | 29.821 | 30.838 | 34.594 | 284.2 | 1:12:01.826 | 88 | 3 | 1:35.894 | 29.899 | 31.011 | 34.984 | 285.7 | 2:50:06.384 | | | | | |
| 39 | 1 | 1:36.517 | 29.902 | 31.701 | 34.914 | 285.0 | 1:13:38.343 | 89 | 3 | 2:37.400 | 30.013 | 52.193 | 1:15.194 | 285.7 | 2:52:43.784 | | | | | |
| 40 | 1 | 1:35.802 | 30.134 | 30.712 | 34.956 | 283.5 | 1:15:14.145 | 90 | 3 | 3:26.027 B | 1:11.520 | 59.977 | 1:14.530 | | 2:56:09.811 | | | | | |
| 41 | 1 | 1:35.573 | 29.915 | 30.846 | 34.812 | 285.0 | 1:16:49.718 | 91 | 3 | 3:07.673 | 1:41.674 | 39.758 | 46.241 | | 2:59:17.484 | | | | | |
| 42 | 1 | 1:34.539 | 29.715 | 30.280 | 34.544 | 283.5 | 1:18:24.257 | 92 | 3 | 2:32.473 | 38.608 | 40.645 | 1:13.220 | 262.1 | 3:01:49.957 | | | | | |
| 43 | 1 | 1:43.620 B | 30.323 | 31.421 | 41.876 | 285.0 | 1:20:07.877 | 93 | 3 | 2:37.457 | 1:11.351 | 40.532 | 45.574 | | 3:04:27.414 | | | | | |
| 44 | 2 | 2:39.754 | 1:33.737 | 31.072 | 34.945 | | 1:22:47.631 | 94 | 3 | 2:10.673 | 38.589 | 47.038 | 45.046 | 271.4 | 3:06:38.087 | | | | | |
| 45 | 2 | 3:00.167 | 44.955 | 1:00.901 | 1:14.311 | 284.2 | 1:25:47.798 | 95 | 3 | 1:59.253 | 37.795 | 38.455 | 43.003 | 269.3 | 3:08:37.340 | | | | | |
| 46 | 2 | 3:27.100 | 1:12.469 | 1:00.499 | 1:14.132 | | 1:29:14.898 | 96 | 3 | 1:56.257 | 37.483 | 37.258 | 41.516 | 270.7 | 3:10:33.597 | | | | | |
| 47 | 2 | 2:16.284 | 1:07.986 | 32.596 | 35.702 | | 1:31:31.182 | 97 | 3 | 2:12.659 | 53.651 | 37.321 | 41.687 | 276.2 | 3:12:46.256 | | | | | |
| 48 | 2 | 1:39.824 | 32.576 | 31.866 | 35.382 | 282.7 | 1:33:11.006 | 98 | 3 | 1:47.367 | 34.107 | 36.323 | 36.937 | 276.2 | 3:14:33.623 | | | | | |
| 49 | 2 | 1:36.916 | 30.194 | 31.860 | 34.862 | 282.7 | 1:34:47.922 | 99 | 3 | 1:40.180 | 32.172 | 32.318 | 35.690 | 279.8 | 3:16:13.803 | | | | | |
| 50 | 2 | 1:36.118 | 30.209 | 30.960 | 34.949 | 283.5 | 1:36:24.040 | 100 | 3 | 1:40.783 | 30.866 | 31.945 | 37.972 | 281.2 | 3:17:54.586 | | | | | |
| | | | | | | | | 101 | 3 | 1:44.042 | 32.889 | 34.148 | 37.005 | 281.2 | 3:19:38.628 | | | | | |
| | | | | | | | | 102 | 3 | 1:36.316 | 30.364 | 30.873 | 35.079 | 281.2 | 3:21:14.944 | | | | | |
| | | | | | | | | 103 | 3 | 1:36.850 | 29.953 | 30.636 | 36.261 | 282.0 | 3:22:51.794 | | | | | |



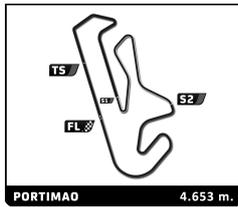


EUROPEAN LE MANS SERIES
4 Hours of Portimao
Race

Sector Analysis

| | | | | | | | | | | | | | | Lap under Red Flag | Invalidated Lap | Personal Best | Session Best | B Crossing the pit lane | |
|-----------|------------------------|-------------------|-----------------------|---------------|---------------|--------|-------------|-----|---|-------------------|---------------|---------------|---------------|--------------------|-----------------|---------------|--------------|-------------------------|--|
| Lap | D | Time | Sector 1 | Sector 2 | Sector 3 | T. Spd | Elapsed | Lap | D | Time | Sector 1 | Sector 2 | Sector 3 | T. Spd | Elapsed | | | | |
| 104 | 3 | 1:37.144 | 30.263 | 31.332 | 35.549 | 278.4 | 3:24:28.938 | 30 | 3 | 1:34.158 | 29.552 | 30.262 | 34.344 | 284.2 | 57:54.713 | | | | |
| 105 | 3 | 1:38.840 | 30.959 | 32.514 | 35.367 | 281.2 | 3:26:07.778 | 31 | 3 | 1:34.108 | 29.491 | 30.049 | 34.568 | 285.7 | 59:28.821 | | | | |
| 106 | 3 | 1:36.765 | 30.931 | 30.910 | 34.924 | 281.2 | 3:27:44.543 | 32 | 3 | 1:35.745 | 29.976 | 30.581 | 35.188 | 285.7 | 1:01:04.566 | | | | |
| 107 | 3 | 1:36.619 | 30.287 | 30.972 | 35.360 | 282.0 | 3:29:21.162 | 33 | 3 | 1:35.524 | 30.314 | 30.266 | 34.944 | 283.5 | 1:02:40.090 | | | | |
| 108 | 3 | 1:34.873 | 29.947 | 30.403 | 34.523 | 282.7 | 3:30:56.035 | 34 | 3 | 1:35.517 | 30.004 | 30.354 | 35.159 | 285.0 | 1:04:15.607 | | | | |
| 109 | 3 | 1:36.550 | 29.822 | 30.316 | 36.412 | 284.2 | 3:32:32.585 | 35 | 3 | 1:34.650 | 29.394 | 30.397 | 34.859 | 284.2 | 1:05:50.257 | | | | |
| 110 | 3 | 1:37.457 | 31.369 | 31.113 | 34.975 | 277.6 | 3:34:10.042 | 36 | 3 | 1:34.011 | 29.602 | 30.136 | 34.273 | 282.7 | 1:07:24.268 | | | | |
| 111 | 3 | 1:36.673 | 30.186 | 30.928 | 35.559 | 279.8 | 3:35:46.715 | 37 | 3 | 1:33.731 | 29.366 | 30.119 | 34.246 | 284.2 | 1:08:57.999 | | | | |
| 112 | 3 | 1:34.464 | 29.765 | 30.225 | 34.474 | 283.5 | 3:37:21.179 | 38 | 3 | 1:33.769 | 29.380 | 30.009 | 34.380 | 284.2 | 1:10:31.768 | | | | |
| 113 | 3 | 1:34.941 | 29.655 | 30.102 | 35.184 | 283.5 | 3:38:56.120 | 39 | 3 | 1:35.323 | 29.703 | 30.976 | 34.644 | 286.5 | 1:12:07.091 | | | | |
| 114 | 3 | 1:35.053 | 29.756 | 30.251 | 35.046 | 281.2 | 3:40:31.173 | 40 | 3 | 1:34.908 | 29.386 | 30.070 | 35.452 | 285.0 | 1:13:41.999 | | | | |
| 115 | 3 | 1:35.470 | 29.653 | 30.790 | 35.027 | 285.0 | 3:42:06.643 | 41 | 3 | 1:35.505 | 29.594 | 30.762 | 35.149 | 286.5 | 1:15:17.504 | | | | |
| 116 | 3 | 1:40.210 B | 29.768 | 30.248 | 40.194 | 281.2 | 3:43:46.853 | 42 | 3 | 1:35.658 | 29.720 | 30.650 | 35.288 | 288.8 | 1:16:53.162 | | | | |
| 117 | 3 | 2:21.110 | 1:16.103 | 30.450 | 34.557 | | 3:46:07.963 | 43 | 3 | 1:41.371 B | 29.938 | 30.582 | 40.851 | 287.2 | 1:18:34.533 | | | | |
| 118 | 3 | 1:34.233 | 29.730 | 30.203 | 34.300 | 282.7 | 3:47:42.196 | 44 | 2 | 2:51.486 | 1:45.828 | 30.744 | 34.914 | | 1:21:26.019 | | | | |
| 119 | 3 | 1:34.883 | 30.447 | 30.071 | 34.365 | 285.7 | 3:49:17.079 | 45 | 2 | 1:34.583 | 29.600 | 30.500 | 34.483 | 282.7 | 1:23:00.602 | | | | |
| 120 | 3 | 3:23.501 | 1:08.491 | 1:00.702 | 1:14.308 | | 3:52:40.580 | 46 | 2 | 3:16.761 | 1:02.129 | 1:00.705 | 1:13.927 | | 1:26:17.363 | | | | |
| 121 | 3 | 3:27.736 | 1:12.583 | 1:01.041 | 1:14.112 | | 3:56:08.316 | 47 | 2 | 3:27.196 | 1:12.017 | 1:00.970 | 1:14.209 | | 1:29:44.559 | | | | |
| 122 | 3 | 2:09.187 | 1:02.474 | 31.990 | 34.723 | | 3:58:17.503 | 48 | 2 | 2:00.605 | 53.907 | 31.635 | 35.063 | | 1:31:45.164 | | | | |
| 123 | 3 | 1:34.108 | 29.593 | 30.154 | 34.361 | 281.2 | 3:59:51.611 | 49 | 2 | 1:34.633 | 29.929 | 30.540 | 34.164 | 279.8 | 1:33:19.797 | | | | |
| 124 | 3 | 1:34.011 | 29.468 | 30.169 | 34.374 | 282.7 | 4:01:25.622 | 50 | 2 | 1:34.251 | 29.746 | 30.199 | 34.306 | 284.2 | 1:34:54.048 | | | | |
| 31 | TDS Racing x Vaillante | | Oreca 07 - Gibson | | | | | | | | | | | | | | | | |
| | 1.Philippe CIMADOMO | | 3.Tijmen VAN DER HELM | | LMP2 P/A | | | | | | | | | | | | | | |
| | 2.Mathias BECHE | | | | | | | | | | | | | | | | | | |
| 1 | 3 | 3:23.058 | 1:03.634 | 50.699 | 1:28.725 | | 3:23.058 | 51 | 2 | 1:34.306 | 29.397 | 30.451 | 34.458 | 285.7 | 1:36:28.354 | | | | |
| 2 | 3 | 2:14.896 | 48.987 | 41.610 | 44.299 | 189.1 | 5:37.954 | 52 | 2 | 1:34.717 | 30.180 | 30.266 | 34.271 | 286.5 | 1:38:03.071 | | | | |
| 3 | 3 | 1:57.504 | 39.494 | 38.397 | 39.613 | 243.8 | 7:35.458 | 53 | 2 | 1:34.192 | 29.403 | 30.330 | 34.459 | 284.2 | 1:39:37.263 | | | | |
| 4 | 3 | 1:50.173 | 37.434 | 35.365 | 37.374 | 272.7 | 9:25.631 | 54 | 2 | 1:34.272 | 29.480 | 30.355 | 34.437 | 285.0 | 1:41:11.535 | | | | |
| 5 | 3 | 1:45.990 | 35.332 | 34.244 | 36.414 | 277.6 | 11:11.621 | 55 | 2 | 1:34.857 | 29.705 | 30.637 | 34.515 | 285.7 | 1:42:46.392 | | | | |
| 6 | 3 | 1:43.023 | 34.300 | 32.778 | 35.945 | 281.2 | 12:54.644 | 56 | 2 | 1:34.994 | 29.635 | 30.856 | 34.503 | 287.2 | 1:44:21.386 | | | | |
| 7 | 3 | 1:41.331 | 32.926 | 32.249 | 36.156 | 283.5 | 14:35.975 | 57 | 2 | 1:35.054 | 29.628 | 30.333 | 35.093 | 284.2 | 1:45:56.440 | | | | |
| 8 | 3 | 1:38.446 | 31.600 | 31.326 | 35.520 | 280.5 | 16:14.421 | 58 | 2 | 1:35.233 | 29.584 | 30.803 | 34.846 | 284.2 | 1:47:31.673 | | | | |
| 9 | 3 | 1:38.437 | 30.918 | 32.358 | 35.161 | 280.5 | 17:52.858 | 59 | 2 | 1:34.562 | 29.575 | 30.267 | 34.720 | 284.2 | 1:49:06.235 | | | | |
| 10 | 3 | 1:36.746 | 30.462 | 30.811 | 35.473 | 282.0 | 19:29.604 | 60 | 2 | 1:35.487 | 29.680 | 30.867 | 34.940 | 286.5 | 1:50:41.722 | | | | |
| 11 | 3 | 1:37.318 | 31.907 | 30.440 | 34.971 | 284.2 | 21:06.922 | 61 | 2 | 1:33.783 | 29.319 | 30.250 | 34.214 | 285.0 | 1:52:15.505 | | | | |
| 12 | 3 | 1:35.217 | 29.884 | 30.737 | 34.596 | 281.2 | 22:42.139 | 62 | 2 | 1:34.917 | 30.085 | 30.261 | 34.571 | 284.2 | 1:53:50.422 | | | | |
| 13 | 3 | 1:35.087 | 29.891 | 30.655 | 34.541 | 282.0 | 24:17.226 | 63 | 2 | 1:35.188 | 29.417 | 30.440 | 35.331 | 283.5 | 1:55:25.610 | | | | |
| 14 | 3 | 1:36.754 | 31.211 | 30.987 | 34.556 | 284.2 | 25:53.980 | 64 | 2 | 1:34.219 | 29.542 | 30.484 | 34.193 | 282.0 | 1:56:59.829 | | | | |
| 15 | 3 | 1:35.097 | 29.613 | 30.548 | 34.936 | 282.7 | 27:29.077 | 65 | 2 | 1:34.524 | 29.317 | 30.255 | 34.952 | 284.2 | 1:58:34.353 | | | | |
| 16 | 3 | 1:35.540 | 29.460 | 30.264 | 35.816 | 284.2 | 29:04.617 | 66 | 2 | 1:37.945 | 29.726 | 31.639 | 36.580 | 282.7 | 2:00:12.298 | | | | |
| 17 | 3 | 2:15.803 | 30.731 | 31.497 | 1:13.575 | 286.5 | 31:20.420 | 67 | 2 | 1:39.484 | 30.978 | 31.747 | 36.759 | 282.7 | 2:01:51.782 | | | | |
| 18 | 3 | 3:28.160 B | 1:12.202 | 1:00.794 | 1:15.164 | | 34:48.580 | 68 | 2 | 1:46.413 B | 30.706 | 31.285 | 44.422 | 282.0 | 2:03:38.195 | | | | |
| 19 | 3 | 4:01.495 | 1:47.434 | 1:00.597 | 1:13.464 | | 38:50.075 | 69 | 2 | 3:22.245 | 1:36.449 | 37.478 | 1:08.318 | | 2:07:00.440 | | | | |
| 20 | 3 | 3:10.578 | 1:12.582 | 1:01.368 | 56.628 | | 42:00.653 | 70 | 2 | 3:31.480 B | 1:12.620 | 1:02.090 | 1:16.770 | | 2:10:31.920 | | | | |
| 21 | 3 | 1:39.923 | 31.771 | 32.627 | 35.525 | 278.4 | 43:40.576 | 71 | 2 | 4:09.529 | 1:53.026 | 1:01.987 | 1:14.516 | | 2:14:41.449 | | | | |
| 22 | 3 | 1:35.664 | 30.421 | 30.666 | 34.577 | 285.0 | 45:16.240 | 72 | 2 | 3:29.585 | 1:13.294 | 1:01.715 | 1:14.576 | | 2:18:11.034 | | | | |
| 23 | 3 | 1:34.957 | 29.493 | 30.623 | 34.841 | 285.0 | 46:51.197 | 73 | 2 | 3:29.534 | 1:12.742 | 1:01.833 | 1:14.959 | | 2:21:40.568 | | | | |
| 24 | 3 | 1:35.030 | 29.654 | 30.538 | 34.838 | 287.2 | 48:26.227 | 74 | 2 | 2:29.374 | 1:12.876 | 38.074 | 38.424 | | 2:24:09.942 | | | | |
| 25 | 3 | 1:35.256 | 30.317 | 30.278 | 34.661 | 290.3 | 50:01.483 | 75 | 2 | 1:44.085 | 32.226 | 32.935 | 38.924 | 275.5 | 2:25:54.027 | | | | |
| 26 | 3 | 1:34.525 | 29.367 | 30.248 | 34.910 | 286.5 | 51:36.008 | 76 | 2 | 1:53.906 B | 32.727 | 34.744 | 46.435 | 276.2 | 2:27:47.933 | | | | |
| 27 | 3 | 1:34.821 | 29.525 | 30.443 | 34.853 | 285.0 | 53:10.829 | 77 | 2 | 2:29.766 | 1:21.261 | 32.255 | 36.250 | | 2:30:17.699 | | | | |
| 28 | 3 | 1:34.616 | 29.532 | 30.354 | 34.730 | 285.7 | 54:45.445 | 78 | 2 | 1:36.136 | 29.943 | 31.289 | 34.904 | 282.0 | 2:31:53.835 | | | | |
| 29 | 3 | 1:35.110 | 29.592 | 30.411 | 35.107 | 287.2 | 56:20.555 | 79 | 2 | 1:34.858 | 29.695 | 30.567 | 34.596 | 283.5 | 2:33:28.693 | | | | |
| | | | | | | | | 80 | 2 | 1:35.519 | 29.506 | 30.419 | 35.594 | 285.0 | 2:35:04.212 | | | | |
| | | | | | | | | 81 | 2 | 1:35.059 | 29.541 | 30.630 | 34.888 | 283.5 | 2:36:39.271 | | | | |
| | | | | | | | | 82 | 2 | 1:35.669 | 30.492 | 30.608 | 34.569 | 286.5 | 2:38:14.940 | | | | |





EUROPEAN LE MANS SERIES
4 Hours of Portimao
Race

Sector Analysis

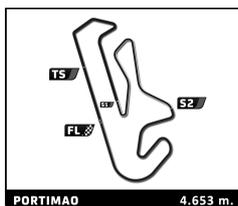
| | | | | | | | | | | | | | | Lap under Red Flag | Invalidated Lap | Personal Best | Session Best | B Crossing the pit lane | |
|-----|---|----------|----------|----------|----------|----------|-------------|-------------|----|----------|----------|----------|----------|--------------------|-----------------|---------------|--------------|-------------------------|--|
| Lap | D | Time | Sector 1 | Sector 2 | Sector 3 | T. Spd | Elapsed | Lap | D | Time | Sector 1 | Sector 2 | Sector 3 | T. Spd | Elapsed | | | | |
| 83 | 2 | 1:34.705 | 29.553 | 30.418 | 34.734 | 284.2 | 2:39:49.645 | 12 | 1 | 1:44.946 | 33.462 | 33.332 | 38.152 | 255.9 | 24:15.513 | | | | |
| 84 | 2 | 1:33.968 | 29.447 | 30.248 | 34.273 | 283.5 | 2:41:23.613 | 13 | 1 | 1:44.141 | 32.941 | 33.120 | 38.080 | 256.5 | 25:59.654 | | | | |
| 85 | 2 | 1:35.885 | 30.205 | 30.428 | 35.252 | 286.5 | 2:42:59.498 | 14 | 1 | 1:44.943 | 33.424 | 33.663 | 37.856 | 261.5 | 27:44.597 | | | | |
| 86 | 2 | 1:34.235 | 29.408 | 30.233 | 34.594 | 285.0 | 2:44:33.733 | 15 | 1 | 1:43.681 | 32.964 | 32.933 | 37.784 | 256.5 | 29:28.278 | | | | |
| 87 | 2 | 1:34.740 | 29.488 | 30.267 | 34.985 | 286.5 | 2:46:08.473 | 16 | 1 | 2:47.373 | B | 32.456 | 59.372 | 1:15.545 | 258.4 | 32:15.651 | | | |
| 88 | 2 | 1:34.553 | 29.611 | 30.550 | 34.392 | 286.5 | 2:47:43.026 | 17 | 1 | 4:21.063 | 2:06.875 | 1:00.717 | 1:13.471 | | | 36:36.714 | | | |
| 89 | 2 | 6:00.909 | B | 29.527 | 31.449 | 4:59.933 | 286.5 | 2:53:43.935 | 18 | 1 | 3:27.234 | 1:12.245 | 1:01.204 | 1:13.785 | | | 40:03.948 | | |
| 90 | 1 | 5:21.396 | 3:46.644 | 48.377 | 46.375 | | 2:59:05.331 | 19 | 1 | 2:38.752 | 1:12.369 | 47.745 | 38.638 | | | 42:42.700 | | | |
| 91 | 1 | 2:34.687 | 38.417 | 40.964 | 1:15.306 | 257.1 | 3:01:40.018 | 20 | 1 | 1:44.010 | 33.047 | 33.257 | 37.706 | 257.8 | 44:26.710 | | | | |
| 92 | 1 | 2:37.938 | 1:14.338 | 40.619 | 42.981 | | 3:04:17.956 | 21 | 1 | 1:42.852 | 32.469 | 32.934 | 37.449 | 258.4 | 46:09.562 | | | | |
| 93 | 1 | 2:00.717 | 38.011 | 39.178 | 43.528 | 270.7 | 3:06:18.673 | 22 | 1 | 1:44.105 | 32.453 | 33.052 | 38.600 | 259.0 | 47:53.667 | | | | |
| 94 | 1 | 1:56.870 | 36.736 | 37.943 | 42.191 | 270.0 | 3:08:15.543 | 23 | 1 | 1:43.996 | 32.762 | 33.447 | 37.787 | 263.4 | 49:37.663 | | | | |
| 95 | 1 | 1:56.908 | 36.342 | 38.227 | 42.339 | 267.3 | 3:10:12.451 | 24 | 1 | 1:43.361 | 32.719 | 32.906 | 37.736 | 259.6 | 51:21.024 | | | | |
| 96 | 1 | 1:51.822 | 35.481 | 36.084 | 40.257 | 273.4 | 3:12:04.273 | 25 | 1 | 1:43.075 | 32.435 | 33.016 | 37.624 | 259.6 | 53:04.099 | | | | |
| 97 | 1 | 1:52.561 | 35.690 | 36.412 | 40.459 | 274.1 | 3:13:56.834 | 26 | 1 | 1:44.849 | 32.659 | 33.880 | 38.310 | 260.2 | 54:48.948 | | | | |
| 98 | 1 | 1:56.352 | 36.322 | 37.342 | 42.688 | 274.1 | 3:15:53.186 | 27 | 1 | 1:43.448 | 32.550 | 32.894 | 38.004 | 259.0 | 56:32.396 | | | | |
| 99 | 1 | 1:54.699 | 35.326 | 37.134 | 42.239 | 274.1 | 3:17:47.885 | 28 | 1 | 1:43.270 | 32.456 | 33.119 | 37.695 | 259.6 | 58:15.666 | | | | |
| 100 | 1 | 2:00.606 | B | 35.231 | 37.172 | 48.203 | 270.7 | 3:19:48.491 | 29 | 1 | 1:43.647 | 32.780 | 32.962 | 37.905 | 259.6 | 59:59.313 | | | |
| 101 | 1 | 2:49.860 | 1:35.965 | 35.176 | 38.719 | | 3:22:38.351 | 30 | 1 | 1:43.920 | 32.662 | 33.262 | 37.996 | 259.6 | 1:01:43.233 | | | | |
| 102 | 1 | 1:47.876 | 33.458 | 34.526 | 39.892 | 275.5 | 3:24:26.227 | 31 | 1 | 1:44.799 | 33.057 | 33.452 | 38.290 | 259.6 | 1:03:28.032 | | | | |
| 103 | 1 | 1:45.240 | 33.339 | 33.688 | 38.213 | 275.5 | 3:26:11.467 | 32 | 1 | 1:44.676 | 33.497 | 33.374 | 37.805 | 259.6 | 1:05:12.708 | | | | |
| 104 | 1 | 1:45.223 | 33.149 | 34.247 | 37.827 | 276.2 | 3:27:56.690 | 33 | 1 | 1:43.131 | 32.490 | 32.831 | 37.810 | 259.6 | 1:06:55.839 | | | | |
| 105 | 1 | 2:01.271 | 33.120 | 33.060 | 55.091 | 277.6 | 3:29:57.961 | 34 | 1 | 1:43.616 | 32.621 | 33.101 | 37.894 | 259.0 | 1:08:39.455 | | | | |
| 106 | 1 | 1:44.882 | 33.708 | 33.226 | 37.948 | 272.0 | 3:31:42.843 | 35 | 1 | 1:43.955 | 32.928 | 33.165 | 37.862 | 259.6 | 1:10:23.410 | | | | |
| 107 | 1 | 1:43.087 | 33.025 | 32.714 | 37.348 | 274.8 | 3:33:25.930 | 36 | 1 | 1:44.219 | 32.620 | 33.208 | 38.391 | 257.8 | 1:12:07.629 | | | | |
| 108 | 1 | 1:44.034 | 32.989 | 34.211 | 36.834 | 279.1 | 3:35:09.964 | 37 | 1 | 1:43.861 | 32.661 | 33.414 | 37.786 | 260.2 | 1:13:51.490 | | | | |
| 109 | 1 | 1:39.623 | 31.510 | 31.957 | 36.156 | 279.1 | 3:36:49.587 | 38 | 1 | 1:43.895 | 32.496 | 33.026 | 38.373 | 259.0 | 1:15:35.385 | | | | |
| 110 | 1 | 1:39.620 | 31.577 | 31.793 | 36.250 | 279.1 | 3:38:29.207 | 39 | 1 | 1:43.179 | 32.492 | 32.948 | 37.739 | 259.0 | 1:17:18.564 | | | | |
| 111 | 1 | 1:38.911 | 31.214 | 31.327 | 36.370 | 279.1 | 3:40:08.118 | 40 | 1 | 1:44.160 | 32.955 | 33.046 | 38.159 | 259.0 | 1:19:02.724 | | | | |
| 112 | 1 | 1:38.629 | 31.153 | 31.759 | 35.717 | 280.5 | 3:41:46.747 | 41 | 1 | 1:46.126 | 32.813 | 34.004 | 39.309 | 258.4 | 1:20:48.850 | | | | |
| 113 | 1 | 1:38.681 | 31.129 | 31.443 | 36.109 | 281.2 | 3:43:25.428 | 42 | 1 | 1:45.346 | 33.291 | 33.617 | 38.438 | 257.1 | 1:22:34.196 | | | | |
| 114 | 1 | 1:38.798 | 31.130 | 31.525 | 36.143 | 279.8 | 3:45:04.226 | 43 | 1 | 2:54.258 | 40.455 | 1:00.325 | 1:13.478 | 258.4 | 1:25:28.454 | | | | |
| 115 | 1 | 1:39.516 | 31.191 | 31.599 | 36.726 | 281.2 | 3:46:43.742 | 44 | 1 | 3:27.004 | 1:12.656 | 1:00.637 | 1:13.711 | | | 1:28:55.458 | | | |
| 116 | 1 | 1:38.764 | 30.973 | 31.454 | 36.337 | 278.4 | 3:48:22.506 | 45 | 1 | 2:28.018 | 1:12.107 | 37.942 | 37.969 | | | 1:31:23.476 | | | |
| 117 | 1 | 2:29.496 | 30.956 | 44.172 | 1:14.368 | 282.0 | 3:50:52.002 | 46 | 1 | 1:48.789 | B | 32.550 | 32.946 | 43.293 | 258.4 | 1:33:12.265 | | | |
| 118 | 1 | 3:29.722 | 1:13.358 | 1:01.130 | 1:15.234 | | 3:54:21.724 | 47 | 1 | 2:06.325 | 54.597 | 33.242 | 38.486 | | | 1:35:18.590 | | | |
| 119 | 1 | 3:04.678 | 1:14.520 | 1:01.600 | 48.558 | | 3:57:26.402 | 48 | 1 | 1:44.169 | 32.818 | 33.562 | 37.789 | 259.0 | 1:37:02.759 | | | | |
| 120 | 1 | 1:41.010 | 32.576 | 32.325 | 36.109 | 274.1 | 3:59:07.412 | 49 | 1 | 1:42.994 | 32.373 | 32.942 | 37.679 | 260.9 | 1:38:45.753 | | | | |
| 121 | 1 | 1:39.126 | 31.144 | 31.578 | 36.404 | 278.4 | 4:00:46.538 | 50 | 1 | 1:43.411 | 32.391 | 32.917 | 38.103 | 262.1 | 1:40:29.164 | | | | |
| | | | | | | | | 51 | 1 | 1:43.407 | 32.552 | 33.073 | 37.782 | 260.2 | 1:42:12.571 | | | | |
| | | | | | | | | 52 | 1 | 1:43.473 | 32.311 | 33.068 | 38.094 | 261.5 | 1:43:56.044 | | | | |
| | | | | | | | | 53 | 1 | 1:43.933 | 32.722 | 33.225 | 37.986 | 259.0 | 1:45:39.977 | | | | |
| | | | | | | | | 54 | 1 | 1:44.270 | 32.649 | 33.218 | 38.403 | 259.0 | 1:47:24.247 | | | | |
| | | | | | | | | 55 | 1 | 1:44.362 | 33.032 | 33.284 | 38.046 | 255.9 | 1:49:08.609 | | | | |
| | | | | | | | | 56 | 1 | 1:49.022 | B | 32.590 | 33.122 | 43.310 | 259.0 | 1:50:57.631 | | | |
| | | | | | | | | 57 | 2 | 3:00.298 | 1:50.114 | 32.774 | 37.410 | | | 1:53:57.929 | | | |
| | | | | | | | | 58 | 2 | 1:42.198 | 32.465 | 32.572 | 37.161 | 257.1 | 1:55:40.127 | | | | |
| | | | | | | | | 59 | 2 | 1:41.918 | 32.213 | 32.535 | 37.170 | 259.0 | 1:57:22.045 | | | | |
| | | | | | | | | 60 | 2 | 1:42.930 | 32.215 | 32.814 | 37.901 | 258.4 | 1:59:04.975 | | | | |
| | | | | | | | | 61 | 2 | 1:45.209 | 32.625 | 33.641 | 38.943 | 257.8 | 2:00:50.184 | | | | |
| | | | | | | | | 62 | 2 | 1:48.864 | 34.292 | 35.197 | 39.375 | 257.8 | 2:02:39.048 | | | | |
| | | | | | | | | 63 | 2 | 1:49.037 | 33.697 | 34.323 | 41.017 | 256.5 | 2:04:28.085 | | | | |
| | | | | | | | | 64 | 2 | 2:17.723 | 34.992 | 36.618 | 1:06.113 | 254.7 | 2:06:45.808 | | | | |

32 Rinaldi Racing
1. Diego ALESSI
2. Nicolas VARRONE

Ferrari 488 GTE Evo
LMGTE

| | | | | | | | |
|----|---|----------|----------|--------|----------|-------|-----------|
| 1 | 1 | 3:30.152 | 1:31.791 | 50.565 | 1:07.796 | | 3:30.152 |
| 2 | 1 | 2:23.351 | 51.835 | 44.883 | 46.633 | 186.5 | 5:53.503 |
| 3 | 1 | 2:04.491 | 42.039 | 40.793 | 41.659 | 248.3 | 7:57.994 |
| 4 | 1 | 1:56.444 | 38.907 | 37.580 | 39.957 | 251.7 | 9:54.438 |
| 5 | 1 | 1:53.955 | 38.327 | 36.435 | 39.193 | 254.1 | 11:48.393 |
| 6 | 1 | 1:52.312 | 36.497 | 35.404 | 40.411 | 255.9 | 13:40.705 |
| 7 | 1 | 1:47.528 | 34.893 | 34.213 | 38.422 | 255.9 | 15:28.233 |
| 8 | 1 | 1:46.423 | 33.794 | 33.880 | 38.749 | 255.9 | 17:14.656 |
| 9 | 1 | 1:47.255 | 33.973 | 34.581 | 38.701 | 257.8 | 19:01.911 |
| 10 | 1 | 1:44.658 | 33.316 | 33.404 | 37.938 | 255.9 | 20:46.569 |
| 11 | 1 | 1:43.998 | 33.008 | 33.142 | 37.848 | 255.9 | 22:30.567 |

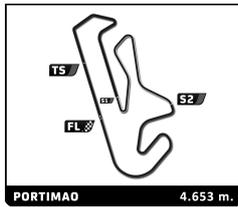




EUROPEAN LE MANS SERIES
4 Hours of Portimao
Race

Sector Analysis

| Lap under Red Flag | | | | | | | | | | | Invalidated Lap | Personal Best | Session Best | B Crossing the pit lane | | | | | | | | | | | | | | | | | | | | | | | | | | | | | | | | | | | | | | | | | | | | | | | | | | | | | | | | | | | | | | | | | | | | | | | | | | | | | | | | | | | | | | | | | | | | | | | | | | | | | | | | | | | | | | | | | | | | | | | | | | | | | | | | | | | | | | | | | | | | | | | | | | | | | | | | | | | | | | | | | | | | | | | | | | | | | | | | | | | | | | | | | | | | | | | | | | | | | | | | | | | | | | | | | | | | | | | | | | | | | | | | | | | | | | | | | | | | | | | | | | | | | | | | | | | | | | | | | | | | | | | | | | | | | | | | | | | | | | | | | | | | | | | | | | | | | | | | | | | | | | | | | | | | | | | | | | | | | | | | | | | | | | | | | | | | | | | | | | | | | | | | | | | | | | | | | | | | | | | | | | | | | | | | | | | | | | | | | | | | | | | | | | | | | | | | | | | | | | | | | | | | | | | | | | | | | | | | | | | | | | | | | | | | | | | | | | | | | | | | | | | | | | | | | | | | | | | | | | | | | | | | | | | | | | | | | | | | | | | | | | | | | | | | | | | | | | | | | | | | | | | | | | | | | | | | | | | | | | | | | | | | | | | | | | | | | | | | | | | | | | | | | | | | | | | | | | | | | | | | | | | | | | | | | | | | | | | | | | | | | | | | | | | | | | | | | | | | | | | | | |
|---|---|----------|------------|----------|----------|--------|-------------|-----|---|------|-----------------|---------------|--------------|-------------------------|---------|-------------------|--|--|--|--|--|--|--|--|--|--|--|--|--|--|--|------------------|--|--|--|--|--|--|--|--|--|--|--|--|--|--|--|---------------------|--|--|--|--|--|--|--|--|--|--|--|--|--|--|--|----------------------|--|--|--|--|--|--|--|--|--|--|--|--|--|--|--|---------------------|--|--|--|--|--|--|--|--|--|--|--|--|--|--|--|-------|--|--|--|--|--|--|--|--|--|--|--|--|--|--|--|---|---|----------|------------|--------|--------|--|----------|--|--|--|--|--|--|--|--|---|---|----------|--------|--------|--------|-------|-----------|--|--|--|--|--|--|--|--|---|---|----------|--------|--------|--------|-------|-----------|--|--|--|--|--|--|--|--|---|---|----------|--------|--------|--------|-------|-----------|--|--|--|--|--|--|--|--|---|---|----------|--------|--------|--------|-------|-----------|--|--|--|--|--|--|--|--|---|---|----------|--------|--------|--------|-------|-----------|--|--|--|--|--|--|--|--|---|---|----------|--------|--------|--------|-------|-----------|--|--|--|--|--|--|--|--|---|---|----------|--------|--------|--------|-------|-----------|--|--|--|--|--|--|--|--|---|---|----------|--------|--------|--------|-------|-----------|--|--|--|--|--|--|--|--|----|---|----------|----------|--------|--------|-------|-----------|--|--|--|--|--|--|--|--|----|---|----------|----------|--------|--------|--|-----------|--|--|--|--|--|--|--|--|----|---|----------|--------|--------|--------|-------|-----------|--|--|--|--|--|--|--|--|----|---|----------|--------|----------|----------|-------|-----------|--|--|--|--|--|--|--|--|----|---|----------|------------|----------|----------|--|-----------|--|--|--|--|--|--|--|--|----|---|----------|----------|----------|----------|--|-----------|--|--|--|--|--|--|--|--|----|---|----------|----------|--------|--------|--|-----------|--|--|--|--|--|--|--|--|----|---|----------|--------|--------|--------|-------|-----------|--|--|--|--|--|--|--|--|----|---|----------|--------|--------|--------|-------|-----------|--|--|--|--|--|--|--|--|----|---|----------|--------|--------|--------|-------|-----------|--|--|--|--|--|--|--|--|----|---|----------|--------|--------|--------|-------|-----------|--|--|--|--|--|--|--|--|----|---|----------|--------|--------|--------|-------|-----------|--|--|--|--|--|--|--|--|----|---|----------|--------|--------|--------|-------|-----------|--|--|--|--|--|--|--|--|----|---|----------|--------|--------|--------|-------|-----------|--|--|--|--|--|--|--|--|----|---|----------|--------|--------|--------|-------|-----------|--|--|--|--|--|--|--|--|----|---|----------|--------|--------|--------|-------|-----------|--|--|--|--|--|--|--|--|----|---|----------|--------|--------|--------|-------|-------------|--|--|--|--|--|--|--|--|----|---|----------|--------|--------|--------|-------|-------------|--|--|--|--|--|--|--|--|----|---|----------|--------|--------|--------|-------|-------------|--|--|--|--|--|--|--|--|----|---|----------|--------|--------|--------|-------|-------------|--|--|--|--|--|--|--|--|----|---|----------|--------|--------|--------|-------|-------------|--|--|--|--|--|--|--|--|----|---|----------|--------|--------|--------|-------|-------------|--|--|--|--|--|--|--|--|----|---|----------|--------|--------|--------|-------|-------------|
| Lap | D | Time | Sector 1 | Sector 2 | Sector 3 | T. Spd | Elapsed | Lap | D | Time | Sector 1 | Sector 2 | Sector 3 | T. Spd | Elapsed | | | | | | | | | | | | | | | | | | | | | | | | | | | | | | | | | | | | | | | | | | | | | | | | | | | | | | | | | | | | | | | | | | | | | | | | | | | | | | | | | | | | | | | | | | | | | | | | | | | | | | | | | | | | | | | | | | | | | | | | | | | | | | | | | | | | | | | | | | | | | | | | | | | | | | | | | | | | | | | | | | | | | | | | | | | | | | | | | | | | | | | | | | | | | | | | | | | | | | | | | | | | | | | | | | | | | | | | | | | | | | | | | | | | | | | | | | | | | | | | | | | | | | | | | | | | | | | | | | | | | | | | | | | | | | | | | | | | | | | | | | | | | | | | | | | | | | | | | | | | | | | | | | | | | | | | | | | | | | | | | | | | | | | | | | | | | | | | | | | | | | | | | | | | | | | | | | | | | | | | | | | | | | | | | | | | | | | | | | | | | | | | | | | | | | | | | | | | | | | | | | | | | | | | | | | | | | | | | | | | | | | | | | | | | | | | | | | | | | | | | | | | | | | | | | | | | | | | | | | | | | | | | | | | | | | | | | | | | | | | | | | | | | | | | | | | | | | | | | | | | | | | | | | | | | | | | | | | | | | | | | | | | | | | | | | | | | | | | | | | | | | | | | | | | | | | | | | | | | | | | | | | | | | | | | | | | | | | | | | | | | | | | | | | | | | | | | | | | | | | |
| 65 | 2 | 3:31.717 | B 1:12.875 | 1:02.103 | 1:16.739 | | 2:10:17.525 | | | | | | | | | | | | | | | | | | | | | | | | | | | | | | | | | | | | | | | | | | | | | | | | | | | | | | | | | | | | | | | | | | | | | | | | | | | | | | | | | | | | | | | | | | | | | | | | | | | | | | | | | | | | | | | | | | | | | | | | | | | | | | | | | | | | | | | | | | | | | | | | | | | | | | | | | | | | | | | | | | | | | | | | | | | | | | | | | | | | | | | | | | | | | | | | | | | | | | | | | | | | | | | | | | | | | | | | | | | | | | | | | | | | | | | | | | | | | | | | | | | | | | | | | | | | | | | | | | | | | | | | | | | | | | | | | | | | | | | | | | | | | | | | | | | | | | | | | | | | | | | | | | | | | | | | | | | | | | | | | | | | | | | | | | | | | | | | | | | | | | | | | | | | | | | | | | | | | | | | | | | | | | | | | | | | | | | | | | | | | | | | | | | | | | | | | | | | | | | | | | | | | | | | | | | | | | | | | | | | | | | | | | | | | | | | | | | | | | | | | | | | | | | | | | | | | | | | | | | | | | | | | | | | | | | | | | | | | | | | | | | | | | | | | | | | | | | | | | | | | | | | | | | | | | | | | | | | | | | | | | | | | | | | | | | | | | | | | | | | | | | | | | | | | | | | | | | | | | | | | | | | | | | | | | | | | | | | | | | | | | | | | | | | | | | | | | | | | | | | | | | | | | | | |
| 66 | 2 | 4:05.843 | 1:50.303 | 1:01.462 | 1:14.078 | | 2:14:23.368 | | | | | | | | | | | | | | | | | | | | | | | | | | | | | | | | | | | | | | | | | | | | | | | | | | | | | | | | | | | | | | | | | | | | | | | | | | | | | | | | | | | | | | | | | | | | | | | | | | | | | | | | | | | | | | | | | | | | | | | | | | | | | | | | | | | | | | | | | | | | | | | | | | | | | | | | | | | | | | | | | | | | | | | | | | | | | | | | | | | | | | | | | | | | | | | | | | | | | | | | | | | | | | | | | | | | | | | | | | | | | | | | | | | | | | | | | | | | | | | | | | | | | | | | | | | | | | | | | | | | | | | | | | | | | | | | | | | | | | | | | | | | | | | | | | | | | | | | | | | | | | | | | | | | | | | | | | | | | | | | | | | | | | | | | | | | | | | | | | | | | | | | | | | | | | | | | | | | | | | | | | | | | | | | | | | | | | | | | | | | | | | | | | | | | | | | | | | | | | | | | | | | | | | | | | | | | | | | | | | | | | | | | | | | | | | | | | | | | | | | | | | | | | | | | | | | | | | | | | | | | | | | | | | | | | | | | | | | | | | | | | | | | | | | | | | | | | | | | | | | | | | | | | | | | | | | | | | | | | | | | | | | | | | | | | | | | | | | | | | | | | | | | | | | | | | | | | | | | | | | | | | | | | | | | | | | | | | | | | | | | | | | | | | | | | | | | | | | | | | | | | | | | | | | |
| 67 | 2 | 3:28.106 | 1:12.692 | 1:01.267 | 1:14.147 | | 2:17:51.474 | | | | | | | | | | | | | | | | | | | | | | | | | | | | | | | | | | | | | | | | | | | | | | | | | | | | | | | | | | | | | | | | | | | | | | | | | | | | | | | | | | | | | | | | | | | | | | | | | | | | | | | | | | | | | | | | | | | | | | | | | | | | | | | | | | | | | | | | | | | | | | | | | | | | | | | | | | | | | | | | | | | | | | | | | | | | | | | | | | | | | | | | | | | | | | | | | | | | | | | | | | | | | | | | | | | | | | | | | | | | | | | | | | | | | | | | | | | | | | | | | | | | | | | | | | | | | | | | | | | | | | | | | | | | | | | | | | | | | | | | | | | | | | | | | | | | | | | | | | | | | | | | | | | | | | | | | | | | | | | | | | | | | | | | | | | | | | | | | | | | | | | | | | | | | | | | | | | | | | | | | | | | | | | | | | | | | | | | | | | | | | | | | | | | | | | | | | | | | | | | | | | | | | | | | | | | | | | | | | | | | | | | | | | | | | | | | | | | | | | | | | | | | | | | | | | | | | | | | | | | | | | | | | | | | | | | | | | | | | | | | | | | | | | | | | | | | | | | | | | | | | | | | | | | | | | | | | | | | | | | | | | | | | | | | | | | | | | | | | | | | | | | | | | | | | | | | | | | | | | | | | | | | | | | | | | | | | | | | | | | | | | | | | | | | | | | | | | | | | | | | | | | | | | | |
| 68 | 2 | 3:28.120 | 1:12.598 | 1:01.288 | 1:14.234 | | 2:21:19.594 | | | | | | | | | | | | | | | | | | | | | | | | | | | | | | | | | | | | | | | | | | | | | | | | | | | | | | | | | | | | | | | | | | | | | | | | | | | | | | | | | | | | | | | | | | | | | | | | | | | | | | | | | | | | | | | | | | | | | | | | | | | | | | | | | | | | | | | | | | | | | | | | | | | | | | | | | | | | | | | | | | | | | | | | | | | | | | | | | | | | | | | | | | | | | | | | | | | | | | | | | | | | | | | | | | | | | | | | | | | | | | | | | | | | | | | | | | | | | | | | | | | | | | | | | | | | | | | | | | | | | | | | | | | | | | | | | | | | | | | | | | | | | | | | | | | | | | | | | | | | | | | | | | | | | | | | | | | | | | | | | | | | | | | | | | | | | | | | | | | | | | | | | | | | | | | | | | | | | | | | | | | | | | | | | | | | | | | | | | | | | | | | | | | | | | | | | | | | | | | | | | | | | | | | | | | | | | | | | | | | | | | | | | | | | | | | | | | | | | | | | | | | | | | | | | | | | | | | | | | | | | | | | | | | | | | | | | | | | | | | | | | | | | | | | | | | | | | | | | | | | | | | | | | | | | | | | | | | | | | | | | | | | | | | | | | | | | | | | | | | | | | | | | | | | | | | | | | | | | | | | | | | | | | | | | | | | | | | | | | | | | | | | | | | | | | | | | | | | | | | | | | | | | | | |
| 69 | 2 | 2:40.137 | 1:12.654 | 47.780 | 39.703 | | 2:23:59.731 | | | | | | | | | | | | | | | | | | | | | | | | | | | | | | | | | | | | | | | | | | | | | | | | | | | | | | | | | | | | | | | | | | | | | | | | | | | | | | | | | | | | | | | | | | | | | | | | | | | | | | | | | | | | | | | | | | | | | | | | | | | | | | | | | | | | | | | | | | | | | | | | | | | | | | | | | | | | | | | | | | | | | | | | | | | | | | | | | | | | | | | | | | | | | | | | | | | | | | | | | | | | | | | | | | | | | | | | | | | | | | | | | | | | | | | | | | | | | | | | | | | | | | | | | | | | | | | | | | | | | | | | | | | | | | | | | | | | | | | | | | | | | | | | | | | | | | | | | | | | | | | | | | | | | | | | | | | | | | | | | | | | | | | | | | | | | | | | | | | | | | | | | | | | | | | | | | | | | | | | | | | | | | | | | | | | | | | | | | | | | | | | | | | | | | | | | | | | | | | | | | | | | | | | | | | | | | | | | | | | | | | | | | | | | | | | | | | | | | | | | | | | | | | | | | | | | | | | | | | | | | | | | | | | | | | | | | | | | | | | | | | | | | | | | | | | | | | | | | | | | | | | | | | | | | | | | | | | | | | | | | | | | | | | | | | | | | | | | | | | | | | | | | | | | | | | | | | | | | | | | | | | | | | | | | | | | | | | | | | | | | | | | | | | | | | | | | | | | | | | | | | | | | | | |
| 70 | 2 | 1:49.342 | 34.600 | 35.304 | 39.438 | 253.5 | 2:25:49.073 | | | | | | | | | | | | | | | | | | | | | | | | | | | | | | | | | | | | | | | | | | | | | | | | | | | | | | | | | | | | | | | | | | | | | | | | | | | | | | | | | | | | | | | | | | | | | | | | | | | | | | | | | | | | | | | | | | | | | | | | | | | | | | | | | | | | | | | | | | | | | | | | | | | | | | | | | | | | | | | | | | | | | | | | | | | | | | | | | | | | | | | | | | | | | | | | | | | | | | | | | | | | | | | | | | | | | | | | | | | | | | | | | | | | | | | | | | | | | | | | | | | | | | | | | | | | | | | | | | | | | | | | | | | | | | | | | | | | | | | | | | | | | | | | | | | | | | | | | | | | | | | | | | | | | | | | | | | | | | | | | | | | | | | | | | | | | | | | | | | | | | | | | | | | | | | | | | | | | | | | | | | | | | | | | | | | | | | | | | | | | | | | | | | | | | | | | | | | | | | | | | | | | | | | | | | | | | | | | | | | | | | | | | | | | | | | | | | | | | | | | | | | | | | | | | | | | | | | | | | | | | | | | | | | | | | | | | | | | | | | | | | | | | | | | | | | | | | | | | | | | | | | | | | | | | | | | | | | | | | | | | | | | | | | | | | | | | | | | | | | | | | | | | | | | | | | | | | | | | | | | | | | | | | | | | | | | | | | | | | | | | | | | | | | | | | | | | | | | | | | | | | | | | | | |
| 71 | 2 | 1:47.414 | 33.910 | 34.254 | 39.250 | 254.1 | 2:27:36.487 | | | | | | | | | | | | | | | | | | | | | | | | | | | | | | | | | | | | | | | | | | | | | | | | | | | | | | | | | | | | | | | | | | | | | | | | | | | | | | | | | | | | | | | | | | | | | | | | | | | | | | | | | | | | | | | | | | | | | | | | | | | | | | | | | | | | | | | | | | | | | | | | | | | | | | | | | | | | | | | | | | | | | | | | | | | | | | | | | | | | | | | | | | | | | | | | | | | | | | | | | | | | | | | | | | | | | | | | | | | | | | | | | | | | | | | | | | | | | | | | | | | | | | | | | | | | | | | | | | | | | | | | | | | | | | | | | | | | | | | | | | | | | | | | | | | | | | | | | | | | | | | | | | | | | | | | | | | | | | | | | | | | | | | | | | | | | | | | | | | | | | | | | | | | | | | | | | | | | | | | | | | | | | | | | | | | | | | | | | | | | | | | | | | | | | | | | | | | | | | | | | | | | | | | | | | | | | | | | | | | | | | | | | | | | | | | | | | | | | | | | | | | | | | | | | | | | | | | | | | | | | | | | | | | | | | | | | | | | | | | | | | | | | | | | | | | | | | | | | | | | | | | | | | | | | | | | | | | | | | | | | | | | | | | | | | | | | | | | | | | | | | | | | | | | | | | | | | | | | | | | | | | | | | | | | | | | | | | | | | | | | | | | | | | | | | | | | | | | | | | | | | | | | | | |
| 72 | 2 | 1:48.271 | 33.694 | 34.169 | 40.408 | 253.5 | 2:29:24.758 | | | | | | | | | | | | | | | | | | | | | | | | | | | | | | | | | | | | | | | | | | | | | | | | | | | | | | | | | | | | | | | | | | | | | | | | | | | | | | | | | | | | | | | | | | | | | | | | | | | | | | | | | | | | | | | | | | | | | | | | | | | | | | | | | | | | | | | | | | | | | | | | | | | | | | | | | | | | | | | | | | | | | | | | | | | | | | | | | | | | | | | | | | | | | | | | | | | | | | | | | | | | | | | | | | | | | | | | | | | | | | | | | | | | | | | | | | | | | | | | | | | | | | | | | | | | | | | | | | | | | | | | | | | | | | | | | | | | | | | | | | | | | | | | | | | | | | | | | | | | | | | | | | | | | | | | | | | | | | | | | | | | | | | | | | | | | | | | | | | | | | | | | | | | | | | | | | | | | | | | | | | | | | | | | | | | | | | | | | | | | | | | | | | | | | | | | | | | | | | | | | | | | | | | | | | | | | | | | | | | | | | | | | | | | | | | | | | | | | | | | | | | | | | | | | | | | | | | | | | | | | | | | | | | | | | | | | | | | | | | | | | | | | | | | | | | | | | | | | | | | | | | | | | | | | | | | | | | | | | | | | | | | | | | | | | | | | | | | | | | | | | | | | | | | | | | | | | | | | | | | | | | | | | | | | | | | | | | | | | | | | | | | | | | | | | | | | | | | | | | | | | | | | | | |
| 73 | 2 | 1:48.643 | 33.704 | 34.342 | 40.597 | 255.3 | 2:31:13.401 | | | | | | | | | | | | | | | | | | | | | | | | | | | | | | | | | | | | | | | | | | | | | | | | | | | | | | | | | | | | | | | | | | | | | | | | | | | | | | | | | | | | | | | | | | | | | | | | | | | | | | | | | | | | | | | | | | | | | | | | | | | | | | | | | | | | | | | | | | | | | | | | | | | | | | | | | | | | | | | | | | | | | | | | | | | | | | | | | | | | | | | | | | | | | | | | | | | | | | | | | | | | | | | | | | | | | | | | | | | | | | | | | | | | | | | | | | | | | | | | | | | | | | | | | | | | | | | | | | | | | | | | | | | | | | | | | | | | | | | | | | | | | | | | | | | | | | | | | | | | | | | | | | | | | | | | | | | | | | | | | | | | | | | | | | | | | | | | | | | | | | | | | | | | | | | | | | | | | | | | | | | | | | | | | | | | | | | | | | | | | | | | | | | | | | | | | | | | | | | | | | | | | | | | | | | | | | | | | | | | | | | | | | | | | | | | | | | | | | | | | | | | | | | | | | | | | | | | | | | | | | | | | | | | | | | | | | | | | | | | | | | | | | | | | | | | | | | | | | | | | | | | | | | | | | | | | | | | | | | | | | | | | | | | | | | | | | | | | | | | | | | | | | | | | | | | | | | | | | | | | | | | | | | | | | | | | | | | | | | | | | | | | | | | | | | | | | | | | | | | | | | | | | | | |
| 74 | 2 | 1:49.280 | 33.899 | 34.413 | 40.968 | 256.5 | 2:33:02.681 | | | | | | | | | | | | | | | | | | | | | | | | | | | | | | | | | | | | | | | | | | | | | | | | | | | | | | | | | | | | | | | | | | | | | | | | | | | | | | | | | | | | | | | | | | | | | | | | | | | | | | | | | | | | | | | | | | | | | | | | | | | | | | | | | | | | | | | | | | | | | | | | | | | | | | | | | | | | | | | | | | | | | | | | | | | | | | | | | | | | | | | | | | | | | | | | | | | | | | | | | | | | | | | | | | | | | | | | | | | | | | | | | | | | | | | | | | | | | | | | | | | | | | | | | | | | | | | | | | | | | | | | | | | | | | | | | | | | | | | | | | | | | | | | | | | | | | | | | | | | | | | | | | | | | | | | | | | | | | | | | | | | | | | | | | | | | | | | | | | | | | | | | | | | | | | | | | | | | | | | | | | | | | | | | | | | | | | | | | | | | | | | | | | | | | | | | | | | | | | | | | | | | | | | | | | | | | | | | | | | | | | | | | | | | | | | | | | | | | | | | | | | | | | | | | | | | | | | | | | | | | | | | | | | | | | | | | | | | | | | | | | | | | | | | | | | | | | | | | | | | | | | | | | | | | | | | | | | | | | | | | | | | | | | | | | | | | | | | | | | | | | | | | | | | | | | | | | | | | | | | | | | | | | | | | | | | | | | | | | | | | | | | | | | | | | | | | | | | | | | | | | | | | | | |
| 75 | 2 | 1:49.088 | 34.065 | 35.116 | 39.907 | 254.7 | 2:34:51.769 | | | | | | | | | | | | | | | | | | | | | | | | | | | | | | | | | | | | | | | | | | | | | | | | | | | | | | | | | | | | | | | | | | | | | | | | | | | | | | | | | | | | | | | | | | | | | | | | | | | | | | | | | | | | | | | | | | | | | | | | | | | | | | | | | | | | | | | | | | | | | | | | | | | | | | | | | | | | | | | | | | | | | | | | | | | | | | | | | | | | | | | | | | | | | | | | | | | | | | | | | | | | | | | | | | | | | | | | | | | | | | | | | | | | | | | | | | | | | | | | | | | | | | | | | | | | | | | | | | | | | | | | | | | | | | | | | | | | | | | | | | | | | | | | | | | | | | | | | | | | | | | | | | | | | | | | | | | | | | | | | | | | | | | | | | | | | | | | | | | | | | | | | | | | | | | | | | | | | | | | | | | | | | | | | | | | | | | | | | | | | | | | | | | | | | | | | | | | | | | | | | | | | | | | | | | | | | | | | | | | | | | | | | | | | | | | | | | | | | | | | | | | | | | | | | | | | | | | | | | | | | | | | | | | | | | | | | | | | | | | | | | | | | | | | | | | | | | | | | | | | | | | | | | | | | | | | | | | | | | | | | | | | | | | | | | | | | | | | | | | | | | | | | | | | | | | | | | | | | | | | | | | | | | | | | | | | | | | | | | | | | | | | | | | | | | | | | | | | | | | | | | | | | | | |
| 76 | 2 | 1:49.833 | 34.380 | 35.211 | 40.242 | 253.5 | 2:36:41.602 | | | | | | | | | | | | | | | | | | | | | | | | | | | | | | | | | | | | | | | | | | | | | | | | | | | | | | | | | | | | | | | | | | | | | | | | | | | | | | | | | | | | | | | | | | | | | | | | | | | | | | | | | | | | | | | | | | | | | | | | | | | | | | | | | | | | | | | | | | | | | | | | | | | | | | | | | | | | | | | | | | | | | | | | | | | | | | | | | | | | | | | | | | | | | | | | | | | | | | | | | | | | | | | | | | | | | | | | | | | | | | | | | | | | | | | | | | | | | | | | | | | | | | | | | | | | | | | | | | | | | | | | | | | | | | | | | | | | | | | | | | | | | | | | | | | | | | | | | | | | | | | | | | | | | | | | | | | | | | | | | | | | | | | | | | | | | | | | | | | | | | | | | | | | | | | | | | | | | | | | | | | | | | | | | | | | | | | | | | | | | | | | | | | | | | | | | | | | | | | | | | | | | | | | | | | | | | | | | | | | | | | | | | | | | | | | | | | | | | | | | | | | | | | | | | | | | | | | | | | | | | | | | | | | | | | | | | | | | | | | | | | | | | | | | | | | | | | | | | | | | | | | | | | | | | | | | | | | | | | | | | | | | | | | | | | | | | | | | | | | | | | | | | | | | | | | | | | | | | | | | | | | | | | | | | | | | | | | | | | | | | | | | | | | | | | | | | | | | | | | | | | | | | | | |
| 77 | 2 | 1:48.465 | 33.883 | 34.493 | 40.089 | 254.1 | 2:38:30.067 | | | | | | | | | | | | | | | | | | | | | | | | | | | | | | | | | | | | | | | | | | | | | | | | | | | | | | | | | | | | | | | | | | | | | | | | | | | | | | | | | | | | | | | | | | | | | | | | | | | | | | | | | | | | | | | | | | | | | | | | | | | | | | | | | | | | | | | | | | | | | | | | | | | | | | | | | | | | | | | | | | | | | | | | | | | | | | | | | | | | | | | | | | | | | | | | | | | | | | | | | | | | | | | | | | | | | | | | | | | | | | | | | | | | | | | | | | | | | | | | | | | | | | | | | | | | | | | | | | | | | | | | | | | | | | | | | | | | | | | | | | | | | | | | | | | | | | | | | | | | | | | | | | | | | | | | | | | | | | | | | | | | | | | | | | | | | | | | | | | | | | | | | | | | | | | | | | | | | | | | | | | | | | | | | | | | | | | | | | | | | | | | | | | | | | | | | | | | | | | | | | | | | | | | | | | | | | | | | | | | | | | | | | | | | | | | | | | | | | | | | | | | | | | | | | | | | | | | | | | | | | | | | | | | | | | | | | | | | | | | | | | | | | | | | | | | | | | | | | | | | | | | | | | | | | | | | | | | | | | | | | | | | | | | | | | | | | | | | | | | | | | | | | | | | | | | | | | | | | | | | | | | | | | | | | | | | | | | | | | | | | | | | | | | | | | | | | | | | | | | | | | | | | | | |
| 78 | 2 | 1:48.187 | 33.791 | 34.662 | 39.734 | 256.5 | 2:40:18.254 | | | | | | | | | | | | | | | | | | | | | | | | | | | | | | | | | | | | | | | | | | | | | | | | | | | | | | | | | | | | | | | | | | | | | | | | | | | | | | | | | | | | | | | | | | | | | | | | | | | | | | | | | | | | | | | | | | | | | | | | | | | | | | | | | | | | | | | | | | | | | | | | | | | | | | | | | | | | | | | | | | | | | | | | | | | | | | | | | | | | | | | | | | | | | | | | | | | | | | | | | | | | | | | | | | | | | | | | | | | | | | | | | | | | | | | | | | | | | | | | | | | | | | | | | | | | | | | | | | | | | | | | | | | | | | | | | | | | | | | | | | | | | | | | | | | | | | | | | | | | | | | | | | | | | | | | | | | | | | | | | | | | | | | | | | | | | | | | | | | | | | | | | | | | | | | | | | | | | | | | | | | | | | | | | | | | | | | | | | | | | | | | | | | | | | | | | | | | | | | | | | | | | | | | | | | | | | | | | | | | | | | | | | | | | | | | | | | | | | | | | | | | | | | | | | | | | | | | | | | | | | | | | | | | | | | | | | | | | | | | | | | | | | | | | | | | | | | | | | | | | | | | | | | | | | | | | | | | | | | | | | | | | | | | | | | | | | | | | | | | | | | | | | | | | | | | | | | | | | | | | | | | | | | | | | | | | | | | | | | | | | | | | | | | | | | | | | | | | | | | | | | | | | | | |
| 79 | 2 | 1:48.396 | 34.054 | 34.368 | 39.974 | 255.9 | 2:42:06.650 | | | | | | | | | | | | | | | | | | | | | | | | | | | | | | | | | | | | | | | | | | | | | | | | | | | | | | | | | | | | | | | | | | | | | | | | | | | | | | | | | | | | | | | | | | | | | | | | | | | | | | | | | | | | | | | | | | | | | | | | | | | | | | | | | | | | | | | | | | | | | | | | | | | | | | | | | | | | | | | | | | | | | | | | | | | | | | | | | | | | | | | | | | | | | | | | | | | | | | | | | | | | | | | | | | | | | | | | | | | | | | | | | | | | | | | | | | | | | | | | | | | | | | | | | | | | | | | | | | | | | | | | | | | | | | | | | | | | | | | | | | | | | | | | | | | | | | | | | | | | | | | | | | | | | | | | | | | | | | | | | | | | | | | | | | | | | | | | | | | | | | | | | | | | | | | | | | | | | | | | | | | | | | | | | | | | | | | | | | | | | | | | | | | | | | | | | | | | | | | | | | | | | | | | | | | | | | | | | | | | | | | | | | | | | | | | | | | | | | | | | | | | | | | | | | | | | | | | | | | | | | | | | | | | | | | | | | | | | | | | | | | | | | | | | | | | | | | | | | | | | | | | | | | | | | | | | | | | | | | | | | | | | | | | | | | | | | | | | | | | | | | | | | | | | | | | | | | | | | | | | | | | | | | | | | | | | | | | | | | | | | | | | | | | | | | | | | | | | | | | | | | | | | | | |
| 80 | 2 | 1:49.786 | 34.422 | 34.874 | 40.490 | 254.7 | 2:43:56.436 | | | | | | | | | | | | | | | | | | | | | | | | | | | | | | | | | | | | | | | | | | | | | | | | | | | | | | | | | | | | | | | | | | | | | | | | | | | | | | | | | | | | | | | | | | | | | | | | | | | | | | | | | | | | | | | | | | | | | | | | | | | | | | | | | | | | | | | | | | | | | | | | | | | | | | | | | | | | | | | | | | | | | | | | | | | | | | | | | | | | | | | | | | | | | | | | | | | | | | | | | | | | | | | | | | | | | | | | | | | | | | | | | | | | | | | | | | | | | | | | | | | | | | | | | | | | | | | | | | | | | | | | | | | | | | | | | | | | | | | | | | | | | | | | | | | | | | | | | | | | | | | | | | | | | | | | | | | | | | | | | | | | | | | | | | | | | | | | | | | | | | | | | | | | | | | | | | | | | | | | | | | | | | | | | | | | | | | | | | | | | | | | | | | | | | | | | | | | | | | | | | | | | | | | | | | | | | | | | | | | | | | | | | | | | | | | | | | | | | | | | | | | | | | | | | | | | | | | | | | | | | | | | | | | | | | | | | | | | | | | | | | | | | | | | | | | | | | | | | | | | | | | | | | | | | | | | | | | | | | | | | | | | | | | | | | | | | | | | | | | | | | | | | | | | | | | | | | | | | | | | | | | | | | | | | | | | | | | | | | | | | | | | | | | | | | | | | | | | | | | | | | | | | | | |
| 81 | 2 | 1:50.085 | 34.714 | 35.214 | 40.157 | 259.0 | 2:45:46.521 | | | | | | | | | | | | | | | | | | | | | | | | | | | | | | | | | | | | | | | | | | | | | | | | | | | | | | | | | | | | | | | | | | | | | | | | | | | | | | | | | | | | | | | | | | | | | | | | | | | | | | | | | | | | | | | | | | | | | | | | | | | | | | | | | | | | | | | | | | | | | | | | | | | | | | | | | | | | | | | | | | | | | | | | | | | | | | | | | | | | | | | | | | | | | | | | | | | | | | | | | | | | | | | | | | | | | | | | | | | | | | | | | | | | | | | | | | | | | | | | | | | | | | | | | | | | | | | | | | | | | | | | | | | | | | | | | | | | | | | | | | | | | | | | | | | | | | | | | | | | | | | | | | | | | | | | | | | | | | | | | | | | | | | | | | | | | | | | | | | | | | | | | | | | | | | | | | | | | | | | | | | | | | | | | | | | | | | | | | | | | | | | | | | | | | | | | | | | | | | | | | | | | | | | | | | | | | | | | | | | | | | | | | | | | | | | | | | | | | | | | | | | | | | | | | | | | | | | | | | | | | | | | | | | | | | | | | | | | | | | | | | | | | | | | | | | | | | | | | | | | | | | | | | | | | | | | | | | | | | | | | | | | | | | | | | | | | | | | | | | | | | | | | | | | | | | | | | | | | | | | | | | | | | | | | | | | | | | | | | | | | | | | | | | | | | | | | | | | | | | | | | | | | | | |
| 82 | 2 | 1:49.205 | 34.190 | 34.997 | 40.018 | 255.3 | 2:47:35.726 | | | | | | | | | | | | | | | | | | | | | | | | | | | | | | | | | | | | | | | | | | | | | | | | | | | | | | | | | | | | | | | | | | | | | | | | | | | | | | | | | | | | | | | | | | | | | | | | | | | | | | | | | | | | | | | | | | | | | | | | | | | | | | | | | | | | | | | | | | | | | | | | | | | | | | | | | | | | | | | | | | | | | | | | | | | | | | | | | | | | | | | | | | | | | | | | | | | | | | | | | | | | | | | | | | | | | | | | | | | | | | | | | | | | | | | | | | | | | | | | | | | | | | | | | | | | | | | | | | | | | | | | | | | | | | | | | | | | | | | | | | | | | | | | | | | | | | | | | | | | | | | | | | | | | | | | | | | | | | | | | | | | | | | | | | | | | | | | | | | | | | | | | | | | | | | | | | | | | | | | | | | | | | | | | | | | | | | | | | | | | | | | | | | | | | | | | | | | | | | | | | | | | | | | | | | | | | | | | | | | | | | | | | | | | | | | | | | | | | | | | | | | | | | | | | | | | | | | | | | | | | | | | | | | | | | | | | | | | | | | | | | | | | | | | | | | | | | | | | | | | | | | | | | | | | | | | | | | | | | | | | | | | | | | | | | | | | | | | | | | | | | | | | | | | | | | | | | | | | | | | | | | | | | | | | | | | | | | | | | | | | | | | | | | | | | | | | | | | | | | | | | | | | | | |
| 83 | 2 | 1:53.785 | B 34.214 | 34.707 | 44.864 | 255.3 | 2:49:29.511 | | | | | | | | | | | | | | | | | | | | | | | | | | | | | | | | | | | | | | | | | | | | | | | | | | | | | | | | | | | | | | | | | | | | | | | | | | | | | | | | | | | | | | | | | | | | | | | | | | | | | | | | | | | | | | | | | | | | | | | | | | | | | | | | | | | | | | | | | | | | | | | | | | | | | | | | | | | | | | | | | | | | | | | | | | | | | | | | | | | | | | | | | | | | | | | | | | | | | | | | | | | | | | | | | | | | | | | | | | | | | | | | | | | | | | | | | | | | | | | | | | | | | | | | | | | | | | | | | | | | | | | | | | | | | | | | | | | | | | | | | | | | | | | | | | | | | | | | | | | | | | | | | | | | | | | | | | | | | | | | | | | | | | | | | | | | | | | | | | | | | | | | | | | | | | | | | | | | | | | | | | | | | | | | | | | | | | | | | | | | | | | | | | | | | | | | | | | | | | | | | | | | | | | | | | | | | | | | | | | | | | | | | | | | | | | | | | | | | | | | | | | | | | | | | | | | | | | | | | | | | | | | | | | | | | | | | | | | | | | | | | | | | | | | | | | | | | | | | | | | | | | | | | | | | | | | | | | | | | | | | | | | | | | | | | | | | | | | | | | | | | | | | | | | | | | | | | | | | | | | | | | | | | | | | | | | | | | | | | | | | | | | | | | | | | | | | | | | | | | | | | | | | | | | |
| 84 | 2 | 6:53.972 | B 4:34.534 | 1:02.605 | 1:16.833 | | 2:56:23.483 | | | | | | | | | | | | | | | | | | | | | | | | | | | | | | | | | | | | | | | | | | | | | | | | | | | | | | | | | | | | | | | | | | | | | | | | | | | | | | | | | | | | | | | | | | | | | | | | | | | | | | | | | | | | | | | | | | | | | | | | | | | | | | | | | | | | | | | | | | | | | | | | | | | | | | | | | | | | | | | | | | | | | | | | | | | | | | | | | | | | | | | | | | | | | | | | | | | | | | | | | | | | | | | | | | | | | | | | | | | | | | | | | | | | | | | | | | | | | | | | | | | | | | | | | | | | | | | | | | | | | | | | | | | | | | | | | | | | | | | | | | | | | | | | | | | | | | | | | | | | | | | | | | | | | | | | | | | | | | | | | | | | | | | | | | | | | | | | | | | | | | | | | | | | | | | | | | | | | | | | | | | | | | | | | | | | | | | | | | | | | | | | | | | | | | | | | | | | | | | | | | | | | | | | | | | | | | | | | | | | | | | | | | | | | | | | | | | | | | | | | | | | | | | | | | | | | | | | | | | | | | | | | | | | | | | | | | | | | | | | | | | | | | | | | | | | | | | | | | | | | | | | | | | | | | | | | | | | | | | | | | | | | | | | | | | | | | | | | | | | | | | | | | | | | | | | | | | | | | | | | | | | | | | | | | | | | | | | | | | | | | | | | | | | | | | | | | | | | | | | | | | | | | | | |
| 85 | 2 | 5:44.093 | 3:43.149 | 47.098 | 1:13.846 | | 3:02:07.576 | | | | | | | | | | | | | | | | | | | | | | | | | | | | | | | | | | | | | | | | | | | | | | | | | | | | | | | | | | | | | | | | | | | | | | | | | | | | | | | | | | | | | | | | | | | | | | | | | | | | | | | | | | | | | | | | | | | | | | | | | | | | | | | | | | | | | | | | | | | | | | | | | | | | | | | | | | | | | | | | | | | | | | | | | | | | | | | | | | | | | | | | | | | | | | | | | | | | | | | | | | | | | | | | | | | | | | | | | | | | | | | | | | | | | | | | | | | | | | | | | | | | | | | | | | | | | | | | | | | | | | | | | | | | | | | | | | | | | | | | | | | | | | | | | | | | | | | | | | | | | | | | | | | | | | | | | | | | | | | | | | | | | | | | | | | | | | | | | | | | | | | | | | | | | | | | | | | | | | | | | | | | | | | | | | | | | | | | | | | | | | | | | | | | | | | | | | | | | | | | | | | | | | | | | | | | | | | | | | | | | | | | | | | | | | | | | | | | | | | | | | | | | | | | | | | | | | | | | | | | | | | | | | | | | | | | | | | | | | | | | | | | | | | | | | | | | | | | | | | | | | | | | | | | | | | | | | | | | | | | | | | | | | | | | | | | | | | | | | | | | | | | | | | | | | | | | | | | | | | | | | | | | | | | | | | | | | | | | | | | | | | | | | | | | | | | | | | | | | | | | | | | | | | | |
| 86 | 2 | 2:25.709 | 1:04.483 | 37.818 | 43.408 | | 3:04:33.285 | | | | | | | | | | | | | | | | | | | | | | | | | | | | | | | | | | | | | | | | | | | | | | | | | | | | | | | | | | | | | | | | | | | | | | | | | | | | | | | | | | | | | | | | | | | | | | | | | | | | | | | | | | | | | | | | | | | | | | | | | | | | | | | | | | | | | | | | | | | | | | | | | | | | | | | | | | | | | | | | | | | | | | | | | | | | | | | | | | | | | | | | | | | | | | | | | | | | | | | | | | | | | | | | | | | | | | | | | | | | | | | | | | | | | | | | | | | | | | | | | | | | | | | | | | | | | | | | | | | | | | | | | | | | | | | | | | | | | | | | | | | | | | | | | | | | | | | | | | | | | | | | | | | | | | | | | | | | | | | | | | | | | | | | | | | | | | | | | | | | | | | | | | | | | | | | | | | | | | | | | | | | | | | | | | | | | | | | | | | | | | | | | | | | | | | | | | | | | | | | | | | | | | | | | | | | | | | | | | | | | | | | | | | | | | | | | | | | | | | | | | | | | | | | | | | | | | | | | | | | | | | | | | | | | | | | | | | | | | | | | | | | | | | | | | | | | | | | | | | | | | | | | | | | | | | | | | | | | | | | | | | | | | | | | | | | | | | | | | | | | | | | | | | | | | | | | | | | | | | | | | | | | | | | | | | | | | | | | | | | | | | | | | | | | | | | | | | | | | | | | | | | | | | | |
| 87 | 2 | 1:57.351 | 36.990 | 37.284 | 43.077 | 246.0 | 3:06:30.636 | | | | | | | | | | | | | | | | | | | | | | | | | | | | | | | | | | | | | | | | | | | | | | | | | | | | | | | | | | | | | | | | | | | | | | | | | | | | | | | | | | | | | | | | | | | | | | | | | | | | | | | | | | | | | | | | | | | | | | | | | | | | | | | | | | | | | | | | | | | | | | | | | | | | | | | | | | | | | | | | | | | | | | | | | | | | | | | | | | | | | | | | | | | | | | | | | | | | | | | | | | | | | | | | | | | | | | | | | | | | | | | | | | | | | | | | | | | | | | | | | | | | | | | | | | | | | | | | | | | | | | | | | | | | | | | | | | | | | | | | | | | | | | | | | | | | | | | | | | | | | | | | | | | | | | | | | | | | | | | | | | | | | | | | | | | | | | | | | | | | | | | | | | | | | | | | | | | | | | | | | | | | | | | | | | | | | | | | | | | | | | | | | | | | | | | | | | | | | | | | | | | | | | | | | | | | | | | | | | | | | | | | | | | | | | | | | | | | | | | | | | | | | | | | | | | | | | | | | | | | | | | | | | | | | | | | | | | | | | | | | | | | | | | | | | | | | | | | | | | | | | | | | | | | | | | | | | | | | | | | | | | | | | | | | | | | | | | | | | | | | | | | | | | | | | | | | | | | | | | | | | | | | | | | | | | | | | | | | | | | | | | | | | | | | | | | | | | | | | | | | | | | | | | | |
| 88 | 2 | 1:58.379 | 37.261 | 38.416 | 42.702 | 250.0 | 3:08:29.015 | | | | | | | | | | | | | | | | | | | | | | | | | | | | | | | | | | | | | | | | | | | | | | | | | | | | | | | | | | | | | | | | | | | | | | | | | | | | | | | | | | | | | | | | | | | | | | | | | | | | | | | | | | | | | | | | | | | | | | | | | | | | | | | | | | | | | | | | | | | | | | | | | | | | | | | | | | | | | | | | | | | | | | | | | | | | | | | | | | | | | | | | | | | | | | | | | | | | | | | | | | | | | | | | | | | | | | | | | | | | | | | | | | | | | | | | | | | | | | | | | | | | | | | | | | | | | | | | | | | | | | | | | | | | | | | | | | | | | | | | | | | | | | | | | | | | | | | | | | | | | | | | | | | | | | | | | | | | | | | | | | | | | | | | | | | | | | | | | | | | | | | | | | | | | | | | | | | | | | | | | | | | | | | | | | | | | | | | | | | | | | | | | | | | | | | | | | | | | | | | | | | | | | | | | | | | | | | | | | | | | | | | | | | | | | | | | | | | | | | | | | | | | | | | | | | | | | | | | | | | | | | | | | | | | | | | | | | | | | | | | | | | | | | | | | | | | | | | | | | | | | | | | | | | | | | | | | | | | | | | | | | | | | | | | | | | | | | | | | | | | | | | | | | | | | | | | | | | | | | | | | | | | | | | | | | | | | | | | | | | | | | | | | | | | | | | | | | | | | | | | | | | | | | | |
| 89 | 2 | 1:55.826 | 36.752 | 36.577 | 42.497 | 251.2 | 3:10:24.841 | | | | | | | | | | | | | | | | | | | | | | | | | | | | | | | | | | | | | | | | | | | | | | | | | | | | | | | | | | | | | | | | | | | | | | | | | | | | | | | | | | | | | | | | | | | | | | | | | | | | | | | | | | | | | | | | | | | | | | | | | | | | | | | | | | | | | | | | | | | | | | | | | | | | | | | | | | | | | | | | | | | | | | | | | | | | | | | | | | | | | | | | | | | | | | | | | | | | | | | | | | | | | | | | | | | | | | | | | | | | | | | | | | | | | | | | | | | | | | | | | | | | | | | | | | | | | | | | | | | | | | | | | | | | | | | | | | | | | | | | | | | | | | | | | | | | | | | | | | | | | | | | | | | | | | | | | | | | | | | | | | | | | | | | | | | | | | | | | | | | | | | | | | | | | | | | | | | | | | | | | | | | | | | | | | | | | | | | | | | | | | | | | | | | | | | | | | | | | | | | | | | | | | | | | | | | | | | | | | | | | | | | | | | | | | | | | | | | | | | | | | | | | | | | | | | | | | | | | | | | | | | | | | | | | | | | | | | | | | | | | | | | | | | | | | | | | | | | | | | | | | | | | | | | | | | | | | | | | | | | | | | | | | | | | | | | | | | | | | | | | | | | | | | | | | | | | | | | | | | | | | | | | | | | | | | | | | | | | | | | | | | | | | | | | | | | | | | | | | | | | | | | | | | | |
| 90 | 2 | 1:53.455 | 36.162 | 35.893 | 41.400 | 251.2 | 3:12:18.296 | | | | | | | | | | | | | | | | | | | | | | | | | | | | | | | | | | | | | | | | | | | | | | | | | | | | | | | | | | | | | | | | | | | | | | | | | | | | | | | | | | | | | | | | | | | | | | | | | | | | | | | | | | | | | | | | | | | | | | | | | | | | | | | | | | | | | | | | | | | | | | | | | | | | | | | | | | | | | | | | | | | | | | | | | | | | | | | | | | | | | | | | | | | | | | | | | | | | | | | | | | | | | | | | | | | | | | | | | | | | | | | | | | | | | | | | | | | | | | | | | | | | | | | | | | | | | | | | | | | | | | | | | | | | | | | | | | | | | | | | | | | | | | | | | | | | | | | | | | | | | | | | | | | | | | | | | | | | | | | | | | | | | | | | | | | | | | | | | | | | | | | | | | | | | | | | | | | | | | | | | | | | | | | | | | | | | | | | | | | | | | | | | | | | | | | | | | | | | | | | | | | | | | | | | | | | | | | | | | | | | | | | | | | | | | | | | | | | | | | | | | | | | | | | | | | | | | | | | | | | | | | | | | | | | | | | | | | | | | | | | | | | | | | | | | | | | | | | | | | | | | | | | | | | | | | | | | | | | | | | | | | | | | | | | | | | | | | | | | | | | | | | | | | | | | | | | | | | | | | | | | | | | | | | | | | | | | | | | | | | | | | | | | | | | | | | | | | | | | | | | | | | | | | | |
| 91 | 2 | 1:51.323 | 35.798 | 35.148 | 40.377 | 254.7 | 3:14:09.619 | | | | | | | | | | | | | | | | | | | | | | | | | | | | | | | | | | | | | | | | | | | | | | | | | | | | | | | | | | | | | | | | | | | | | | | | | | | | | | | | | | | | | | | | | | | | | | | | | | | | | | | | | | | | | | | | | | | | | | | | | | | | | | | | | | | | | | | | | | | | | | | | | | | | | | | | | | | | | | | | | | | | | | | | | | | | | | | | | | | | | | | | | | | | | | | | | | | | | | | | | | | | | | | | | | | | | | | | | | | | | | | | | | | | | | | | | | | | | | | | | | | | | | | | | | | | | | | | | | | | | | | | | | | | | | | | | | | | | | | | | | | | | | | | | | | | | | | | | | | | | | | | | | | | | | | | | | | | | | | | | | | | | | | | | | | | | | | | | | | | | | | | | | | | | | | | | | | | | | | | | | | | | | | | | | | | | | | | | | | | | | | | | | | | | | | | | | | | | | | | | | | | | | | | | | | | | | | | | | | | | | | | | | | | | | | | | | | | | | | | | | | | | | | | | | | | | | | | | | | | | | | | | | | | | | | | | | | | | | | | | | | | | | | | | | | | | | | | | | | | | | | | | | | | | | | | | | | | | | | | | | | | | | | | | | | | | | | | | | | | | | | | | | | | | | | | | | | | | | | | | | | | | | | | | | | | | | | | | | | | | | | | | | | | | | | | | | | | | | | | | | | | | | | | |
| 92 | 2 | 1:49.141 | 34.750 | 34.888 | 39.503 | 252.9 | 3:15:58.760 | | | | | | | | | | | | | | | | | | | | | | | | | | | | | | | | | | | | | | | | | | | | | | | | | | | | | | | | | | | | | | | | | | | | | | | | | | | | | | | | | | | | | | | | | | | | | | | | | | | | | | | | | | | | | | | | | | | | | | | | | | | | | | | | | | | | | | | | | | | | | | | | | | | | | | | | | | | | | | | | | | | | | | | | | | | | | | | | | | | | | | | | | | | | | | | | | | | | | | | | | | | | | | | | | | | | | | | | | | | | | | | | | | | | | | | | | | | | | | | | | | | | | | | | | | | | | | | | | | | | | | | | | | | | | | | | | | | | | | | | | | | | | | | | | | | | | | | | | | | | | | | | | | | | | | | | | | | | | | | | | | | | | | | | | | | | | | | | | | | | | | | | | | | | | | | | | | | | | | | | | | | | | | | | | | | | | | | | | | | | | | | | | | | | | | | | | | | | | | | | | | | | | | | | | | | | | | | | | | | | | | | | | | | | | | | | | | | | | | | | | | | | | | | | | | | | | | | | | | | | | | | | | | | | | | | | | | | | | | | | | | | | | | | | | | | | | | | | | | | | | | | | | | | | | | | | | | | | | | | | | | | | | | | | | | | | | | | | | | | | | | | | | | | | | | | | | | | | | | | | | | | | | | | | | | | | | | | | | | | | | | | | | | | | | | | | | | | | | | | | | | | | | | | | |
| 93 | 2 | 1:56.493 | B 34.529 | 34.788 | 47.176 | 253.5 | 3:17:55.253 | | | | | | | | | | | | | | | | | | | | | | | | | | | | | | | | | | | | | | | | | | | | | | | | | | | | | | | | | | | | | | | | | | | | | | | | | | | | | | | | | | | | | | | | | | | | | | | | | | | | | | | | | | | | | | | | | | | | | | | | | | | | | | | | | | | | | | | | | | | | | | | | | | | | | | | | | | | | | | | | | | | | | | | | | | | | | | | | | | | | | | | | | | | | | | | | | | | | | | | | | | | | | | | | | | | | | | | | | | | | | | | | | | | | | | | | | | | | | | | | | | | | | | | | | | | | | | | | | | | | | | | | | | | | | | | | | | | | | | | | | | | | | | | | | | | | | | | | | | | | | | | | | | | | | | | | | | | | | | | | | | | | | | | | | | | | | | | | | | | | | | | | | | | | | | | | | | | | | | | | | | | | | | | | | | | | | | | | | | | | | | | | | | | | | | | | | | | | | | | | | | | | | | | | | | | | | | | | | | | | | | | | | | | | | | | | | | | | | | | | | | | | | | | | | | | | | | | | | | | | | | | | | | | | | | | | | | | | | | | | | | | | | | | | | | | | | | | | | | | | | | | | | | | | | | | | | | | | | | | | | | | | | | | | | | | | | | | | | | | | | | | | | | | | | | | | | | | | | | | | | | | | | | | | | | | | | | | | | | | | | | | | | | | | | | | | | | | | | | | | | | | | | | | | |
| 94 | 2 | 2:31.808 | 1:19.453 | 34.124 | 38.231 | | 3:20:27.061 | | | | | | | | | | | | | | | | | | | | | | | | | | | | | | | | | | | | | | | | | | | | | | | | | | | | | | | | | | | | | | | | | | | | | | | | | | | | | | | | | | | | | | | | | | | | | | | | | | | | | | | | | | | | | | | | | | | | | | | | | | | | | | | | | | | | | | | | | | | | | | | | | | | | | | | | | | | | | | | | | | | | | | | | | | | | | | | | | | | | | | | | | | | | | | | | | | | | | | | | | | | | | | | | | | | | | | | | | | | | | | | | | | | | | | | | | | | | | | | | | | | | | | | | | | | | | | | | | | | | | | | | | | | | | | | | | | | | | | | | | | | | | | | | | | | | | | | | | | | | | | | | | | | | | | | | | | | | | | | | | | | | | | | | | | | | | | | | | | | | | | | | | | | | | | | | | | | | | | | | | | | | | | | | | | | | | | | | | | | | | | | | | | | | | | | | | | | | | | | | | | | | | | | | | | | | | | | | | | | | | | | | | | | | | | | | | | | | | | | | | | | | | | | | | | | | | | | | | | | | | | | | | | | | | | | | | | | | | | | | | | | | | | | | | | | | | | | | | | | | | | | | | | | | | | | | | | | | | | | | | | | | | | | | | | | | | | | | | | | | | | | | | | | | | | | | | | | | | | | | | | | | | | | | | | | | | | | | | | | | | | | | | | | | | | | | | | | | | | | | | | | | | | | | |
| 95 | 2 | 1:45.751 | 34.846 | 33.128 | 37.777 | 255.9 | 3:22:12.812 | | | | | | | | | | | | | | | | | | | | | | | | | | | | | | | | | | | | | | | | | | | | | | | | | | | | | | | | | | | | | | | | | | | | | | | | | | | | | | | | | | | | | | | | | | | | | | | | | | | | | | | | | | | | | | | | | | | | | | | | | | | | | | | | | | | | | | | | | | | | | | | | | | | | | | | | | | | | | | | | | | | | | | | | | | | | | | | | | | | | | | | | | | | | | | | | | | | | | | | | | | | | | | | | | | | | | | | | | | | | | | | | | | | | | | | | | | | | | | | | | | | | | | | | | | | | | | | | | | | | | | | | | | | | | | | | | | | | | | | | | | | | | | | | | | | | | | | | | | | | | | | | | | | | | | | | | | | | | | | | | | | | | | | | | | | | | | | | | | | | | | | | | | | | | | | | | | | | | | | | | | | | | | | | | | | | | | | | | | | | | | | | | | | | | | | | | | | | | | | | | | | | | | | | | | | | | | | | | | | | | | | | | | | | | | | | | | | | | | | | | | | | | | | | | | | | | | | | | | | | | | | | | | | | | | | | | | | | | | | | | | | | | | | | | | | | | | | | | | | | | | | | | | | | | | | | | | | | | | | | | | | | | | | | | | | | | | | | | | | | | | | | | | | | | | | | | | | | | | | | | | | | | | | | | | | | | | | | | | | | | | | | | | | | | | | | | | | | | | | | | | | | | | | | |
| 96 | 2 | 1:43.265 | 32.677 | 32.718 | 37.870 | 259.0 | 3:23:56.077 | | | | | | | | | | | | | | | | | | | | | | | | | | | | | | | | | | | | | | | | | | | | | | | | | | | | | | | | | | | | | | | | | | | | | | | | | | | | | | | | | | | | | | | | | | | | | | | | | | | | | | | | | | | | | | | | | | | | | | | | | | | | | | | | | | | | | | | | | | | | | | | | | | | | | | | | | | | | | | | | | | | | | | | | | | | | | | | | | | | | | | | | | | | | | | | | | | | | | | | | | | | | | | | | | | | | | | | | | | | | | | | | | | | | | | | | | | | | | | | | | | | | | | | | | | | | | | | | | | | | | | | | | | | | | | | | | | | | | | | | | | | | | | | | | | | | | | | | | | | | | | | | | | | | | | | | | | | | | | | | | | | | | | | | | | | | | | | | | | | | | | | | | | | | | | | | | | | | | | | | | | | | | | | | | | | | | | | | | | | | | | | | | | | | | | | | | | | | | | | | | | | | | | | | | | | | | | | | | | | | | | | | | | | | | | | | | | | | | | | | | | | | | | | | | | | | | | | | | | | | | | | | | | | | | | | | | | | | | | | | | | | | | | | | | | | | | | | | | | | | | | | | | | | | | | | | | | | | | | | | | | | | | | | | | | | | | | | | | | | | | | | | | | | | | | | | | | | | | | | | | | | | | | | | | | | | | | | | | | | | | | | | | | | | | | | | | | | | | | | | | | | | | | | | |
| 97 | 2 | 1:46.437 | 34.210 | 34.286 | 37.941 | 257.1 | 3:25:42.514 | | | | | | | | | | | | | | | | | | | | | | | | | | | | | | | | | | | | | | | | | | | | | | | | | | | | | | | | | | | | | | | | | | | | | | | | | | | | | | | | | | | | | | | | | | | | | | | | | | | | | | | | | | | | | | | | | | | | | | | | | | | | | | | | | | | | | | | | | | | | | | | | | | | | | | | | | | | | | | | | | | | | | | | | | | | | | | | | | | | | | | | | | | | | | | | | | | | | | | | | | | | | | | | | | | | | | | | | | | | | | | | | | | | | | | | | | | | | | | | | | | | | | | | | | | | | | | | | | | | | | | | | | | | | | | | | | | | | | | | | | | | | | | | | | | | | | | | | | | | | | | | | | | | | | | | | | | | | | | | | | | | | | | | | | | | | | | | | | | | | | | | | | | | | | | | | | | | | | | | | | | | | | | | | | | | | | | | | | | | | | | | | | | | | | | | | | | | | | | | | | | | | | | | | | | | | | | | | | | | | | | | | | | | | | | | | | | | | | | | | | | | | | | | | | | | | | | | | | | | | | | | | | | | | | | | | | | | | | | | | | | | | | | | | | | | | | | | | | | | | | | | | | | | | | | | | | | | | | | | | | | | | | | | | | | | | | | | | | | | | | | | | | | | | | | | | | | | | | | | | | | | | | | | | | | | | | | | | | | | | | | | | | | | | | | | | | | | | | | | | | | | | | | | | |
| 98 | 2 | 1:43.750 | 32.827 | 33.391 | 37.532 | 255.9 | 3:27:26.264 | | | | | | | | | | | | | | | | | | | | | | | | | | | | | | | | | | | | | | | | | | | | | | | | | | | | | | | | | | | | | | | | | | | | | | | | | | | | | | | | | | | | | | | | | | | | | | | | | | | | | | | | | | | | | | | | | | | | | | | | | | | | | | | | | | | | | | | | | | | | | | | | | | | | | | | | | | | | | | | | | | | | | | | | | | | | | | | | | | | | | | | | | | | | | | | | | | | | | | | | | | | | | | | | | | | | | | | | | | | | | | | | | | | | | | | | | | | | | | | | | | | | | | | | | | | | | | | | | | | | | | | | | | | | | | | | | | | | | | | | | | | | | | | | | | | | | | | | | | | | | | | | | | | | | | | | | | | | | | | | | | | | | | | | | | | | | | | | | | | | | | | | | | | | | | | | | | | | | | | | | | | | | | | | | | | | | | | | | | | | | | | | | | | | | | | | | | | | | | | | | | | | | | | | | | | | | | | | | | | | | | | | | | | | | | | | | | | | | | | | | | | | | | | | | | | | | | | | | | | | | | | | | | | | | | | | | | | | | | | | | | | | | | | | | | | | | | | | | | | | | | | | | | | | | | | | | | | | | | | | | | | | | | | | | | | | | | | | | | | | | | | | | | | | | | | | | | | | | | | | | | | | | | | | | | | | | | | | | | | | | | | | | | | | | | | | | | | | | | | | | | | | | | | | |
| 99 | 2 | 1:42.327 | 32.417 | 32.620 | 37.290 | 257.8 | 3:29:08.591 | | | | | | | | | | | | | | | | | | | | | | | | | | | | | | | | | | | | | | | | | | | | | | | | | | | | | | | | | | | | | | | | | | | | | | | | | | | | | | | | | | | | | | | | | | | | | | | | | | | | | | | | | | | | | | | | | | | | | | | | | | | | | | | | | | | | | | | | | | | | | | | | | | | | | | | | | | | | | | | | | | | | | | | | | | | | | | | | | | | | | | | | | | | | | | | | | | | | | | | | | | | | | | | | | | | | | | | | | | | | | | | | | | | | | | | | | | | | | | | | | | | | | | | | | | | | | | | | | | | | | | | | | | | | | | | | | | | | | | | | | | | | | | | | | | | | | | | | | | | | | | | | | | | | | | | | | | | | | | | | | | | | | | | | | | | | | | | | | | | | | | | | | | | | | | | | | | | | | | | | | | | | | | | | | | | | | | | | | | | | | | | | | | | | | | | | | | | | | | | | | | | | | | | | | | | | | | | | | | | | | | | | | | | | | | | | | | | | | | | | | | | | | | | | | | | | | | | | | | | | | | | | | | | | | | | | | | | | | | | | | | | | | | | | | | | | | | | | | | | | | | | | | | | | | | | | | | | | | | | | | | | | | | | | | | | | | | | | | | | | | | | | | | | | | | | | | | | | | | | | | | | | | | | | | | | | | | | | | | | | | | | | | | | | | | | | | | | | | | | | | | | | | | | | |
| 100 | 2 | 1:42.358 | 32.265 | 32.715 | 37.378 | 257.8 | 3:30:50.949 | | | | | | | | | | | | | | | | | | | | | | | | | | | | | | | | | | | | | | | | | | | | | | | | | | | | | | | | | | | | | | | | | | | | | | | | | | | | | | | | | | | | | | | | | | | | | | | | | | | | | | | | | | | | | | | | | | | | | | | | | | | | | | | | | | | | | | | | | | | | | | | | | | | | | | | | | | | | | | | | | | | | | | | | | | | | | | | | | | | | | | | | | | | | | | | | | | | | | | | | | | | | | | | | | | | | | | | | | | | | | | | | | | | | | | | | | | | | | | | | | | | | | | | | | | | | | | | | | | | | | | | | | | | | | | | | | | | | | | | | | | | | | | | | | | | | | | | | | | | | | | | | | | | | | | | | | | | | | | | | | | | | | | | | | | | | | | | | | | | | | | | | | | | | | | | | | | | | | | | | | | | | | | | | | | | | | | | | | | | | | | | | | | | | | | | | | | | | | | | | | | | | | | | | | | | | | | | | | | | | | | | | | | | | | | | | | | | | | | | | | | | | | | | | | | | | | | | | | | | | | | | | | | | | | | | | | | | | | | | | | | | | | | | | | | | | | | | | | | | | | | | | | | | | | | | | | | | | | | | | | | | | | | | | | | | | | | | | | | | | | | | | | | | | | | | | | | | | | | | | | | | | | | | | | | | | | | | | | | | | | | | | | | | | | | | | | | | | | | | | | | | | | | | | |
| 101 | 2 | 1:42.981 | 32.251 | 32.498 | 38.232 | 258.4 | 3:32:33.930 | | | | | | | | | | | | | | | | | | | | | | | | | | | | | | | | | | | | | | | | | | | | | | | | | | | | | | | | | | | | | | | | | | | | | | | | | | | | | | | | | | | | | | | | | | | | | | | | | | | | | | | | | | | | | | | | | | | | | | | | | | | | | | | | | | | | | | | | | | | | | | | | | | | | | | | | | | | | | | | | | | | | | | | | | | | | | | | | | | | | | | | | | | | | | | | | | | | | | | | | | | | | | | | | | | | | | | | | | | | | | | | | | | | | | | | | | | | | | | | | | | | | | | | | | | | | | | | | | | | | | | | | | | | | | | | | | | | | | | | | | | | | | | | | | | | | | | | | | | | | | | | | | | | | | | | | | | | | | | | | | | | | | | | | | | | | | | | | | | | | | | | | | | | | | | | | | | | | | | | | | | | | | | | | | | | | | | | | | | | | | | | | | | | | | | | | | | | | | | | | | | | | | | | | | | | | | | | | | | | | | | | | | | | | | | | | | | | | | | | | | | | | | | | | | | | | | | | | | | | | | | | | | | | | | | | | | | | | | | | | | | | | | | | | | | | | | | | | | | | | | | | | | | | | | | | | | | | | | | | | | | | | | | | | | | | | | | | | | | | | | | | | | | | | | | | | | | | | | | | | | | | | | | | | | | | | | | | | | | | | | | | | | | | | | | | | | | | | | | | | | | | | | | | | |
| 102 | 2 | 1:42.348 | 32.248 | 32.665 | 37.435 | 257.8 | 3:34:16.278 | | | | | | | | | | | | | | | | | | | | | | | | | | | | | | | | | | | | | | | | | | | | | | | | | | | | | | | | | | | | | | | | | | | | | | | | | | | | | | | | | | | | | | | | | | | | | | | | | | | | | | | | | | | | | | | | | | | | | | | | | | | | | | | | | | | | | | | | | | | | | | | | | | | | | | | | | | | | | | | | | | | | | | | | | | | | | | | | | | | | | | | | | | | | | | | | | | | | | | | | | | | | | | | | | | | | | | | | | | | | | | | | | | | | | | | | | | | | | | | | | | | | | | | | | | | | | | | | | | | | | | | | | | | | | | | | | | | | | | | | | | | | | | | | | | | | | | | | | | | | | | | | | | | | | | | | | | | | | | | | | | | | | | | | | | | | | | | | | | | | | | | | | | | | | | | | | | | | | | | | | | | | | | | | | | | | | | | | | | | | | | | | | | | | | | | | | | | | | | | | | | | | | | | | | | | | | | | | | | | | | | | | | | | | | | | | | | | | | | | | | | | | | | | | | | | | | | | | | | | | | | | | | | | | | | | | | | | | | | | | | | | | | | | | | | | | | | | | | | | | | | | | | | | | | | | | | | | | | | | | | | | | | | | | | | | | | | | | | | | | | | | | | | | | | | | | | | | | | | | | | | | | | | | | | | | | | | | | | | | | | | | | | | | | | | | | | | | | | | | | | | | | | | | | |
| 103 | 2 | 1:42.287 | 32.273 | 32.609 | 37.405 | 259.0 | 3:35:58.565 | | | | | | | | | | | | | | | | | | | | | | | | | | | | | | | | | | | | | | | | | | | | | | | | | | | | | | | | | | | | | | | | | | | | | | | | | | | | | | | | | | | | | | | | | | | | | | | | | | | | | | | | | | | | | | | | | | | | | | | | | | | | | | | | | | | | | | | | | | | | | | | | | | | | | | | | | | | | | | | | | | | | | | | | | | | | | | | | | | | | | | | | | | | | | | | | | | | | | | | | | | | | | | | | | | | | | | | | | | | | | | | | | | | | | | | | | | | | | | | | | | | | | | | | | | | | | | | | | | | | | | | | | | | | | | | | | | | | | | | | | | | | | | | | | | | | | | | | | | | | | | | | | | | | | | | | | | | | | | | | | | | | | | | | | | | | | | | | | | | | | | | | | | | | | | | | | | | | | | | | | | | | | | | | | | | | | | | | | | | | | | | | | | | | | | | | | | | | | | | | | | | | | | | | | | | | | | | | | | | | | | | | | | | | | | | | | | | | | | | | | | | | | | | | | | | | | | | | | | | | | | | | | | | | | | | | | | | | | | | | | | | | | | | | | | | | | | | | | | | | | | | | | | | | | | | | | | | | | | | | | | | | | | | | | | | | | | | | | | | | | | | | | | | | | | | | | | | | | | | | | | | | | | | | | | | | | | | | | | | | | | | | | | | | | | | | | | | | | | | | | | | | | | | | |
| 104 | 2 | 1:43.321 | 32.949 | 32.893 | 37.479 | 260.2 | 3:37:41.886 | | | | | | | | | | | | | | | | | | | | | | | | | | | | | | | | | | | | | | | | | | | | | | | | | | | | | | | | | | | | | | | | | | | | | | | | | | | | | | | | | | | | | | | | | | | | | | | | | | | | | | | | | | | | | | | | | | | | | | | | | | | | | | | | | | | | | | | | | | | | | | | | | | | | | | | | | | | | | | | | | | | | | | | | | | | | | | | | | | | | | | | | | | | | | | | | | | | | | | | | | | | | | | | | | | | | | | | | | | | | | | | | | | | | | | | | | | | | | | | | | | | | | | | | | | | | | | | | | | | | | | | | | | | | | | | | | | | | | | | | | | | | | | | | | | | | | | | | | | | | | | | | | | | | | | | | | | | | | | | | | | | | | | | | | | | | | | | | | | | | | | | | | | | | | | | | | | | | | | | | | | | | | | | | | | | | | | | | | | | | | | | | | | | | | | | | | | | | | | | | | | | | | | | | | | | | | | | | | | | | | | | | | | | | | | | | | | | | | | | | | | | | | | | | | | | | | | | | | | | | | | | | | | | | | | | | | | | | | | | | | | | | | | | | | | | | | | | | | | | | | | | | | | | | | | | | | | | | | | | | | | | | | | | | | | | | | | | | | | | | | | | | | | | | | | | | | | | | | | | | | | | | | | | | | | | | | | | | | | | | | | | | | | | | | | | | | | | | | | | | | | | | | | | | |
| 105 | 2 | 1:42.185 | 32.214 | 32.494 | 37.477 | 257.8 | 3:39:24.071 | | | | | | | | | | | | | | | | | | | | | | | | | | | | | | | | | | | | | | | | | | | | | | | | | | | | | | | | | | | | | | | | | | | | | | | | | | | | | | | | | | | | | | | | | | | | | | | | | | | | | | | | | | | | | | | | | | | | | | | | | | | | | | | | | | | | | | | | | | | | | | | | | | | | | | | | | | | | | | | | | | | | | | | | | | | | | | | | | | | | | | | | | | | | | | | | | | | | | | | | | | | | | | | | | | | | | | | | | | | | | | | | | | | | | | | | | | | | | | | | | | | | | | | | | | | | | | | | | | | | | | | | | | | | | | | | | | | | | | | | | | | | | | | | | | | | | | | | | | | | | | | | | | | | | | | | | | | | | | | | | | | | | | | | | | | | | | | | | | | | | | | | | | | | | | | | | | | | | | | | | | | | | | | | | | | | | | | | | | | | | | | | | | | | | | | | | | | | | | | | | | | | | | | | | | | | | | | | | | | | | | | | | | | | | | | | | | | | | | | | | | | | | | | | | | | | | | | | | | | | | | | | | | | | | | | | | | | | | | | | | | | | | | | | | | | | | | | | | | | | | | | | | | | | | | | | | | | | | | | | | | | | | | | | | | | | | | | | | | | | | | | | | | | | | | | | | | | | | | | | | | | | | | | | | | | | | | | | | | | | | | | | | | | | | | | | | | | | | | | | | | | | | | | | |
| 106 | 2 | 1:42.492 | 32.132 | 32.788 | 37.572 | 260.9 | 3:41:06.563 | | | | | | | | | | | | | | | | | | | | | | | | | | | | | | | | | | | | | | | | | | | | | | | | | | | | | | | | | | | | | | | | | | | | | | | | | | | | | | | | | | | | | | | | | | | | | | | | | | | | | | | | | | | | | | | | | | | | | | | | | | | | | | | | | | | | | | | | | | | | | | | | | | | | | | | | | | | | | | | | | | | | | | | | | | | | | | | | | | | | | | | | | | | | | | | | | | | | | | | | | | | | | | | | | | | | | | | | | | | | | | | | | | | | | | | | | | | | | | | | | | | | | | | | | | | | | | | | | | | | | | | | | | | | | | | | | | | | | | | | | | | | | | | | | | | | | | | | | | | | | | | | | | | | | | | | | | | | | | | | | | | | | | | | | | | | | | | | | | | | | | | | | | | | | | | | | | | | | | | | | | | | | | | | | | | | | | | | | | | | | | | | | | | | | | | | | | | | | | | | | | | | | | | | | | | | | | | | | | | | | | | | | | | | | | | | | | | | | | | | | | | | | | | | | | | | | | | | | | | | | | | | | | | | | | | | | | | | | | | | | | | | | | | | | | | | | | | | | | | | | | | | | | | | | | | | | | | | | | | | | | | | | | | | | | | | | | | | | | | | | | | | | | | | | | | | | | | | | | | | | | | | | | | | | | | | | | | | | | | | | | | | | | | | | | | | | | | | | | | | | | | | | | | | |
| 107 | 2 | 1:42.212 | 32.071 | 32.638 | 37.503 | 259.0 | 3:42:48.775 | | | | | | | | | | | | | | | | | | | | | | | | | | | | | | | | | | | | | | | | | | | | | | | | | | | | | | | | | | | | | | | | | | | | | | | | | | | | | | | | | | | | | | | | | | | | | | | | | | | | | | | | | | | | | | | | | | | | | | | | | | | | | | | | | | | | | | | | | | | | | | | | | | | | | | | | | | | | | | | | | | | | | | | | | | | | | | | | | | | | | | | | | | | | | | | | | | | | | | | | | | | | | | | | | | | | | | | | | | | | | | | | | | | | | | | | | | | | | | | | | | | | | | | | | | | | | | | | | | | | | | | | | | | | | | | | | | | | | | | | | | | | | | | | | | | | | | | | | | | | | | | | | | | | | | | | | | | | | | | | | | | | | | | | | | | | | | | | | | | | | | | | | | | | | | | | | | | | | | | | | | | | | | | | | | | | | | | | | | | | | | | | | | | | | | | | | | | | | | | | | | | | | | | | | | | | | | | | | | | | | | | | | | | | | | | | | | | | | | | | | | | | | | | | | | | | | | | | | | | | | | | | | | | | | | | | | | | | | | | | | | | | | | | | | | | | | | | | | | | | | | | | | | | | | | | | | | | | | | | | | | | | | | | | | | | | | | | | | | | | | | | | | | | | | | | | | | | | | | | | | | | | | | | | | | | | | | | | | | | | | | | | | | | | | | | | | | | | | | | | | | | | | | | | |
| 108 | 2 | 1:42.469 | 32.320 | 32.626 | 37.523 | 259.6 | 3:44:31.244 | | | | | | | | | | | | | | | | | | | | | | | | | | | | | | | | | | | | | | | | | | | | | | | | | | | | | | | | | | | | | | | | | | | | | | | | | | | | | | | | | | | | | | | | | | | | | | | | | | | | | | | | | | | | | | | | | | | | | | | | | | | | | | | | | | | | | | | | | | | | | | | | | | | | | | | | | | | | | | | | | | | | | | | | | | | | | | | | | | | | | | | | | | | | | | | | | | | | | | | | | | | | | | | | | | | | | | | | | | | | | | | | | | | | | | | | | | | | | | | | | | | | | | | | | | | | | | | | | | | | | | | | | | | | | | | | | | | | | | | | | | | | | | | | | | | | | | | | | | | | | | | | | | | | | | | | | | | | | | | | | | | | | | | | | | | | | | | | | | | | | | | | | | | | | | | | | | | | | | | | | | | | | | | | | | | | | | | | | | | | | | | | | | | | | | | | | | | | | | | | | | | | | | | | | | | | | | | | | | | | | | | | | | | | | | | | | | | | | | | | | | | | | | | | | | | | | | | | | | | | | | | | | | | | | | | | | | | | | | | | | | | | | | | | | | | | | | | | | | | | | | | | | | | | | | | | | | | | | | | | | | | | | | | | | | | | | | | | | | | | | | | | | | | | | | | | | | | | | | | | | | | | | | | | | | | | | | | | | | | | | | | | | | | | | | | | | | | | | | | | | | | | | | | | |
| 109 | 2 | 1:44.172 | 33.441 | 32.792 | 37.939 | 260.2 | 3:46:15.416 | | | | | | | | | | | | | | | | | | | | | | | | | | | | | | | | | | | | | | | | | | | | | | | | | | | | | | | | | | | | | | | | | | | | | | | | | | | | | | | | | | | | | | | | | | | | | | | | | | | | | | | | | | | | | | | | | | | | | | | | | | | | | | | | | | | | | | | | | | | | | | | | | | | | | | | | | | | | | | | | | | | | | | | | | | | | | | | | | | | | | | | | | | | | | | | | | | | | | | | | | | | | | | | | | | | | | | | | | | | | | | | | | | | | | | | | | | | | | | | | | | | | | | | | | | | | | | | | | | | | | | | | | | | | | | | | | | | | | | | | | | | | | | | | | | | | | | | | | | | | | | | | | | | | | | | | | | | | | | | | | | | | | | | | | | | | | | | | | | | | | | | | | | | | | | | | | | | | | | | | | | | | | | | | | | | | | | | | | | | | | | | | | | | | | | | | | | | | | | | | | | | | | | | | | | | | | | | | | | | | | | | | | | | | | | | | | | | | | | | | | | | | | | | | | | | | | | | | | | | | | | | | | | | | | | | | | | | | | | | | | | | | | | | | | | | | | | | | | | | | | | | | | | | | | | | | | | | | | | | | | | | | | | | | | | | | | | | | | | | | | | | | | | | | | | | | | | | | | | | | | | | | | | | | | | | | | | | | | | | | | | | | | | | | | | | | | | | | | | | | | | | | | | | | |
| 110 | 2 | 1:42.510 | 32.095 | 32.739 | 37.676 | 258.4 | 3:47:57.926 | | | | | | | | | | | | | | | | | | | | | | | | | | | | | | | | | | | | | | | | | | | | | | | | | | | | | | | | | | | | | | | | | | | | | | | | | | | | | | | | | | | | | | | | | | | | | | | | | | | | | | | | | | | | | | | | | | | | | | | | | | | | | | | | | | | | | | | | | | | | | | | | | | | | | | | | | | | | | | | | | | | | | | | | | | | | | | | | | | | | | | | | | | | | | | | | | | | | | | | | | | | | | | | | | | | | | | | | | | | | | | | | | | | | | | | | | | | | | | | | | | | | | | | | | | | | | | | | | | | | | | | | | | | | | | | | | | | | | | | | | | | | | | | | | | | | | | | | | | | | | | | | | | | | | | | | | | | | | | | | | | | | | | | | | | | | | | | | | | | | | | | | | | | | | | | | | | | | | | | | | | | | | | | | | | | | | | | | | | | | | | | | | | | | | | | | | | | | | | | | | | | | | | | | | | | | | | | | | | | | | | | | | | | | | | | | | | | | | | | | | | | | | | | | | | | | | | | | | | | | | | | | | | | | | | | | | | | | | | | | | | | | | | | | | | | | | | | | | | | | | | | | | | | | | | | | | | | | | | | | | | | | | | | | | | | | | | | | | | | | | | | | | | | | | | | | | | | | | | | | | | | | | | | | | | | | | | | | | | | | | | | | | | | | | | | | | | | | | | | | | | | | | | | | |
| 111 | 2 | 2:06.949 | 32.189 | 32.618 | 1:02.142 | 260.2 | 3:50:04.875 | | | | | | | | | | | | | | | | | | | | | | | | | | | | | | | | | | | | | | | | | | | | | | | | | | | | | | | | | | | | | | | | | | | | | | | | | | | | | | | | | | | | | | | | | | | | | | | | | | | | | | | | | | | | | | | | | | | | | | | | | | | | | | | | | | | | | | | | | | | | | | | | | | | | | | | | | | | | | | | | | | | | | | | | | | | | | | | | | | | | | | | | | | | | | | | | | | | | | | | | | | | | | | | | | | | | | | | | | | | | | | | | | | | | | | | | | | | | | | | | | | | | | | | | | | | | | | | | | | | | | | | | | | | | | | | | | | | | | | | | | | | | | | | | | | | | | | | | | | | | | | | | | | | | | | | | | | | | | | | | | | | | | | | | | | | | | | | | | | | | | | | | | | | | | | | | | | | | | | | | | | | | | | | | | | | | | | | | | | | | | | | | | | | | | | | | | | | | | | | | | | | | | | | | | | | | | | | | | | | | | | | | | | | | | | | | | | | | | | | | | | | | | | | | | | | | | | | | | | | | | | | | | | | | | | | | | | | | | | | | | | | | | | | | | | | | | | | | | | | | | | | | | | | | | | | | | | | | | | | | | | | | | | | | | | | | | | | | | | | | | | | | | | | | | | | | | | | | | | | | | | | | | | | | | | | | | | | | | | | | | | | | | | | | | | | | | | | | | | | | | | | | | | | | |
| 112 | 2 | 3:25.396 | 1:11.807 | 1:00.274 | 1:13.315 | | 3:53:30.271 | | | | | | | | | | | | | | | | | | | | | | | | | | | | | | | | | | | | | | | | | | | | | | | | | | | | | | | | | | | | | | | | | | | | | | | | | | | | | | | | | | | | | | | | | | | | | | | | | | | | | | | | | | | | | | | | | | | | | | | | | | | | | | | | | | | | | | | | | | | | | | | | | | | | | | | | | | | | | | | | | | | | | | | | | | | | | | | | | | | | | | | | | | | | | | | | | | | | | | | | | | | | | | | | | | | | | | | | | | | | | | | | | | | | | | | | | | | | | | | | | | | | | | | | | | | | | | | | | | | | | | | | | | | | | | | | | | | | | | | | | | | | | | | | | | | | | | | | | | | | | | | | | | | | | | | | | | | | | | | | | | | | | | | | | | | | | | | | | | | | | | | | | | | | | | | | | | | | | | | | | | | | | | | | | | | | | | | | | | | | | | | | | | | | | | | | | | | | | | | | | | | | | | | | | | | | | | | | | | | | | | | | | | | | | | | | | | | | | | | | | | | | | | | | | | | | | | | | | | | | | | | | | | | | | | | | | | | | | | | | | | | | | | | | | | | | | | | | | | | | | | | | | | | | | | | | | | | | | | | | | | | | | | | | | | | | | | | | | | | | | | | | | | | | | | | | | | | | | | | | | | | | | | | | | | | | | | | | | | | | | | | | | | | | | | | | | | | | | | | | | | | | | | | | |
| 113 | 2 | 3:26.298 | 1:11.898 | 1:00.371 | 1:14.029 | | 3:56:56.569 | | | | | | | | | | | | | | | | | | | | | | | | | | | | | | | | | | | | | | | | | | | | | | | | | | | | | | | | | | | | | | | | | | | | | | | | | | | | | | | | | | | | | | | | | | | | | | | | | | | | | | | | | | | | | | | | | | | | | | | | | | | | | | | | | | | | | | | | | | | | | | | | | | | | | | | | | | | | | | | | | | | | | | | | | | | | | | | | | | | | | | | | | | | | | | | | | | | | | | | | | | | | | | | | | | | | | | | | | | | | | | | | | | | | | | | | | | | | | | | | | | | | | | | | | | | | | | | | | | | | | | | | | | | | | | | | | | | | | | | | | | | | | | | | | | | | | | | | | | | | | | | | | | | | | | | | | | | | | | | | | | | | | | | | | | | | | | | | | | | | | | | | | | | | | | | | | | | | | | | | | | | | | | | | | | | | | | | | | | | | | | | | | | | | | | | | | | | | | | | | | | | | | | | | | | | | | | | | | | | | | | | | | | | | | | | | | | | | | | | | | | | | | | | | | | | | | | | | | | | | | | | | | | | | | | | | | | | | | | | | | | | | | | | | | | | | | | | | | | | | | | | | | | | | | | | | | | | | | | | | | | | | | | | | | | | | | | | | | | | | | | | | | | | | | | | | | | | | | | | | | | | | | | | | | | | | | | | | | | | | | | | | | | | | | | | | | | | | | | | | | | | | | | | | |
| 114 | 2 | 1:51.465 | 40.593 | 32.915 | 37.957 | 192.9 | 3:58:48.034 | | | | | | | | | | | | | | | | | | | | | | | | | | | | | | | | | | | | | | | | | | | | | | | | | | | | | | | | | | | | | | | | | | | | | | | | | | | | | | | | | | | | | | | | | | | | | | | | | | | | | | | | | | | | | | | | | | | | | | | | | | | | | | | | | | | | | | | | | | | | | | | | | | | | | | | | | | | | | | | | | | | | | | | | | | | | | | | | | | | | | | | | | | | | | | | | | | | | | | | | | | | | | | | | | | | | | | | | | | | | | | | | | | | | | | | | | | | | | | | | | | | | | | | | | | | | | | | | | | | | | | | | | | | | | | | | | | | | | | | | | | | | | | | | | | | | | | | | | | | | | | | | | | | | | | | | | | | | | | | | | | | | | | | | | | | | | | | | | | | | | | | | | | | | | | | | | | | | | | | | | | | | | | | | | | | | | | | | | | | | | | | | | | | | | | | | | | | | | | | | | | | | | | | | | | | | | | | | | | | | | | | | | | | | | | | | | | | | | | | | | | | | | | | | | | | | | | | | | | | | | | | | | | | | | | | | | | | | | | | | | | | | | | | | | | | | | | | | | | | | | | | | | | | | | | | | | | | | | | | | | | | | | | | | | | | | | | | | | | | | | | | | | | | | | | | | | | | | | | | | | | | | | | | | | | | | | | | | | | | | | | | | | | | | | | | | | | | | | | | | | | | | | | | | |
| 115 | 2 | 1:42.592 | 32.573 | 32.488 | 37.531 | 259.6 | 4:00:30.626 | | | | | | | | | | | | | | | | | | | | | | | | | | | | | | | | | | | | | | | | | | | | | | | | | | | | | | | | | | | | | | | | | | | | | | | | | | | | | | | | | | | | | | | | | | | | | | | | | | | | | | | | | | | | | | | | | | | | | | | | | | | | | | | | | | | | | | | | | | | | | | | | | | | | | | | | | | | | | | | | | | | | | | | | | | | | | | | | | | | | | | | | | | | | | | | | | | | | | | | | | | | | | | | | | | | | | | | | | | | | | | | | | | | | | | | | | | | | | | | | | | | | | | | | | | | | | | | | | | | | | | | | | | | | | | | | | | | | | | | | | | | | | | | | | | | | | | | | | | | | | | | | | | | | | | | | | | | | | | | | | | | | | | | | | | | | | | | | | | | | | | | | | | | | | | | | | | | | | | | | | | | | | | | | | | | | | | | | | | | | | | | | | | | | | | | | | | | | | | | | | | | | | | | | | | | | | | | | | | | | | | | | | | | | | | | | | | | | | | | | | | | | | | | | | | | | | | | | | | | | | | | | | | | | | | | | | | | | | | | | | | | | | | | | | | | | | | | | | | | | | | | | | | | | | | | | | | | | | | | | | | | | | | | | | | | | | | | | | | | | | | | | | | | | | | | | | | | | | | | | | | | | | | | | | | | | | | | | | | | | | | | | | | | | | | | | | | | | | | | | | | | | | | | | |
| <table border="1"> <thead> <tr> <th colspan="16">33 Rinaldi Racing</th> </tr> <tr> <th colspan="16">1.Christian HOOK</th> </tr> <tr> <th colspan="16">2.Fabrizio CRESTANI</th> </tr> <tr> <th colspan="16">3.Jeroen BLEEKEMOLEN</th> </tr> <tr> <th colspan="16">Ferrari 488 GTE Evo</th> </tr> <tr> <th colspan="16">LMGTE</th> </tr> </thead> <tbody> <tr> <td>1</td> <td>2</td> <td>8:20.461</td> <td>B 7:03.898</td> <td>36.575</td> <td>39.988</td> <td></td> <td>8:20.461</td> <td></td> <td></td> <td></td> <td></td> <td></td> <td></td> <td></td> <td></td> </tr> <tr> <td>2</td> <td>2</td> <td>1:54.188</td> <td>37.499</td> <td>36.893</td> <td>39.796</td> <td>250.0</td> <td>10:14.649</td> <td></td> <td></td> <td></td> <td></td> <td></td> <td></td> <td></td> <td></td> </tr> <tr> <td>3</td> <td>2</td> <td>1:53.491</td> <td>36.608</td> <td>36.194</td> <td>40.689</td> <td>247.7</td> <td>12:08.140</td> <td></td> <td></td> <td></td> <td></td> <td></td> <td></td> <td></td> <td></td> </tr> <tr> <td>4</td> <td>2</td> <td>1:52.012</td> <td>36.889</td> <td>36.062</td> <td>39.061</td> <td>252.3</td> <td>14:00.152</td> <td></td> <td></td> <td></td> <td></td> <td></td> <td></td> <td></td> <td></td> </tr> <tr> <td>5</td> <td>2</td> <td>1:50.635</td> <td>35.885</td> <td>35.525</td> <td>39.225</td> <td>255.3</td> <td>15:50.787</td> <td></td> <td></td> <td></td> <td></td> <td></td> <td></td> <td></td> <td></td> </tr> <tr> <td>6</td> <td>2</td> <td>1:48.503</td> <td>34.576</td> <td>34.707</td> <td>39.220</td> <td>254.1</td> <td>17:39.290</td> <td></td> <td></td> <td></td> <td></td> <td></td> <td></td> <td></td> <td></td> </tr> <tr> <td>7</td> <td>2</td> <td>1:48.630</td> <td>34.315</td> <td>34.571</td> <td>39.744</td> <td>252.9</td> <td>19:27.920</td> <td></td> <td></td> <td></td> <td></td> <td></td> <td></td> <td></td> <td></td> </tr> <tr> <td>8</td> <td>2</td> <td>1:50.891</td> <td>35.371</td> <td>35.010</td> <td>40.510</td> <td>251.7</td> <td>21:18.811</td> <td></td> <td></td> <td></td> <td></td> <td></td> <td></td> <td></td> <td></td> </tr> <tr> <td>9</td> <td>2</td> <td>1:51.164</td> <td>35.527</td> <td>35.647</td> <td>39.990</td> <td>251.7</td> <td>23:09.975</td> <td></td> <td></td> <td></td> <td></td> <td></td> <td></td> <td></td> <td></td> </tr> <tr> <td>10</td> <td>2</td> <td>1:56.805</td> <td>B 35.215</td> <td>35.110</td> <td>46.480</td> <td>251.2</td> <td>25:06.780</td> <td></td> <td></td> <td></td> <td></td> <td></td> <td></td> <td></td> <td></td> </tr> <tr> <td>11</td> <td>2</td> <td>2:42.584</td> <td>1:31.256</td> <td>33.648</td> <td>37.680</td> <td></td> <td>27:49.364</td> <td></td> <td></td> <td></td> <td></td> <td></td> <td></td> <td></td> <td></td> </tr> <tr> <td>12</td> <td>2</td> <td>1:44.665</td> <td>32.977</td> <td>33.754</td> <td>37.934</td> <td>260.2</td> <td>29:34.029</td> <td></td> <td></td> <td></td> <td></td> <td></td> <td></td> <td></td> <td></td> </tr> <tr> <td>13</td> <td>2</td> <td>2:53.692</td> <td>39.587</td> <td>1:00.472</td> <td>1:13.633</td> <td>258.4</td> <td>32:27.721</td> <td></td> <td></td> <td></td> <td></td> <td></td> <td></td> <td></td> <td></td> </tr> <tr> <td>14</td> <td>2</td> <td>3:28.856</td> <td>B 1:12.073</td> <td>1:00.550</td> <td>1:16.233</td> <td></td> <td>35:56.577</td> <td></td> <td></td> <td></td> <td></td> <td></td> <td></td> <td></td> <td></td> </tr> <tr> <td>15</td> <td>1</td> <td>5:02.094</td> <td>2:46.402</td> <td>1:01.179</td> <td>1:14.513</td> <td></td> <td>40:58.671</td> <td></td> <td></td> <td></td> <td></td> <td></td> <td></td> <td></td> <td></td> </tr> <tr> <td>16</td> <td>1</td> <td>2:16.765</td> <td>1:01.457</td> <td>35.913</td> <td>39.395</td> <td></td> <td>43:15.436</td> <td></td> <td></td> <td></td> <td></td> <td></td> <td></td> <td></td> <td></td> </tr> <tr> <td>17</td> <td>1</td> <td>1:46.438</td> <td>33.639</td> <td>34.205</td> <td>38.594</td> <td>254.1</td> <td>45:01.874</td> <td></td> <td></td> <td></td> <td></td> <td></td> <td></td> <td></td> <td></td> </tr> <tr> <td>18</td> <td>1</td> <td>1:48.958</td> <td>33.609</td> <td>35.021</td> <td>40.328</td> <td>254.7</td> <td>46:50.832</td> <td></td> <td></td> <td></td> <td></td> <td></td> <td></td> <td></td> <td></td> </tr> <tr> <td>19</td> <td>1</td> <td>1:46.189</td> <td>33.171</td> <td>34.364</td> <td>38.654</td> <td>255.9</td> <td>48:37.021</td> <td></td> <td></td> <td></td> <td></td> <td></td> <td></td> <td></td> <td></td> </tr> <tr> <td>20</td> <td>1</td> <td>1:46.275</td> <td>33.111</td> <td>34.124</td> <td>39.040</td> <td>257.8</td> <td>50:23.296</td> <td></td> <td></td> <td></td> <td></td> <td></td> <td></td> <td></td> <td></td> </tr> <tr> <td>21</td> <td>1</td> <td>1:46.220</td> <td>33.054</td> <td>34.187</td> <td>38.979</td> <td>257.1</td> <td>52:09.516</td> <td></td> <td></td> <td></td> <td></td> <td></td> <td></td> <td></td> <td></td> </tr> <tr> <td>22</td> <td>1</td> <td>1:45.390</td> <td>32.952</td> <td>33.939</td> <td>38.499</td> <td>257.1</td> <td>53:54.906</td> <td></td> <td></td> <td></td> <td></td> <td></td> <td></td> <td></td> <td></td> </tr> <tr> <td>23</td> <td>1</td> <td>1:46.240</td> <td>33.526</td> <td>34.228</td> <td>38.486</td> <td>254.7</td> <td>55:41.146</td> <td></td> <td></td> <td></td> <td></td> <td></td> <td></td> <td></td> <td></td> </tr> <tr> <td>24</td> <td>1</td> <td>1:46.250</td> <td>32.978</td> <td>33.640</td> <td>39.632</td> <td>255.9</td> <td>57:27.396</td> <td></td> <td></td> <td></td> <td></td> <td></td> <td></td> <td></td> <td></td> </tr> <tr> <td>25</td> <td>1</td> <td>1:45.971</td> <td>33.480</td> <td>34.050</td> <td>38.441</td> <td>255.9</td> <td>59:13.367</td> <td></td> <td></td> <td></td> <td></td> <td></td> <td></td> <td></td> <td></td> </tr> <tr> <td>26</td> <td>1</td> <td>1:47.402</td> <td>33.700</td> <td>34.763</td> <td>38.939</td> <td>255.9</td> <td>1:01:00.769</td> <td></td> <td></td> <td></td> <td></td> <td></td> <td></td> <td></td> <td></td> </tr> <tr> <td>27</td> <td>1</td> <td>1:48.279</td> <td>33.466</td> <td>34.086</td> <td>40.727</td> <td>252.3</td> <td>1:02:49.048</td> <td></td> <td></td> <td></td> <td></td> <td></td> <td></td> <td></td> <td></td> </tr> <tr> <td>28</td> <td>1</td> <td>1:46.839</td> <td>33.739</td> <td>34.558</td> <td>38.542</td> <td>252.9</td> <td>1:04:35.887</td> <td></td> <td></td> <td></td> <td></td> <td></td> <td></td> <td></td> <td></td> </tr> <tr> <td>29</td> <td>1</td> <td>1:47.235</td> <td>34.063</td> <td>34.211</td> <td>38.961</td> <td>255.9</td> <td>1:06:23.122</td> <td></td> <td></td> <td></td> <td></td> <td></td> <td></td> <td></td> <td></td> </tr> <tr> <td>30</td> <td>1</td> <td>1:45.519</td> <td>33.258</td> <td>33.680</td> <td>38.581</td> <td>254.1</td> <td>1:08:08.641</td> <td></td> <td></td> <td></td> <td></td> <td></td> <td></td> <td></td> <td></td> </tr> <tr> <td>31</td> <td>1</td> <td>1:46.372</td> <td>33.002</td> <td>33.582</td> <td>39.788</td> <td>255.3</td> <td>1:09:55.013</td> <td></td> <td></td> <td></td> <td></td> <td></td> <td></td> <td></td> <td></td> </tr> <tr> <td>32</td> <td>1</td> <td>1:47.014</td> <td>33.656</td> <td>33.668</td> <td>39.690</td> <td>251.2</td> <td>1:11:42.027</td></tr></tbody></table> | | | | | | | | | | | | | | | | 33 Rinaldi Racing | | | | | | | | | | | | | | | | 1.Christian HOOK | | | | | | | | | | | | | | | | 2.Fabrizio CRESTANI | | | | | | | | | | | | | | | | 3.Jeroen BLEEKEMOLEN | | | | | | | | | | | | | | | | Ferrari 488 GTE Evo | | | | | | | | | | | | | | | | LMGTE | | | | | | | | | | | | | | | | 1 | 2 | 8:20.461 | B 7:03.898 | 36.575 | 39.988 | | 8:20.461 | | | | | | | | | 2 | 2 | 1:54.188 | 37.499 | 36.893 | 39.796 | 250.0 | 10:14.649 | | | | | | | | | 3 | 2 | 1:53.491 | 36.608 | 36.194 | 40.689 | 247.7 | 12:08.140 | | | | | | | | | 4 | 2 | 1:52.012 | 36.889 | 36.062 | 39.061 | 252.3 | 14:00.152 | | | | | | | | | 5 | 2 | 1:50.635 | 35.885 | 35.525 | 39.225 | 255.3 | 15:50.787 | | | | | | | | | 6 | 2 | 1:48.503 | 34.576 | 34.707 | 39.220 | 254.1 | 17:39.290 | | | | | | | | | 7 | 2 | 1:48.630 | 34.315 | 34.571 | 39.744 | 252.9 | 19:27.920 | | | | | | | | | 8 | 2 | 1:50.891 | 35.371 | 35.010 | 40.510 | 251.7 | 21:18.811 | | | | | | | | | 9 | 2 | 1:51.164 | 35.527 | 35.647 | 39.990 | 251.7 | 23:09.975 | | | | | | | | | 10 | 2 | 1:56.805 | B 35.215 | 35.110 | 46.480 | 251.2 | 25:06.780 | | | | | | | | | 11 | 2 | 2:42.584 | 1:31.256 | 33.648 | 37.680 | | 27:49.364 | | | | | | | | | 12 | 2 | 1:44.665 | 32.977 | 33.754 | 37.934 | 260.2 | 29:34.029 | | | | | | | | | 13 | 2 | 2:53.692 | 39.587 | 1:00.472 | 1:13.633 | 258.4 | 32:27.721 | | | | | | | | | 14 | 2 | 3:28.856 | B 1:12.073 | 1:00.550 | 1:16.233 | | 35:56.577 | | | | | | | | | 15 | 1 | 5:02.094 | 2:46.402 | 1:01.179 | 1:14.513 | | 40:58.671 | | | | | | | | | 16 | 1 | 2:16.765 | 1:01.457 | 35.913 | 39.395 | | 43:15.436 | | | | | | | | | 17 | 1 | 1:46.438 | 33.639 | 34.205 | 38.594 | 254.1 | 45:01.874 | | | | | | | | | 18 | 1 | 1:48.958 | 33.609 | 35.021 | 40.328 | 254.7 | 46:50.832 | | | | | | | | | 19 | 1 | 1:46.189 | 33.171 | 34.364 | 38.654 | 255.9 | 48:37.021 | | | | | | | | | 20 | 1 | 1:46.275 | 33.111 | 34.124 | 39.040 | 257.8 | 50:23.296 | | | | | | | | | 21 | 1 | 1:46.220 | 33.054 | 34.187 | 38.979 | 257.1 | 52:09.516 | | | | | | | | | 22 | 1 | 1:45.390 | 32.952 | 33.939 | 38.499 | 257.1 | 53:54.906 | | | | | | | | | 23 | 1 | 1:46.240 | 33.526 | 34.228 | 38.486 | 254.7 | 55:41.146 | | | | | | | | | 24 | 1 | 1:46.250 | 32.978 | 33.640 | 39.632 | 255.9 | 57:27.396 | | | | | | | | | 25 | 1 | 1:45.971 | 33.480 | 34.050 | 38.441 | 255.9 | 59:13.367 | | | | | | | | | 26 | 1 | 1:47.402 | 33.700 | 34.763 | 38.939 | 255.9 | 1:01:00.769 | | | | | | | | | 27 | 1 | 1:48.279 | 33.466 | 34.086 | 40.727 | 252.3 | 1:02:49.048 | | | | | | | | | 28 | 1 | 1:46.839 | 33.739 | 34.558 | 38.542 | 252.9 | 1:04:35.887 | | | | | | | | | 29 | 1 | 1:47.235 | 34.063 | 34.211 | 38.961 | 255.9 | 1:06:23.122 | | | | | | | | | 30 | 1 | 1:45.519 | 33.258 | 33.680 | 38.581 | 254.1 | 1:08:08.641 | | | | | | | | | 31 | 1 | 1:46.372 | 33.002 | 33.582 | 39.788 | 255.3 | 1:09:55.013 | | | | | | | | | 32 | 1 | 1:47.014 | 33.656 | 33.668 | 39.690 | 251.2 | 1:11:42.027 |
| 33 Rinaldi Racing | | | | | | | | | | | | | | | | | | | | | | | | | | | | | | | | | | | | | | | | | | | | | | | | | | | | | | | | | | | | | | | | | | | | | | | | | | | | | | | | | | | | | | | | | | | | | | | | | | | | | | | | | | | | | | | | | | | | | | | | | | | | | | | | | | | | | | | | | | | | | | | | | | | | | | | | | | | | | | | | | | | | | | | | | | | | | | | | | | | | | | | | | | | | | | | | | | | | | | | | | | | | | | | | | | | | | | | | | | | | | | | | | | | | | | | | | | | | | | | | | | | | | | | | | | | | | | | | | | | | | | | | | | | | | | | | | | | | | | | | | | | | | | | | | | | | | | | | | | | | | | | | | | | | | | | | | | | | | | | | | | | | | | | | | | | | | | | | | | | | | | | | | | | | | | | | | | | | | | | | | | | | | | | | | | | | | | | | | | | | | | | | | | | | | | | | | | | | | | | | | | | | | | | | | | | | | | | | | | | | | | | | | | | | | | | | | | | | | | | | | | | | | | | | | | | | | | | | | | | | | | | | | | | | | | | | | | | | | | | | | | | | | | | | | | | | | | | | | | | | | | | | | | | | | | | | | | | | | | | | | | | | | | | | | | | | | | | | | | | | | | | | | | | | | | | | | | | | | | | | | | | | | | | | | | | | | | | | | | | | | | | | | | | | | | | | | | | | | | | | | | | | | | | | | | | | | | | |
| 1.Christian HOOK | | | | | | | | | | | | | | | | | | | | | | | | | | | | | | | | | | | | | | | | | | | | | | | | | | | | | | | | | | | | | | | | | | | | | | | | | | | | | | | | | | | | | | | | | | | | | | | | | | | | | | | | | | | | | | | | | | | | | | | | | | | | | | | | | | | | | | | | | | | | | | | | | | | | | | | | | | | | | | | | | | | | | | | | | | | | | | | | | | | | | | | | | | | | | | | | | | | | | | | | | | | | | | | | | | | | | | | | | | | | | | | | | | | | | | | | | | | | | | | | | | | | | | | | | | | | | | | | | | | | | | | | | | | | | | | | | | | | | | | | | | | | | | | | | | | | | | | | | | | | | | | | | | | | | | | | | | | | | | | | | | | | | | | | | | | | | | | | | | | | | | | | | | | | | | | | | | | | | | | | | | | | | | | | | | | | | | | | | | | | | | | | | | | | | | | | | | | | | | | | | | | | | | | | | | | | | | | | | | | | | | | | | | | | | | | | | | | | | | | | | | | | | | | | | | | | | | | | | | | | | | | | | | | | | | | | | | | | | | | | | | | | | | | | | | | | | | | | | | | | | | | | | | | | | | | | | | | | | | | | | | | | | | | | | | | | | | | | | | | | | | | | | | | | | | | | | | | | | | | | | | | | | | | | | | | | | | | | | | | | | | | | | | | | | | | | | | | | | | | | | | | | | | | | | | | | | | | |
| 2.Fabrizio CRESTANI | | | | | | | | | | | | | | | | | | | | | | | | | | | | | | | | | | | | | | | | | | | | | | | | | | | | | | | | | | | | | | | | | | | | | | | | | | | | | | | | | | | | | | | | | | | | | | | | | | | | | | | | | | | | | | | | | | | | | | | | | | | | | | | | | | | | | | | | | | | | | | | | | | | | | | | | | | | | | | | | | | | | | | | | | | | | | | | | | | | | | | | | | | | | | | | | | | | | | | | | | | | | | | | | | | | | | | | | | | | | | | | | | | | | | | | | | | | | | | | | | | | | | | | | | | | | | | | | | | | | | | | | | | | | | | | | | | | | | | | | | | | | | | | | | | | | | | | | | | | | | | | | | | | | | | | | | | | | | | | | | | | | | | | | | | | | | | | | | | | | | | | | | | | | | | | | | | | | | | | | | | | | | | | | | | | | | | | | | | | | | | | | | | | | | | | | | | | | | | | | | | | | | | | | | | | | | | | | | | | | | | | | | | | | | | | | | | | | | | | | | | | | | | | | | | | | | | | | | | | | | | | | | | | | | | | | | | | | | | | | | | | | | | | | | | | | | | | | | | | | | | | | | | | | | | | | | | | | | | | | | | | | | | | | | | | | | | | | | | | | | | | | | | | | | | | | | | | | | | | | | | | | | | | | | | | | | | | | | | | | | | | | | | | | | | | | | | | | | | | | | | | | | | | | | | | | | | | |
| 3.Jeroen BLEEKEMOLEN | | | | | | | | | | | | | | | | | | | | | | | | | | | | | | | | | | | | | | | | | | | | | | | | | | | | | | | | | | | | | | | | | | | | | | | | | | | | | | | | | | | | | | | | | | | | | | | | | | | | | | | | | | | | | | | | | | | | | | | | | | | | | | | | | | | | | | | | | | | | | | | | | | | | | | | | | | | | | | | | | | | | | | | | | | | | | | | | | | | | | | | | | | | | | | | | | | | | | | | | | | | | | | | | | | | | | | | | | | | | | | | | | | | | | | | | | | | | | | | | | | | | | | | | | | | | | | | | | | | | | | | | | | | | | | | | | | | | | | | | | | | | | | | | | | | | | | | | | | | | | | | | | | | | | | | | | | | | | | | | | | | | | | | | | | | | | | | | | | | | | | | | | | | | | | | | | | | | | | | | | | | | | | | | | | | | | | | | | | | | | | | | | | | | | | | | | | | | | | | | | | | | | | | | | | | | | | | | | | | | | | | | | | | | | | | | | | | | | | | | | | | | | | | | | | | | | | | | | | | | | | | | | | | | | | | | | | | | | | | | | | | | | | | | | | | | | | | | | | | | | | | | | | | | | | | | | | | | | | | | | | | | | | | | | | | | | | | | | | | | | | | | | | | | | | | | | | | | | | | | | | | | | | | | | | | | | | | | | | | | | | | | | | | | | | | | | | | | | | | | | | | | | | | | | | | | | | | |
| Ferrari 488 GTE Evo | | | | | | | | | | | | | | | | | | | | | | | | | | | | | | | | | | | | | | | | | | | | | | | | | | | | | | | | | | | | | | | | | | | | | | | | | | | | | | | | | | | | | | | | | | | | | | | | | | | | | | | | | | | | | | | | | | | | | | | | | | | | | | | | | | | | | | | | | | | | | | | | | | | | | | | | | | | | | | | | | | | | | | | | | | | | | | | | | | | | | | | | | | | | | | | | | | | | | | | | | | | | | | | | | | | | | | | | | | | | | | | | | | | | | | | | | | | | | | | | | | | | | | | | | | | | | | | | | | | | | | | | | | | | | | | | | | | | | | | | | | | | | | | | | | | | | | | | | | | | | | | | | | | | | | | | | | | | | | | | | | | | | | | | | | | | | | | | | | | | | | | | | | | | | | | | | | | | | | | | | | | | | | | | | | | | | | | | | | | | | | | | | | | | | | | | | | | | | | | | | | | | | | | | | | | | | | | | | | | | | | | | | | | | | | | | | | | | | | | | | | | | | | | | | | | | | | | | | | | | | | | | | | | | | | | | | | | | | | | | | | | | | | | | | | | | | | | | | | | | | | | | | | | | | | | | | | | | | | | | | | | | | | | | | | | | | | | | | | | | | | | | | | | | | | | | | | | | | | | | | | | | | | | | | | | | | | | | | | | | | | | | | | | | | | | | | | | | | | | | | | | | | | | | | | | | | | | |
| LMGTE | | | | | | | | | | | | | | | | | | | | | | | | | | | | | | | | | | | | | | | | | | | | | | | | | | | | | | | | | | | | | | | | | | | | | | | | | | | | | | | | | | | | | | | | | | | | | | | | | | | | | | | | | | | | | | | | | | | | | | | | | | | | | | | | | | | | | | | | | | | | | | | | | | | | | | | | | | | | | | | | | | | | | | | | | | | | | | | | | | | | | | | | | | | | | | | | | | | | | | | | | | | | | | | | | | | | | | | | | | | | | | | | | | | | | | | | | | | | | | | | | | | | | | | | | | | | | | | | | | | | | | | | | | | | | | | | | | | | | | | | | | | | | | | | | | | | | | | | | | | | | | | | | | | | | | | | | | | | | | | | | | | | | | | | | | | | | | | | | | | | | | | | | | | | | | | | | | | | | | | | | | | | | | | | | | | | | | | | | | | | | | | | | | | | | | | | | | | | | | | | | | | | | | | | | | | | | | | | | | | | | | | | | | | | | | | | | | | | | | | | | | | | | | | | | | | | | | | | | | | | | | | | | | | | | | | | | | | | | | | | | | | | | | | | | | | | | | | | | | | | | | | | | | | | | | | | | | | | | | | | | | | | | | | | | | | | | | | | | | | | | | | | | | | | | | | | | | | | | | | | | | | | | | | | | | | | | | | | | | | | | | | | | | | | | | | | | | | | | | | | | | | | | | | | | | | | | | | |
| 1 | 2 | 8:20.461 | B 7:03.898 | 36.575 | 39.988 | | 8:20.461 | | | | | | | | | | | | | | | | | | | | | | | | | | | | | | | | | | | | | | | | | | | | | | | | | | | | | | | | | | | | | | | | | | | | | | | | | | | | | | | | | | | | | | | | | | | | | | | | | | | | | | | | | | | | | | | | | | | | | | | | | | | | | | | | | | | | | | | | | | | | | | | | | | | | | | | | | | | | | | | | | | | | | | | | | | | | | | | | | | | | | | | | | | | | | | | | | | | | | | | | | | | | | | | | | | | | | | | | | | | | | | | | | | | | | | | | | | | | | | | | | | | | | | | | | | | | | | | | | | | | | | | | | | | | | | | | | | | | | | | | | | | | | | | | | | | | | | | | | | | | | | | | | | | | | | | | | | | | | | | | | | | | | | | | | | | | | | | | | | | | | | | | | | | | | | | | | | | | | | | | | | | | | | | | | | | | | | | | | | | | | | | | | | | | | | | | | | | | | | | | | | | | | | | | | | | | | | | | | | | | | | | | | | | | | | | | | | | | | | | | | | | | | | | | | | | | | | | | | | | | | | | | | | | | | | | | | | | | | | | | | | | | | | | | | | | | | | | | | | | | | | | | | | | | | | | | | | | | | | | | | | | | | | | | | | | | | | | | | | | | | | | | | | | | | | | | | | | | | | | | | | | | | | | | | | | | | | | | | | | | | | | | | | | | | | | | | | | | | | | | | | | | | | | | |
| 2 | 2 | 1:54.188 | 37.499 | 36.893 | 39.796 | 250.0 | 10:14.649 | | | | | | | | | | | | | | | | | | | | | | | | | | | | | | | | | | | | | | | | | | | | | | | | | | | | | | | | | | | | | | | | | | | | | | | | | | | | | | | | | | | | | | | | | | | | | | | | | | | | | | | | | | | | | | | | | | | | | | | | | | | | | | | | | | | | | | | | | | | | | | | | | | | | | | | | | | | | | | | | | | | | | | | | | | | | | | | | | | | | | | | | | | | | | | | | | | | | | | | | | | | | | | | | | | | | | | | | | | | | | | | | | | | | | | | | | | | | | | | | | | | | | | | | | | | | | | | | | | | | | | | | | | | | | | | | | | | | | | | | | | | | | | | | | | | | | | | | | | | | | | | | | | | | | | | | | | | | | | | | | | | | | | | | | | | | | | | | | | | | | | | | | | | | | | | | | | | | | | | | | | | | | | | | | | | | | | | | | | | | | | | | | | | | | | | | | | | | | | | | | | | | | | | | | | | | | | | | | | | | | | | | | | | | | | | | | | | | | | | | | | | | | | | | | | | | | | | | | | | | | | | | | | | | | | | | | | | | | | | | | | | | | | | | | | | | | | | | | | | | | | | | | | | | | | | | | | | | | | | | | | | | | | | | | | | | | | | | | | | | | | | | | | | | | | | | | | | | | | | | | | | | | | | | | | | | | | | | | | | | | | | | | | | | | | | | | | | | | | | | | | | | | | | | |
| 3 | 2 | 1:53.491 | 36.608 | 36.194 | 40.689 | 247.7 | 12:08.140 | | | | | | | | | | | | | | | | | | | | | | | | | | | | | | | | | | | | | | | | | | | | | | | | | | | | | | | | | | | | | | | | | | | | | | | | | | | | | | | | | | | | | | | | | | | | | | | | | | | | | | | | | | | | | | | | | | | | | | | | | | | | | | | | | | | | | | | | | | | | | | | | | | | | | | | | | | | | | | | | | | | | | | | | | | | | | | | | | | | | | | | | | | | | | | | | | | | | | | | | | | | | | | | | | | | | | | | | | | | | | | | | | | | | | | | | | | | | | | | | | | | | | | | | | | | | | | | | | | | | | | | | | | | | | | | | | | | | | | | | | | | | | | | | | | | | | | | | | | | | | | | | | | | | | | | | | | | | | | | | | | | | | | | | | | | | | | | | | | | | | | | | | | | | | | | | | | | | | | | | | | | | | | | | | | | | | | | | | | | | | | | | | | | | | | | | | | | | | | | | | | | | | | | | | | | | | | | | | | | | | | | | | | | | | | | | | | | | | | | | | | | | | | | | | | | | | | | | | | | | | | | | | | | | | | | | | | | | | | | | | | | | | | | | | | | | | | | | | | | | | | | | | | | | | | | | | | | | | | | | | | | | | | | | | | | | | | | | | | | | | | | | | | | | | | | | | | | | | | | | | | | | | | | | | | | | | | | | | | | | | | | | | | | | | | | | | | | | | | | | | | | | | | | | |
| 4 | 2 | 1:52.012 | 36.889 | 36.062 | 39.061 | 252.3 | 14:00.152 | | | | | | | | | | | | | | | | | | | | | | | | | | | | | | | | | | | | | | | | | | | | | | | | | | | | | | | | | | | | | | | | | | | | | | | | | | | | | | | | | | | | | | | | | | | | | | | | | | | | | | | | | | | | | | | | | | | | | | | | | | | | | | | | | | | | | | | | | | | | | | | | | | | | | | | | | | | | | | | | | | | | | | | | | | | | | | | | | | | | | | | | | | | | | | | | | | | | | | | | | | | | | | | | | | | | | | | | | | | | | | | | | | | | | | | | | | | | | | | | | | | | | | | | | | | | | | | | | | | | | | | | | | | | | | | | | | | | | | | | | | | | | | | | | | | | | | | | | | | | | | | | | | | | | | | | | | | | | | | | | | | | | | | | | | | | | | | | | | | | | | | | | | | | | | | | | | | | | | | | | | | | | | | | | | | | | | | | | | | | | | | | | | | | | | | | | | | | | | | | | | | | | | | | | | | | | | | | | | | | | | | | | | | | | | | | | | | | | | | | | | | | | | | | | | | | | | | | | | | | | | | | | | | | | | | | | | | | | | | | | | | | | | | | | | | | | | | | | | | | | | | | | | | | | | | | | | | | | | | | | | | | | | | | | | | | | | | | | | | | | | | | | | | | | | | | | | | | | | | | | | | | | | | | | | | | | | | | | | | | | | | | | | | | | | | | | | | | | | | | | | | | | | | | |
| 5 | 2 | 1:50.635 | 35.885 | 35.525 | 39.225 | 255.3 | 15:50.787 | | | | | | | | | | | | | | | | | | | | | | | | | | | | | | | | | | | | | | | | | | | | | | | | | | | | | | | | | | | | | | | | | | | | | | | | | | | | | | | | | | | | | | | | | | | | | | | | | | | | | | | | | | | | | | | | | | | | | | | | | | | | | | | | | | | | | | | | | | | | | | | | | | | | | | | | | | | | | | | | | | | | | | | | | | | | | | | | | | | | | | | | | | | | | | | | | | | | | | | | | | | | | | | | | | | | | | | | | | | | | | | | | | | | | | | | | | | | | | | | | | | | | | | | | | | | | | | | | | | | | | | | | | | | | | | | | | | | | | | | | | | | | | | | | | | | | | | | | | | | | | | | | | | | | | | | | | | | | | | | | | | | | | | | | | | | | | | | | | | | | | | | | | | | | | | | | | | | | | | | | | | | | | | | | | | | | | | | | | | | | | | | | | | | | | | | | | | | | | | | | | | | | | | | | | | | | | | | | | | | | | | | | | | | | | | | | | | | | | | | | | | | | | | | | | | | | | | | | | | | | | | | | | | | | | | | | | | | | | | | | | | | | | | | | | | | | | | | | | | | | | | | | | | | | | | | | | | | | | | | | | | | | | | | | | | | | | | | | | | | | | | | | | | | | | | | | | | | | | | | | | | | | | | | | | | | | | | | | | | | | | | | | | | | | | | | | | | | | | | | | | | | | | | | |
| 6 | 2 | 1:48.503 | 34.576 | 34.707 | 39.220 | 254.1 | 17:39.290 | | | | | | | | | | | | | | | | | | | | | | | | | | | | | | | | | | | | | | | | | | | | | | | | | | | | | | | | | | | | | | | | | | | | | | | | | | | | | | | | | | | | | | | | | | | | | | | | | | | | | | | | | | | | | | | | | | | | | | | | | | | | | | | | | | | | | | | | | | | | | | | | | | | | | | | | | | | | | | | | | | | | | | | | | | | | | | | | | | | | | | | | | | | | | | | | | | | | | | | | | | | | | | | | | | | | | | | | | | | | | | | | | | | | | | | | | | | | | | | | | | | | | | | | | | | | | | | | | | | | | | | | | | | | | | | | | | | | | | | | | | | | | | | | | | | | | | | | | | | | | | | | | | | | | | | | | | | | | | | | | | | | | | | | | | | | | | | | | | | | | | | | | | | | | | | | | | | | | | | | | | | | | | | | | | | | | | | | | | | | | | | | | | | | | | | | | | | | | | | | | | | | | | | | | | | | | | | | | | | | | | | | | | | | | | | | | | | | | | | | | | | | | | | | | | | | | | | | | | | | | | | | | | | | | | | | | | | | | | | | | | | | | | | | | | | | | | | | | | | | | | | | | | | | | | | | | | | | | | | | | | | | | | | | | | | | | | | | | | | | | | | | | | | | | | | | | | | | | | | | | | | | | | | | | | | | | | | | | | | | | | | | | | | | | | | | | | | | | | | | | | | | | | | | |
| 7 | 2 | 1:48.630 | 34.315 | 34.571 | 39.744 | 252.9 | 19:27.920 | | | | | | | | | | | | | | | | | | | | | | | | | | | | | | | | | | | | | | | | | | | | | | | | | | | | | | | | | | | | | | | | | | | | | | | | | | | | | | | | | | | | | | | | | | | | | | | | | | | | | | | | | | | | | | | | | | | | | | | | | | | | | | | | | | | | | | | | | | | | | | | | | | | | | | | | | | | | | | | | | | | | | | | | | | | | | | | | | | | | | | | | | | | | | | | | | | | | | | | | | | | | | | | | | | | | | | | | | | | | | | | | | | | | | | | | | | | | | | | | | | | | | | | | | | | | | | | | | | | | | | | | | | | | | | | | | | | | | | | | | | | | | | | | | | | | | | | | | | | | | | | | | | | | | | | | | | | | | | | | | | | | | | | | | | | | | | | | | | | | | | | | | | | | | | | | | | | | | | | | | | | | | | | | | | | | | | | | | | | | | | | | | | | | | | | | | | | | | | | | | | | | | | | | | | | | | | | | | | | | | | | | | | | | | | | | | | | | | | | | | | | | | | | | | | | | | | | | | | | | | | | | | | | | | | | | | | | | | | | | | | | | | | | | | | | | | | | | | | | | | | | | | | | | | | | | | | | | | | | | | | | | | | | | | | | | | | | | | | | | | | | | | | | | | | | | | | | | | | | | | | | | | | | | | | | | | | | | | | | | | | | | | | | | | | | | | | | | | | | | | | | | | | | | |
| 8 | 2 | 1:50.891 | 35.371 | 35.010 | 40.510 | 251.7 | 21:18.811 | | | | | | | | | | | | | | | | | | | | | | | | | | | | | | | | | | | | | | | | | | | | | | | | | | | | | | | | | | | | | | | | | | | | | | | | | | | | | | | | | | | | | | | | | | | | | | | | | | | | | | | | | | | | | | | | | | | | | | | | | | | | | | | | | | | | | | | | | | | | | | | | | | | | | | | | | | | | | | | | | | | | | | | | | | | | | | | | | | | | | | | | | | | | | | | | | | | | | | | | | | | | | | | | | | | | | | | | | | | | | | | | | | | | | | | | | | | | | | | | | | | | | | | | | | | | | | | | | | | | | | | | | | | | | | | | | | | | | | | | | | | | | | | | | | | | | | | | | | | | | | | | | | | | | | | | | | | | | | | | | | | | | | | | | | | | | | | | | | | | | | | | | | | | | | | | | | | | | | | | | | | | | | | | | | | | | | | | | | | | | | | | | | | | | | | | | | | | | | | | | | | | | | | | | | | | | | | | | | | | | | | | | | | | | | | | | | | | | | | | | | | | | | | | | | | | | | | | | | | | | | | | | | | | | | | | | | | | | | | | | | | | | | | | | | | | | | | | | | | | | | | | | | | | | | | | | | | | | | | | | | | | | | | | | | | | | | | | | | | | | | | | | | | | | | | | | | | | | | | | | | | | | | | | | | | | | | | | | | | | | | | | | | | | | | | | | | | | | | | | | | | | | | | | |
| 9 | 2 | 1:51.164 | 35.527 | 35.647 | 39.990 | 251.7 | 23:09.975 | | | | | | | | | | | | | | | | | | | | | | | | | | | | | | | | | | | | | | | | | | | | | | | | | | | | | | | | | | | | | | | | | | | | | | | | | | | | | | | | | | | | | | | | | | | | | | | | | | | | | | | | | | | | | | | | | | | | | | | | | | | | | | | | | | | | | | | | | | | | | | | | | | | | | | | | | | | | | | | | | | | | | | | | | | | | | | | | | | | | | | | | | | | | | | | | | | | | | | | | | | | | | | | | | | | | | | | | | | | | | | | | | | | | | | | | | | | | | | | | | | | | | | | | | | | | | | | | | | | | | | | | | | | | | | | | | | | | | | | | | | | | | | | | | | | | | | | | | | | | | | | | | | | | | | | | | | | | | | | | | | | | | | | | | | | | | | | | | | | | | | | | | | | | | | | | | | | | | | | | | | | | | | | | | | | | | | | | | | | | | | | | | | | | | | | | | | | | | | | | | | | | | | | | | | | | | | | | | | | | | | | | | | | | | | | | | | | | | | | | | | | | | | | | | | | | | | | | | | | | | | | | | | | | | | | | | | | | | | | | | | | | | | | | | | | | | | | | | | | | | | | | | | | | | | | | | | | | | | | | | | | | | | | | | | | | | | | | | | | | | | | | | | | | | | | | | | | | | | | | | | | | | | | | | | | | | | | | | | | | | | | | | | | | | | | | | | | | | | | | | | | | | | | | |
| 10 | 2 | 1:56.805 | B 35.215 | 35.110 | 46.480 | 251.2 | 25:06.780 | | | | | | | | | | | | | | | | | | | | | | | | | | | | | | | | | | | | | | | | | | | | | | | | | | | | | | | | | | | | | | | | | | | | | | | | | | | | | | | | | | | | | | | | | | | | | | | | | | | | | | | | | | | | | | | | | | | | | | | | | | | | | | | | | | | | | | | | | | | | | | | | | | | | | | | | | | | | | | | | | | | | | | | | | | | | | | | | | | | | | | | | | | | | | | | | | | | | | | | | | | | | | | | | | | | | | | | | | | | | | | | | | | | | | | | | | | | | | | | | | | | | | | | | | | | | | | | | | | | | | | | | | | | | | | | | | | | | | | | | | | | | | | | | | | | | | | | | | | | | | | | | | | | | | | | | | | | | | | | | | | | | | | | | | | | | | | | | | | | | | | | | | | | | | | | | | | | | | | | | | | | | | | | | | | | | | | | | | | | | | | | | | | | | | | | | | | | | | | | | | | | | | | | | | | | | | | | | | | | | | | | | | | | | | | | | | | | | | | | | | | | | | | | | | | | | | | | | | | | | | | | | | | | | | | | | | | | | | | | | | | | | | | | | | | | | | | | | | | | | | | | | | | | | | | | | | | | | | | | | | | | | | | | | | | | | | | | | | | | | | | | | | | | | | | | | | | | | | | | | | | | | | | | | | | | | | | | | | | | | | | | | | | | | | | | | | | | | | | | | | | | | | | | | |
| 11 | 2 | 2:42.584 | 1:31.256 | 33.648 | 37.680 | | 27:49.364 | | | | | | | | | | | | | | | | | | | | | | | | | | | | | | | | | | | | | | | | | | | | | | | | | | | | | | | | | | | | | | | | | | | | | | | | | | | | | | | | | | | | | | | | | | | | | | | | | | | | | | | | | | | | | | | | | | | | | | | | | | | | | | | | | | | | | | | | | | | | | | | | | | | | | | | | | | | | | | | | | | | | | | | | | | | | | | | | | | | | | | | | | | | | | | | | | | | | | | | | | | | | | | | | | | | | | | | | | | | | | | | | | | | | | | | | | | | | | | | | | | | | | | | | | | | | | | | | | | | | | | | | | | | | | | | | | | | | | | | | | | | | | | | | | | | | | | | | | | | | | | | | | | | | | | | | | | | | | | | | | | | | | | | | | | | | | | | | | | | | | | | | | | | | | | | | | | | | | | | | | | | | | | | | | | | | | | | | | | | | | | | | | | | | | | | | | | | | | | | | | | | | | | | | | | | | | | | | | | | | | | | | | | | | | | | | | | | | | | | | | | | | | | | | | | | | | | | | | | | | | | | | | | | | | | | | | | | | | | | | | | | | | | | | | | | | | | | | | | | | | | | | | | | | | | | | | | | | | | | | | | | | | | | | | | | | | | | | | | | | | | | | | | | | | | | | | | | | | | | | | | | | | | | | | | | | | | | | | | | | | | | | | | | | | | | | | | | | | | | | | | | | | | | | |
| 12 | 2 | 1:44.665 | 32.977 | 33.754 | 37.934 | 260.2 | 29:34.029 | | | | | | | | | | | | | | | | | | | | | | | | | | | | | | | | | | | | | | | | | | | | | | | | | | | | | | | | | | | | | | | | | | | | | | | | | | | | | | | | | | | | | | | | | | | | | | | | | | | | | | | | | | | | | | | | | | | | | | | | | | | | | | | | | | | | | | | | | | | | | | | | | | | | | | | | | | | | | | | | | | | | | | | | | | | | | | | | | | | | | | | | | | | | | | | | | | | | | | | | | | | | | | | | | | | | | | | | | | | | | | | | | | | | | | | | | | | | | | | | | | | | | | | | | | | | | | | | | | | | | | | | | | | | | | | | | | | | | | | | | | | | | | | | | | | | | | | | | | | | | | | | | | | | | | | | | | | | | | | | | | | | | | | | | | | | | | | | | | | | | | | | | | | | | | | | | | | | | | | | | | | | | | | | | | | | | | | | | | | | | | | | | | | | | | | | | | | | | | | | | | | | | | | | | | | | | | | | | | | | | | | | | | | | | | | | | | | | | | | | | | | | | | | | | | | | | | | | | | | | | | | | | | | | | | | | | | | | | | | | | | | | | | | | | | | | | | | | | | | | | | | | | | | | | | | | | | | | | | | | | | | | | | | | | | | | | | | | | | | | | | | | | | | | | | | | | | | | | | | | | | | | | | | | | | | | | | | | | | | | | | | | | | | | | | | | | | | | | | | | | | | | | | | | |
| 13 | 2 | 2:53.692 | 39.587 | 1:00.472 | 1:13.633 | 258.4 | 32:27.721 | | | | | | | | | | | | | | | | | | | | | | | | | | | | | | | | | | | | | | | | | | | | | | | | | | | | | | | | | | | | | | | | | | | | | | | | | | | | | | | | | | | | | | | | | | | | | | | | | | | | | | | | | | | | | | | | | | | | | | | | | | | | | | | | | | | | | | | | | | | | | | | | | | | | | | | | | | | | | | | | | | | | | | | | | | | | | | | | | | | | | | | | | | | | | | | | | | | | | | | | | | | | | | | | | | | | | | | | | | | | | | | | | | | | | | | | | | | | | | | | | | | | | | | | | | | | | | | | | | | | | | | | | | | | | | | | | | | | | | | | | | | | | | | | | | | | | | | | | | | | | | | | | | | | | | | | | | | | | | | | | | | | | | | | | | | | | | | | | | | | | | | | | | | | | | | | | | | | | | | | | | | | | | | | | | | | | | | | | | | | | | | | | | | | | | | | | | | | | | | | | | | | | | | | | | | | | | | | | | | | | | | | | | | | | | | | | | | | | | | | | | | | | | | | | | | | | | | | | | | | | | | | | | | | | | | | | | | | | | | | | | | | | | | | | | | | | | | | | | | | | | | | | | | | | | | | | | | | | | | | | | | | | | | | | | | | | | | | | | | | | | | | | | | | | | | | | | | | | | | | | | | | | | | | | | | | | | | | | | | | | | | | | | | | | | | | | | | | | | | | | | | | | | | | |
| 14 | 2 | 3:28.856 | B 1:12.073 | 1:00.550 | 1:16.233 | | 35:56.577 | | | | | | | | | | | | | | | | | | | | | | | | | | | | | | | | | | | | | | | | | | | | | | | | | | | | | | | | | | | | | | | | | | | | | | | | | | | | | | | | | | | | | | | | | | | | | | | | | | | | | | | | | | | | | | | | | | | | | | | | | | | | | | | | | | | | | | | | | | | | | | | | | | | | | | | | | | | | | | | | | | | | | | | | | | | | | | | | | | | | | | | | | | | | | | | | | | | | | | | | | | | | | | | | | | | | | | | | | | | | | | | | | | | | | | | | | | | | | | | | | | | | | | | | | | | | | | | | | | | | | | | | | | | | | | | | | | | | | | | | | | | | | | | | | | | | | | | | | | | | | | | | | | | | | | | | | | | | | | | | | | | | | | | | | | | | | | | | | | | | | | | | | | | | | | | | | | | | | | | | | | | | | | | | | | | | | | | | | | | | | | | | | | | | | | | | | | | | | | | | | | | | | | | | | | | | | | | | | | | | | | | | | | | | | | | | | | | | | | | | | | | | | | | | | | | | | | | | | | | | | | | | | | | | | | | | | | | | | | | | | | | | | | | | | | | | | | | | | | | | | | | | | | | | | | | | | | | | | | | | | | | | | | | | | | | | | | | | | | | | | | | | | | | | | | | | | | | | | | | | | | | | | | | | | | | | | | | | | | | | | | | | | | | | | | | | | | | | | | | | | | | | | | | | |
| 15 | 1 | 5:02.094 | 2:46.402 | 1:01.179 | 1:14.513 | | 40:58.671 | | | | | | | | | | | | | | | | | | | | | | | | | | | | | | | | | | | | | | | | | | | | | | | | | | | | | | | | | | | | | | | | | | | | | | | | | | | | | | | | | | | | | | | | | | | | | | | | | | | | | | | | | | | | | | | | | | | | | | | | | | | | | | | | | | | | | | | | | | | | | | | | | | | | | | | | | | | | | | | | | | | | | | | | | | | | | | | | | | | | | | | | | | | | | | | | | | | | | | | | | | | | | | | | | | | | | | | | | | | | | | | | | | | | | | | | | | | | | | | | | | | | | | | | | | | | | | | | | | | | | | | | | | | | | | | | | | | | | | | | | | | | | | | | | | | | | | | | | | | | | | | | | | | | | | | | | | | | | | | | | | | | | | | | | | | | | | | | | | | | | | | | | | | | | | | | | | | | | | | | | | | | | | | | | | | | | | | | | | | | | | | | | | | | | | | | | | | | | | | | | | | | | | | | | | | | | | | | | | | | | | | | | | | | | | | | | | | | | | | | | | | | | | | | | | | | | | | | | | | | | | | | | | | | | | | | | | | | | | | | | | | | | | | | | | | | | | | | | | | | | | | | | | | | | | | | | | | | | | | | | | | | | | | | | | | | | | | | | | | | | | | | | | | | | | | | | | | | | | | | | | | | | | | | | | | | | | | | | | | | | | | | | | | | | | | | | | | | | | | | | | | | | | | | |
| 16 | 1 | 2:16.765 | 1:01.457 | 35.913 | 39.395 | | 43:15.436 | | | | | | | | | | | | | | | | | | | | | | | | | | | | | | | | | | | | | | | | | | | | | | | | | | | | | | | | | | | | | | | | | | | | | | | | | | | | | | | | | | | | | | | | | | | | | | | | | | | | | | | | | | | | | | | | | | | | | | | | | | | | | | | | | | | | | | | | | | | | | | | | | | | | | | | | | | | | | | | | | | | | | | | | | | | | | | | | | | | | | | | | | | | | | | | | | | | | | | | | | | | | | | | | | | | | | | | | | | | | | | | | | | | | | | | | | | | | | | | | | | | | | | | | | | | | | | | | | | | | | | | | | | | | | | | | | | | | | | | | | | | | | | | | | | | | | | | | | | | | | | | | | | | | | | | | | | | | | | | | | | | | | | | | | | | | | | | | | | | | | | | | | | | | | | | | | | | | | | | | | | | | | | | | | | | | | | | | | | | | | | | | | | | | | | | | | | | | | | | | | | | | | | | | | | | | | | | | | | | | | | | | | | | | | | | | | | | | | | | | | | | | | | | | | | | | | | | | | | | | | | | | | | | | | | | | | | | | | | | | | | | | | | | | | | | | | | | | | | | | | | | | | | | | | | | | | | | | | | | | | | | | | | | | | | | | | | | | | | | | | | | | | | | | | | | | | | | | | | | | | | | | | | | | | | | | | | | | | | | | | | | | | | | | | | | | | | | | | | | | | | | | | | | | |
| 17 | 1 | 1:46.438 | 33.639 | 34.205 | 38.594 | 254.1 | 45:01.874 | | | | | | | | | | | | | | | | | | | | | | | | | | | | | | | | | | | | | | | | | | | | | | | | | | | | | | | | | | | | | | | | | | | | | | | | | | | | | | | | | | | | | | | | | | | | | | | | | | | | | | | | | | | | | | | | | | | | | | | | | | | | | | | | | | | | | | | | | | | | | | | | | | | | | | | | | | | | | | | | | | | | | | | | | | | | | | | | | | | | | | | | | | | | | | | | | | | | | | | | | | | | | | | | | | | | | | | | | | | | | | | | | | | | | | | | | | | | | | | | | | | | | | | | | | | | | | | | | | | | | | | | | | | | | | | | | | | | | | | | | | | | | | | | | | | | | | | | | | | | | | | | | | | | | | | | | | | | | | | | | | | | | | | | | | | | | | | | | | | | | | | | | | | | | | | | | | | | | | | | | | | | | | | | | | | | | | | | | | | | | | | | | | | | | | | | | | | | | | | | | | | | | | | | | | | | | | | | | | | | | | | | | | | | | | | | | | | | | | | | | | | | | | | | | | | | | | | | | | | | | | | | | | | | | | | | | | | | | | | | | | | | | | | | | | | | | | | | | | | | | | | | | | | | | | | | | | | | | | | | | | | | | | | | | | | | | | | | | | | | | | | | | | | | | | | | | | | | | | | | | | | | | | | | | | | | | | | | | | | | | | | | | | | | | | | | | | | | | | | | | | | | | | | | |
| 18 | 1 | 1:48.958 | 33.609 | 35.021 | 40.328 | 254.7 | 46:50.832 | | | | | | | | | | | | | | | | | | | | | | | | | | | | | | | | | | | | | | | | | | | | | | | | | | | | | | | | | | | | | | | | | | | | | | | | | | | | | | | | | | | | | | | | | | | | | | | | | | | | | | | | | | | | | | | | | | | | | | | | | | | | | | | | | | | | | | | | | | | | | | | | | | | | | | | | | | | | | | | | | | | | | | | | | | | | | | | | | | | | | | | | | | | | | | | | | | | | | | | | | | | | | | | | | | | | | | | | | | | | | | | | | | | | | | | | | | | | | | | | | | | | | | | | | | | | | | | | | | | | | | | | | | | | | | | | | | | | | | | | | | | | | | | | | | | | | | | | | | | | | | | | | | | | | | | | | | | | | | | | | | | | | | | | | | | | | | | | | | | | | | | | | | | | | | | | | | | | | | | | | | | | | | | | | | | | | | | | | | | | | | | | | | | | | | | | | | | | | | | | | | | | | | | | | | | | | | | | | | | | | | | | | | | | | | | | | | | | | | | | | | | | | | | | | | | | | | | | | | | | | | | | | | | | | | | | | | | | | | | | | | | | | | | | | | | | | | | | | | | | | | | | | | | | | | | | | | | | | | | | | | | | | | | | | | | | | | | | | | | | | | | | | | | | | | | | | | | | | | | | | | | | | | | | | | | | | | | | | | | | | | | | | | | | | | | | | | | | | | | | | | | | | | | | |
| 19 | 1 | 1:46.189 | 33.171 | 34.364 | 38.654 | 255.9 | 48:37.021 | | | | | | | | | | | | | | | | | | | | | | | | | | | | | | | | | | | | | | | | | | | | | | | | | | | | | | | | | | | | | | | | | | | | | | | | | | | | | | | | | | | | | | | | | | | | | | | | | | | | | | | | | | | | | | | | | | | | | | | | | | | | | | | | | | | | | | | | | | | | | | | | | | | | | | | | | | | | | | | | | | | | | | | | | | | | | | | | | | | | | | | | | | | | | | | | | | | | | | | | | | | | | | | | | | | | | | | | | | | | | | | | | | | | | | | | | | | | | | | | | | | | | | | | | | | | | | | | | | | | | | | | | | | | | | | | | | | | | | | | | | | | | | | | | | | | | | | | | | | | | | | | | | | | | | | | | | | | | | | | | | | | | | | | | | | | | | | | | | | | | | | | | | | | | | | | | | | | | | | | | | | | | | | | | | | | | | | | | | | | | | | | | | | | | | | | | | | | | | | | | | | | | | | | | | | | | | | | | | | | | | | | | | | | | | | | | | | | | | | | | | | | | | | | | | | | | | | | | | | | | | | | | | | | | | | | | | | | | | | | | | | | | | | | | | | | | | | | | | | | | | | | | | | | | | | | | | | | | | | | | | | | | | | | | | | | | | | | | | | | | | | | | | | | | | | | | | | | | | | | | | | | | | | | | | | | | | | | | | | | | | | | | | | | | | | | | | | | | | | | | | | | | | | | |
| 20 | 1 | 1:46.275 | 33.111 | 34.124 | 39.040 | 257.8 | 50:23.296 | | | | | | | | | | | | | | | | | | | | | | | | | | | | | | | | | | | | | | | | | | | | | | | | | | | | | | | | | | | | | | | | | | | | | | | | | | | | | | | | | | | | | | | | | | | | | | | | | | | | | | | | | | | | | | | | | | | | | | | | | | | | | | | | | | | | | | | | | | | | | | | | | | | | | | | | | | | | | | | | | | | | | | | | | | | | | | | | | | | | | | | | | | | | | | | | | | | | | | | | | | | | | | | | | | | | | | | | | | | | | | | | | | | | | | | | | | | | | | | | | | | | | | | | | | | | | | | | | | | | | | | | | | | | | | | | | | | | | | | | | | | | | | | | | | | | | | | | | | | | | | | | | | | | | | | | | | | | | | | | | | | | | | | | | | | | | | | | | | | | | | | | | | | | | | | | | | | | | | | | | | | | | | | | | | | | | | | | | | | | | | | | | | | | | | | | | | | | | | | | | | | | | | | | | | | | | | | | | | | | | | | | | | | | | | | | | | | | | | | | | | | | | | | | | | | | | | | | | | | | | | | | | | | | | | | | | | | | | | | | | | | | | | | | | | | | | | | | | | | | | | | | | | | | | | | | | | | | | | | | | | | | | | | | | | | | | | | | | | | | | | | | | | | | | | | | | | | | | | | | | | | | | | | | | | | | | | | | | | | | | | | | | | | | | | | | | | | | | | | | | | | | | | | | |
| 21 | 1 | 1:46.220 | 33.054 | 34.187 | 38.979 | 257.1 | 52:09.516 | | | | | | | | | | | | | | | | | | | | | | | | | | | | | | | | | | | | | | | | | | | | | | | | | | | | | | | | | | | | | | | | | | | | | | | | | | | | | | | | | | | | | | | | | | | | | | | | | | | | | | | | | | | | | | | | | | | | | | | | | | | | | | | | | | | | | | | | | | | | | | | | | | | | | | | | | | | | | | | | | | | | | | | | | | | | | | | | | | | | | | | | | | | | | | | | | | | | | | | | | | | | | | | | | | | | | | | | | | | | | | | | | | | | | | | | | | | | | | | | | | | | | | | | | | | | | | | | | | | | | | | | | | | | | | | | | | | | | | | | | | | | | | | | | | | | | | | | | | | | | | | | | | | | | | | | | | | | | | | | | | | | | | | | | | | | | | | | | | | | | | | | | | | | | | | | | | | | | | | | | | | | | | | | | | | | | | | | | | | | | | | | | | | | | | | | | | | | | | | | | | | | | | | | | | | | | | | | | | | | | | | | | | | | | | | | | | | | | | | | | | | | | | | | | | | | | | | | | | | | | | | | | | | | | | | | | | | | | | | | | | | | | | | | | | | | | | | | | | | | | | | | | | | | | | | | | | | | | | | | | | | | | | | | | | | | | | | | | | | | | | | | | | | | | | | | | | | | | | | | | | | | | | | | | | | | | | | | | | | | | | | | | | | | | | | | | | | | | | | | | | | | | | | | |
| 22 | 1 | 1:45.390 | 32.952 | 33.939 | 38.499 | 257.1 | 53:54.906 | | | | | | | | | | | | | | | | | | | | | | | | | | | | | | | | | | | | | | | | | | | | | | | | | | | | | | | | | | | | | | | | | | | | | | | | | | | | | | | | | | | | | | | | | | | | | | | | | | | | | | | | | | | | | | | | | | | | | | | | | | | | | | | | | | | | | | | | | | | | | | | | | | | | | | | | | | | | | | | | | | | | | | | | | | | | | | | | | | | | | | | | | | | | | | | | | | | | | | | | | | | | | | | | | | | | | | | | | | | | | | | | | | | | | | | | | | | | | | | | | | | | | | | | | | | | | | | | | | | | | | | | | | | | | | | | | | | | | | | | | | | | | | | | | | | | | | | | | | | | | | | | | | | | | | | | | | | | | | | | | | | | | | | | | | | | | | | | | | | | | | | | | | | | | | | | | | | | | | | | | | | | | | | | | | | | | | | | | | | | | | | | | | | | | | | | | | | | | | | | | | | | | | | | | | | | | | | | | | | | | | | | | | | | | | | | | | | | | | | | | | | | | | | | | | | | | | | | | | | | | | | | | | | | | | | | | | | | | | | | | | | | | | | | | | | | | | | | | | | | | | | | | | | | | | | | | | | | | | | | | | | | | | | | | | | | | | | | | | | | | | | | | | | | | | | | | | | | | | | | | | | | | | | | | | | | | | | | | | | | | | | | | | | | | | | | | | | | | | | | | | | | | | | | |
| 23 | 1 | 1:46.240 | 33.526 | 34.228 | 38.486 | 254.7 | 55:41.146 | | | | | | | | | | | | | | | | | | | | | | | | | | | | | | | | | | | | | | | | | | | | | | | | | | | | | | | | | | | | | | | | | | | | | | | | | | | | | | | | | | | | | | | | | | | | | | | | | | | | | | | | | | | | | | | | | | | | | | | | | | | | | | | | | | | | | | | | | | | | | | | | | | | | | | | | | | | | | | | | | | | | | | | | | | | | | | | | | | | | | | | | | | | | | | | | | | | | | | | | | | | | | | | | | | | | | | | | | | | | | | | | | | | | | | | | | | | | | | | | | | | | | | | | | | | | | | | | | | | | | | | | | | | | | | | | | | | | | | | | | | | | | | | | | | | | | | | | | | | | | | | | | | | | | | | | | | | | | | | | | | | | | | | | | | | | | | | | | | | | | | | | | | | | | | | | | | | | | | | | | | | | | | | | | | | | | | | | | | | | | | | | | | | | | | | | | | | | | | | | | | | | | | | | | | | | | | | | | | | | | | | | | | | | | | | | | | | | | | | | | | | | | | | | | | | | | | | | | | | | | | | | | | | | | | | | | | | | | | | | | | | | | | | | | | | | | | | | | | | | | | | | | | | | | | | | | | | | | | | | | | | | | | | | | | | | | | | | | | | | | | | | | | | | | | | | | | | | | | | | | | | | | | | | | | | | | | | | | | | | | | | | | | | | | | | | | | | | | | | | | | | | | | | | |
| 24 | 1 | 1:46.250 | 32.978 | 33.640 | 39.632 | 255.9 | 57:27.396 | | | | | | | | | | | | | | | | | | | | | | | | | | | | | | | | | | | | | | | | | | | | | | | | | | | | | | | | | | | | | | | | | | | | | | | | | | | | | | | | | | | | | | | | | | | | | | | | | | | | | | | | | | | | | | | | | | | | | | | | | | | | | | | | | | | | | | | | | | | | | | | | | | | | | | | | | | | | | | | | | | | | | | | | | | | | | | | | | | | | | | | | | | | | | | | | | | | | | | | | | | | | | | | | | | | | | | | | | | | | | | | | | | | | | | | | | | | | | | | | | | | | | | | | | | | | | | | | | | | | | | | | | | | | | | | | | | | | | | | | | | | | | | | | | | | | | | | | | | | | | | | | | | | | | | | | | | | | | | | | | | | | | | | | | | | | | | | | | | | | | | | | | | | | | | | | | | | | | | | | | | | | | | | | | | | | | | | | | | | | | | | | | | | | | | | | | | | | | | | | | | | | | | | | | | | | | | | | | | | | | | | | | | | | | | | | | | | | | | | | | | | | | | | | | | | | | | | | | | | | | | | | | | | | | | | | | | | | | | | | | | | | | | | | | | | | | | | | | | | | | | | | | | | | | | | | | | | | | | | | | | | | | | | | | | | | | | | | | | | | | | | | | | | | | | | | | | | | | | | | | | | | | | | | | | | | | | | | | | | | | | | | | | | | | | | | | | | | | | | | | | | | | | | | |
| 25 | 1 | 1:45.971 | 33.480 | 34.050 | 38.441 | 255.9 | 59:13.367 | | | | | | | | | | | | | | | | | | | | | | | | | | | | | | | | | | | | | | | | | | | | | | | | | | | | | | | | | | | | | | | | | | | | | | | | | | | | | | | | | | | | | | | | | | | | | | | | | | | | | | | | | | | | | | | | | | | | | | | | | | | | | | | | | | | | | | | | | | | | | | | | | | | | | | | | | | | | | | | | | | | | | | | | | | | | | | | | | | | | | | | | | | | | | | | | | | | | | | | | | | | | | | | | | | | | | | | | | | | | | | | | | | | | | | | | | | | | | | | | | | | | | | | | | | | | | | | | | | | | | | | | | | | | | | | | | | | | | | | | | | | | | | | | | | | | | | | | | | | | | | | | | | | | | | | | | | | | | | | | | | | | | | | | | | | | | | | | | | | | | | | | | | | | | | | | | | | | | | | | | | | | | | | | | | | | | | | | | | | | | | | | | | | | | | | | | | | | | | | | | | | | | | | | | | | | | | | | | | | | | | | | | | | | | | | | | | | | | | | | | | | | | | | | | | | | | | | | | | | | | | | | | | | | | | | | | | | | | | | | | | | | | | | | | | | | | | | | | | | | | | | | | | | | | | | | | | | | | | | | | | | | | | | | | | | | | | | | | | | | | | | | | | | | | | | | | | | | | | | | | | | | | | | | | | | | | | | | | | | | | | | | | | | | | | | | | | | | | | | | | | | | | | | | |
| 26 | 1 | 1:47.402 | 33.700 | 34.763 | 38.939 | 255.9 | 1:01:00.769 | | | | | | | | | | | | | | | | | | | | | | | | | | | | | | | | | | | | | | | | | | | | | | | | | | | | | | | | | | | | | | | | | | | | | | | | | | | | | | | | | | | | | | | | | | | | | | | | | | | | | | | | | | | | | | | | | | | | | | | | | | | | | | | | | | | | | | | | | | | | | | | | | | | | | | | | | | | | | | | | | | | | | | | | | | | | | | | | | | | | | | | | | | | | | | | | | | | | | | | | | | | | | | | | | | | | | | | | | | | | | | | | | | | | | | | | | | | | | | | | | | | | | | | | | | | | | | | | | | | | | | | | | | | | | | | | | | | | | | | | | | | | | | | | | | | | | | | | | | | | | | | | | | | | | | | | | | | | | | | | | | | | | | | | | | | | | | | | | | | | | | | | | | | | | | | | | | | | | | | | | | | | | | | | | | | | | | | | | | | | | | | | | | | | | | | | | | | | | | | | | | | | | | | | | | | | | | | | | | | | | | | | | | | | | | | | | | | | | | | | | | | | | | | | | | | | | | | | | | | | | | | | | | | | | | | | | | | | | | | | | | | | | | | | | | | | | | | | | | | | | | | | | | | | | | | | | | | | | | | | | | | | | | | | | | | | | | | | | | | | | | | | | | | | | | | | | | | | | | | | | | | | | | | | | | | | | | | | | | | | | | | | | | | | | | | | | | | | | | | | | | | | | | | | |
| 27 | 1 | 1:48.279 | 33.466 | 34.086 | 40.727 | 252.3 | 1:02:49.048 | | | | | | | | | | | | | | | | | | | | | | | | | | | | | | | | | | | | | | | | | | | | | | | | | | | | | | | | | | | | | | | | | | | | | | | | | | | | | | | | | | | | | | | | | | | | | | | | | | | | | | | | | | | | | | | | | | | | | | | | | | | | | | | | | | | | | | | | | | | | | | | | | | | | | | | | | | | | | | | | | | | | | | | | | | | | | | | | | | | | | | | | | | | | | | | | | | | | | | | | | | | | | | | | | | | | | | | | | | | | | | | | | | | | | | | | | | | | | | | | | | | | | | | | | | | | | | | | | | | | | | | | | | | | | | | | | | | | | | | | | | | | | | | | | | | | | | | | | | | | | | | | | | | | | | | | | | | | | | | | | | | | | | | | | | | | | | | | | | | | | | | | | | | | | | | | | | | | | | | | | | | | | | | | | | | | | | | | | | | | | | | | | | | | | | | | | | | | | | | | | | | | | | | | | | | | | | | | | | | | | | | | | | | | | | | | | | | | | | | | | | | | | | | | | | | | | | | | | | | | | | | | | | | | | | | | | | | | | | | | | | | | | | | | | | | | | | | | | | | | | | | | | | | | | | | | | | | | | | | | | | | | | | | | | | | | | | | | | | | | | | | | | | | | | | | | | | | | | | | | | | | | | | | | | | | | | | | | | | | | | | | | | | | | | | | | | | | | | | | | | | | | | | | | |
| 28 | 1 | 1:46.839 | 33.739 | 34.558 | 38.542 | 252.9 | 1:04:35.887 | | | | | | | | | | | | | | | | | | | | | | | | | | | | | | | | | | | | | | | | | | | | | | | | | | | | | | | | | | | | | | | | | | | | | | | | | | | | | | | | | | | | | | | | | | | | | | | | | | | | | | | | | | | | | | | | | | | | | | | | | | | | | | | | | | | | | | | | | | | | | | | | | | | | | | | | | | | | | | | | | | | | | | | | | | | | | | | | | | | | | | | | | | | | | | | | | | | | | | | | | | | | | | | | | | | | | | | | | | | | | | | | | | | | | | | | | | | | | | | | | | | | | | | | | | | | | | | | | | | | | | | | | | | | | | | | | | | | | | | | | | | | | | | | | | | | | | | | | | | | | | | | | | | | | | | | | | | | | | | | | | | | | | | | | | | | | | | | | | | | | | | | | | | | | | | | | | | | | | | | | | | | | | | | | | | | | | | | | | | | | | | | | | | | | | | | | | | | | | | | | | | | | | | | | | | | | | | | | | | | | | | | | | | | | | | | | | | | | | | | | | | | | | | | | | | | | | | | | | | | | | | | | | | | | | | | | | | | | | | | | | | | | | | | | | | | | | | | | | | | | | | | | | | | | | | | | | | | | | | | | | | | | | | | | | | | | | | | | | | | | | | | | | | | | | | | | | | | | | | | | | | | | | | | | | | | | | | | | | | | | | | | | | | | | | | | | | | | | | | | | | | | | | | | |
| 29 | 1 | 1:47.235 | 34.063 | 34.211 | 38.961 | 255.9 | 1:06:23.122 | | | | | | | | | | | | | | | | | | | | | | | | | | | | | | | | | | | | | | | | | | | | | | | | | | | | | | | | | | | | | | | | | | | | | | | | | | | | | | | | | | | | | | | | | | | | | | | | | | | | | | | | | | | | | | | | | | | | | | | | | | | | | | | | | | | | | | | | | | | | | | | | | | | | | | | | | | | | | | | | | | | | | | | | | | | | | | | | | | | | | | | | | | | | | | | | | | | | | | | | | | | | | | | | | | | | | | | | | | | | | | | | | | | | | | | | | | | | | | | | | | | | | | | | | | | | | | | | | | | | | | | | | | | | | | | | | | | | | | | | | | | | | | | | | | | | | | | | | | | | | | | | | | | | | | | | | | | | | | | | | | | | | | | | | | | | | | | | | | | | | | | | | | | | | | | | | | | | | | | | | | | | | | | | | | | | | | | | | | | | | | | | | | | | | | | | | | | | | | | | | | | | | | | | | | | | | | | | | | | | | | | | | | | | | | | | | | | | | | | | | | | | | | | | | | | | | | | | | | | | | | | | | | | | | | | | | | | | | | | | | | | | | | | | | | | | | | | | | | | | | | | | | | | | | | | | | | | | | | | | | | | | | | | | | | | | | | | | | | | | | | | | | | | | | | | | | | | | | | | | | | | | | | | | | | | | | | | | | | | | | | | | | | | | | | | | | | | | | | | | | | | | | | | | |
| 30 | 1 | 1:45.519 | 33.258 | 33.680 | 38.581 | 254.1 | 1:08:08.641 | | | | | | | | | | | | | | | | | | | | | | | | | | | | | | | | | | | | | | | | | | | | | | | | | | | | | | | | | | | | | | | | | | | | | | | | | | | | | | | | | | | | | | | | | | | | | | | | | | | | | | | | | | | | | | | | | | | | | | | | | | | | | | | | | | | | | | | | | | | | | | | | | | | | | | | | | | | | | | | | | | | | | | | | | | | | | | | | | | | | | | | | | | | | | | | | | | | | | | | | | | | | | | | | | | | | | | | | | | | | | | | | | | | | | | | | | | | | | | | | | | | | | | | | | | | | | | | | | | | | | | | | | | | | | | | | | | | | | | | | | | | | | | | | | | | | | | | | | | | | | | | | | | | | | | | | | | | | | | | | | | | | | | | | | | | | | | | | | | | | | | | | | | | | | | | | | | | | | | | | | | | | | | | | | | | | | | | | | | | | | | | | | | | | | | | | | | | | | | | | | | | | | | | | | | | | | | | | | | | | | | | | | | | | | | | | | | | | | | | | | | | | | | | | | | | | | | | | | | | | | | | | | | | | | | | | | | | | | | | | | | | | | | | | | | | | | | | | | | | | | | | | | | | | | | | | | | | | | | | | | | | | | | | | | | | | | | | | | | | | | | | | | | | | | | | | | | | | | | | | | | | | | | | | | | | | | | | | | | | | | | | | | | | | | | | | | | | | | | | | | | | | | | | | |
| 31 | 1 | 1:46.372 | 33.002 | 33.582 | 39.788 | 255.3 | 1:09:55.013 | | | | | | | | | | | | | | | | | | | | | | | | | | | | | | | | | | | | | | | | | | | | | | | | | | | | | | | | | | | | | | | | | | | | | | | | | | | | | | | | | | | | | | | | | | | | | | | | | | | | | | | | | | | | | | | | | | | | | | | | | | | | | | | | | | | | | | | | | | | | | | | | | | | | | | | | | | | | | | | | | | | | | | | | | | | | | | | | | | | | | | | | | | | | | | | | | | | | | | | | | | | | | | | | | | | | | | | | | | | | | | | | | | | | | | | | | | | | | | | | | | | | | | | | | | | | | | | | | | | | | | | | | | | | | | | | | | | | | | | | | | | | | | | | | | | | | | | | | | | | | | | | | | | | | | | | | | | | | | | | | | | | | | | | | | | | | | | | | | | | | | | | | | | | | | | | | | | | | | | | | | | | | | | | | | | | | | | | | | | | | | | | | | | | | | | | | | | | | | | | | | | | | | | | | | | | | | | | | | | | | | | | | | | | | | | | | | | | | | | | | | | | | | | | | | | | | | | | | | | | | | | | | | | | | | | | | | | | | | | | | | | | | | | | | | | | | | | | | | | | | | | | | | | | | | | | | | | | | | | | | | | | | | | | | | | | | | | | | | | | | | | | | | | | | | | | | | | | | | | | | | | | | | | | | | | | | | | | | | | | | | | | | | | | | | | | | | | | | | | | | | | | | | | | |
| 32 | 1 | 1:47.014 | 33.656 | 33.668 | 39.690 | 251.2 | 1:11:42.027 | | | | | | | | | | | | | | | | | | | | | | | | | | | | | | | | | | | | | | | | | | | | | | | | | | | | | | | | | | | | | | | | | | | | | | | | | | | | | | | | | | | | | | | | | | | | | | | | | | | | | | | | | | | | | | | | | | | | | | | | | | | | | | | | | | | | | | | | | | | | | | | | | | | | | | | | | | | | | | | | | | | | | | | | | | | | | | | | | | | | | | | | | | | | | | | | | | | | | | | | | | | | | | | | | | | | | | | | | | | | | | | | | | | | | | | | | | | | | | | | | | | | | | | | | | | | | | | | | | | | | | | | | | | | | | | | | | | | | | | | | | | | | | | | | | | | | | | | | | | | | | | | | | | | | | | | | | | | | | | | | | | | | | | | | | | | | | | | | | | | | | | | | | | | | | | | | | | | | | | | | | | | | | | | | | | | | | | | | | | | | | | | | | | | | | | | | | | | | | | | | | | | | | | | | | | | | | | | | | | | | | | | | | | | | | | | | | | | | | | | | | | | | | | | | | | | | | | | | | | | | | | | | | | | | | | | | | | | | | | | | | | | | | | | | | | | | | | | | | | | | | | | | | | | | | | | | | | | | | | | | | | | | | | | | | | | | | | | | | | | | | | | | | | | | | | | | | | | | | | | | | | | | | | | | | | | | | | | | | | | | | | | | | | | | | | | | | | | | | | | | | | | | | | | |

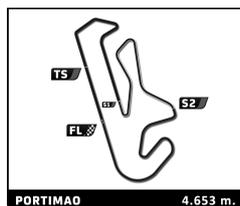


EUROPEAN LE MANS SERIES
4 Hours of Portimao
Race

Sector Analysis

| | | | | | | | | | | | | | | Lap under Red Flag | Invalidated Lap | Personal Best | Session Best | Crossing the pit lane | | | | | | | | | | | | | | | |
|------------------------------|---|------------|----------|----------|----------|--------|-------------|-----|---|------------|----------|----------|----------|--------------------|-----------------|---------------|-------------------|-----------------------|--|--|--|--|--|--|--|--|--|--|--|--|--|--|--|
| Lap | D | Time | Sector 1 | Sector 2 | Sector 3 | T. Spd | Elapsed | Lap | D | Time | Sector 1 | Sector 2 | Sector 3 | T. Spd | Elapsed | | | | | | | | | | | | | | | | | | |
| 51 | 3 | 1:44.132 | 33.076 | 33.201 | 37.855 | 256.5 | 1:49:00.831 | 23 | 3 | 1:35.809 | 30.065 | 30.684 | 35.060 | 283.5 | 48:21.696 | | | | | | | | | | | | | | | | | | |
| 52 | 3 | 1:44.242 | 32.817 | 33.619 | 37.806 | 257.8 | 1:50:45.073 | 24 | 3 | 1:36.054 | 30.188 | 30.682 | 35.184 | 285.0 | 49:57.750 | | | | | | | | | | | | | | | | | | |
| 53 | 3 | 1:44.489 | 32.491 | 33.378 | 38.620 | 257.8 | 1:52:29.562 | 25 | 3 | 1:36.770 | 29.992 | 30.614 | 36.164 | 283.5 | 51:34.520 | | | | | | | | | | | | | | | | | | |
| 54 | 3 | 1:42.932 | 32.554 | 32.753 | 37.625 | 257.1 | 1:54:12.494 | 26 | 3 | 1:37.198 | 30.175 | 31.029 | 35.994 | 284.2 | 53:11.718 | | | | | | | | | | | | | | | | | | |
| 55 | 3 | 1:43.170 | 32.396 | 33.048 | 37.726 | 257.1 | 1:55:55.664 | 27 | 3 | 1:37.688 | 30.576 | 32.038 | 35.074 | 285.0 | 54:49.406 | | | | | | | | | | | | | | | | | | |
| 56 | 3 | 1:43.182 | 32.422 | 32.851 | 37.909 | 257.8 | 1:57:38.846 | 28 | 3 | 1:35.723 | 29.881 | 30.665 | 35.177 | 285.7 | 56:25.129 | | | | | | | | | | | | | | | | | | |
| 57 | 3 | 1:48.666 | 33.026 | 35.445 | 40.195 | 258.4 | 1:59:27.512 | 29 | 3 | 1:36.636 | 30.436 | 31.300 | 34.900 | 284.2 | 58:01.765 | | | | | | | | | | | | | | | | | | |
| 58 | 3 | 1:50.601 | 34.169 | 35.172 | 41.260 | 259.0 | 2:01:18.113 | 30 | 3 | 1:36.174 | 30.810 | 30.547 | 34.817 | 285.0 | 59:37.939 | | | | | | | | | | | | | | | | | | |
| 59 | 3 | 1:51.497 | 34.613 | 36.017 | 40.867 | 251.2 | 2:03:09.610 | 31 | 3 | 1:36.501 | 30.033 | 30.530 | 35.938 | 285.0 | 1:01:14.440 | | | | | | | | | | | | | | | | | | |
| 60 | 3 | 1:56.530 | 34.767 | 36.852 | 44.911 | 251.2 | 2:05:06.140 | 32 | 3 | 1:42.096 B | 30.720 | 30.950 | 40.426 | 276.2 | 1:02:56.536 | | | | | | | | | | | | | | | | | | |
| 61 | 3 | 2:47.505 | 38.925 | 53.659 | 1:14.921 | 233.8 | 2:07:53.645 | 33 | 2 | 2:32.216 | 1:26.233 | 31.154 | 34.829 | | 1:05:28.752 | | | | | | | | | | | | | | | | | | |
| 62 | 3 | 3:32.526 B | 1:13.149 | 1:02.164 | 1:17.213 | | 2:11:26.171 | 34 | 2 | 1:35.483 | 29.972 | 30.699 | 34.812 | 281.2 | 1:07:04.235 | | | | | | | | | | | | | | | | | | |
| 63 | 2 | 4:30.769 | 2:13.976 | 1:01.799 | 1:14.994 | | 2:15:56.940 | 35 | 2 | 1:36.706 | 30.627 | 31.094 | 34.985 | 285.0 | 1:08:40.941 | | | | | | | | | | | | | | | | | | |
| 64 | 2 | 3:30.847 B | 1:13.302 | 1:01.174 | 1:16.371 | | 2:19:27.787 | 36 | 2 | 1:36.165 | 30.191 | 31.250 | 34.724 | 284.2 | 1:10:17.106 | | | | | | | | | | | | | | | | | | |
| 65 | 2 | 3:50.442 | 1:42.735 | 1:00.949 | 1:06.758 | | 2:23:18.229 | 37 | 2 | 1:35.343 | 29.732 | 30.885 | 34.726 | 284.2 | 1:11:52.449 | | | | | | | | | | | | | | | | | | |
| 66 | 2 | 1:48.510 | 35.410 | 34.330 | 38.770 | 237.4 | 2:25:06.739 | 38 | 2 | 1:36.358 | 29.616 | 30.560 | 36.182 | 282.7 | 1:13:28.807 | | | | | | | | | | | | | | | | | | |
| 67 | 2 | 1:44.954 | 33.245 | 33.464 | 38.245 | 253.5 | 2:26:51.693 | 39 | 2 | 1:37.255 | 31.524 | 31.053 | 34.678 | 279.1 | 1:15:06.062 | | | | | | | | | | | | | | | | | | |
| 68 | 2 | 1:43.346 | 32.655 | 33.220 | 37.471 | 255.9 | 2:28:35.039 | 40 | 2 | 1:34.958 | 29.640 | 30.455 | 34.863 | 282.7 | 1:16:41.020 | | | | | | | | | | | | | | | | | | |
| 69 | 2 | 1:44.679 | 32.456 | 34.249 | 37.974 | 257.8 | 2:30:19.718 | 41 | 2 | 1:36.130 | 30.870 | 30.521 | 34.739 | 284.2 | 1:18:17.150 | | | | | | | | | | | | | | | | | | |
| 70 | 2 | 1:42.744 | 32.287 | 32.734 | 37.723 | 257.1 | 2:32:02.462 | 42 | 2 | 1:34.346 | 29.545 | 30.342 | 34.459 | 283.5 | 1:19:51.496 | | | | | | | | | | | | | | | | | | |
| 71 | 2 | 1:43.500 | 32.676 | 33.295 | 37.529 | 258.4 | 2:33:45.962 | 43 | 2 | 1:35.921 | 29.655 | 30.895 | 35.371 | 283.5 | 1:21:27.417 | | | | | | | | | | | | | | | | | | |
| 72 | 2 | 1:42.778 | 32.232 | 32.622 | 37.924 | 258.4 | 2:35:28.740 | 44 | 2 | 1:40.039 | 30.919 | 30.817 | 38.303 | 282.7 | 1:23:07.456 | | | | | | | | | | | | | | | | | | |
| 73 | 2 | 1:43.389 | 32.450 | 33.227 | 37.712 | 257.8 | 2:37:12.129 | 45 | 2 | 3:27.780 B | 1:12.338 | 1:00.652 | 1:14.790 | | 1:26:35.236 | | | | | | | | | | | | | | | | | | |
| 74 | 2 | 1:43.177 | 32.339 | 32.785 | 38.053 | 258.4 | 2:38:55.306 | 46 | 2 | 3:57.044 | 2:02.926 | 1:01.731 | 52.387 | | 1:30:32.280 | | | | | | | | | | | | | | | | | | |
| 75 | 2 | 1:46.912 | 32.369 | 33.103 | 41.440 | 259.0 | 2:40:42.218 | 47 | 2 | 1:38.315 | 31.528 | 31.479 | 35.308 | 265.4 | 1:32:10.595 | | | | | | | | | | | | | | | | | | |
| 76 | 2 | 1:43.807 | 32.968 | 33.077 | 37.762 | 258.4 | 2:42:26.025 | 48 | 2 | 1:35.942 | 29.893 | 30.841 | 35.208 | 282.0 | 1:33:46.537 | | | | | | | | | | | | | | | | | | |
| 77 | 2 | 1:43.324 | 32.577 | 33.100 | 37.647 | 260.2 | 2:44:09.349 | 49 | 2 | 1:34.640 | 29.750 | 30.442 | 34.448 | 284.2 | 1:35:21.177 | | | | | | | | | | | | | | | | | | |
| 78 | 2 | 1:48.318 B | 32.364 | 32.803 | 43.151 | 257.8 | 2:45:57.667 | 50 | 2 | 1:36.040 | 29.909 | 31.165 | 34.966 | 286.5 | 1:36:57.217 | | | | | | | | | | | | | | | | | | |
| 34 Racing Team Turkey | | | | | | | | | | | | | | | | | Oreca 07 - Gibson | | | | | | | | | | | | | | | | |
| 1. Jack AITKEN | | | | | | | | | | | | | | | | | LMP2 P/A | | | | | | | | | | | | | | | | |
| 2. Charlie EASTWOOD | | | | | | | | | | | | | | | | | | | | | | | | | | | | | | | | | |
| 1 | 3 | 3:21.877 | 1:12.515 | 44.869 | 1:24.493 | | 3:21.877 | 51 | 2 | 1:35.888 | 30.246 | 30.604 | 35.038 | 285.7 | 1:38:33.105 | | | | | | | | | | | | | | | | | | |
| 2 | 3 | 2:17.906 | 49.713 | 43.502 | 44.691 | 184.9 | 5:39.783 | 52 | 2 | 1:34.917 | 29.788 | 30.505 | 34.624 | 285.0 | 1:40:08.022 | | | | | | | | | | | | | | | | | | |
| 3 | 3 | 2:01.000 | 40.521 | 39.513 | 40.966 | 260.2 | 7:40.783 | 53 | 2 | 1:36.226 | 29.604 | 31.829 | 34.793 | 285.7 | 1:41:44.248 | | | | | | | | | | | | | | | | | | |
| 4 | 3 | 1:54.107 | 38.866 | 36.705 | 38.536 | 272.7 | 9:34.890 | 54 | 2 | 1:37.492 | 31.166 | 30.839 | 35.487 | 288.8 | 1:43:21.740 | | | | | | | | | | | | | | | | | | |
| 5 | 3 | 2:11.290 | 55.782 | 36.875 | 38.633 | 273.4 | 11:46.180 | 55 | 2 | 1:37.223 | 30.543 | 31.201 | 35.479 | 285.7 | 1:44:58.963 | | | | | | | | | | | | | | | | | | |
| 6 | 3 | 1:52.112 | 36.227 | 37.413 | 38.472 | 276.9 | 13:38.292 | 56 | 2 | 1:38.147 | 31.606 | 31.288 | 35.253 | 286.5 | 1:46:37.110 | | | | | | | | | | | | | | | | | | |
| 7 | 3 | 1:46.825 | 34.137 | 34.441 | 38.247 | 277.6 | 15:25.117 | 57 | 2 | 1:36.827 | 30.928 | 30.805 | 35.094 | 285.7 | 1:48:13.937 | | | | | | | | | | | | | | | | | | |
| 8 | 3 | 1:42.059 | 32.691 | 32.814 | 36.554 | 278.4 | 17:07.176 | 58 | 2 | 1:36.003 | 30.085 | 31.042 | 34.876 | 284.2 | 1:49:49.940 | | | | | | | | | | | | | | | | | | |
| 9 | 3 | 1:42.061 | 32.071 | 34.055 | 35.935 | 282.0 | 18:49.237 | 59 | 2 | 1:35.926 | 29.940 | 30.880 | 35.106 | 285.7 | 1:51:25.866 | | | | | | | | | | | | | | | | | | |
| 10 | 3 | 1:41.150 | 31.222 | 32.414 | 37.514 | 280.5 | 20:30.387 | 60 | 2 | 1:36.196 | 29.861 | 30.751 | 35.584 | 284.2 | 1:53:02.062 | | | | | | | | | | | | | | | | | | |
| 11 | 3 | 1:40.181 | 31.346 | 32.077 | 36.758 | 276.9 | 22:10.568 | 61 | 2 | 1:35.708 | 29.833 | 30.652 | 35.223 | 280.5 | 1:54:37.770 | | | | | | | | | | | | | | | | | | |
| 12 | 3 | 1:38.882 | 31.858 | 32.108 | 34.916 | 284.2 | 23:49.450 | 62 | 2 | 1:36.126 | 30.044 | 30.861 | 35.221 | 282.0 | 1:56:13.896 | | | | | | | | | | | | | | | | | | |
| 13 | 3 | 1:36.051 | 30.237 | 30.777 | 35.037 | 280.5 | 25:25.501 | 63 | 2 | 1:35.314 | 29.806 | 30.636 | 34.872 | 284.2 | 1:57:49.210 | | | | | | | | | | | | | | | | | | |
| 14 | 3 | 1:38.113 | 32.435 | 30.791 | 34.887 | 282.0 | 27:03.614 | 64 | 2 | 1:37.915 | 29.937 | 30.858 | 37.120 | 284.2 | 1:59:27.125 | | | | | | | | | | | | | | | | | | |
| 15 | 3 | 1:38.166 | 30.259 | 31.035 | 36.872 | 282.7 | 28:41.780 | 65 | 2 | 1:40.901 | 32.078 | 32.243 | 36.580 | 268.7 | 2:01:08.026 | | | | | | | | | | | | | | | | | | |
| 16 | 3 | 2:02.211 | 30.955 | 31.201 | 1:00.055 | 280.5 | 30:43.991 | 66 | 2 | 1:40.954 | 31.328 | 33.330 | 36.296 | 281.2 | 2:02:48.980 | | | | | | | | | | | | | | | | | | |
| 17 | 3 | 3:27.234 B | 1:11.798 | 1:00.505 | 1:14.931 | | 34:11.225 | 67 | 2 | 1:44.952 | 31.262 | 32.754 | 40.936 | 281.2 | 2:04:33.932 | | | | | | | | | | | | | | | | | | |
| 18 | 3 | 4:06.563 | 1:51.343 | 1:01.080 | 1:14.140 | | 38:17.788 | 68 | 2 | 2:22.222 B | 34.815 | 37.924 | 1:09.483 | 257.1 | 2:06:56.154 | | | | | | | | | | | | | | | | | | |
| 19 | 3 | 3:28.016 | 1:12.700 | 1:01.286 | 1:14.030 | | 41:45.804 | 69 | 1 | 5:02.058 | 2:46.959 | 1:01.292 | 1:13.807 | | 2:11:58.212 | | | | | | | | | | | | | | | | | | |
| 20 | 3 | 1:44.383 | 36.762 | 32.428 | 35.193 | 226.4 | 43:30.187 | 70 | 1 | 3:28.211 | 1:12.651 | 1:01.557 | 1:14.003 | | 2:15:26.423 | | | | | | | | | | | | | | | | | | |
| 21 | 3 | 1:36.615 | 30.635 | 31.037 | 34.943 | 280.5 | 45:06.802 | 71 | 1 | 3:29.351 B | 1:12.860 | 1:01.360 | 1:15.131 | | 2:18:55.774 | | | | | | | | | | | | | | | | | | |
| 22 | 3 | 1:39.085 | 30.183 | 33.257 | 35.645 | 284.2 | 46:45.887 | 72 | 1 | 3:59.750 | 1:45.590 | 1:00.380 | 1:13.780 | | 2:22:55.524 | | | | | | | | | | | | | | | | | | |
| | | | | | | | | 73 | 1 | 1:51.844 | 42.299 | 33.617 | 35.928 | 197.4 | 2:24:47.368 | | | | | | | | | | | | | | | | | | |
| | | | | | | | | 74 | 1 | 1:38.485 | 32.220 | 31.399 | 34.866 | 282.7 | 2:26:25.853 | | | | | | | | | | | | | | | | | | |
| | | | | | | | | 75 | 1 | 1:35.454 | 29.892 | 31.230 | 34.332 | 284.2 | 2:28:01.307 | | | | | | | | | | | | | | | | | | |





EUROPEAN LE MANS SERIES
4 Hours of Portimao
Race

Sector Analysis

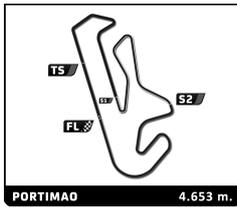
Lap under Red Flag Invalidated Lap Personal Best Session Best Crossing the pit lane

| Lap | D | Time | Sector 1 | Sector 2 | Sector 3 | T. Spd | Elapsed | Lap | D | Time | Sector 1 | Sector 2 | Sector 3 | T. Spd | Elapsed |
|-----|---|----------|----------|----------|----------|--------|-------------|-----|---|----------|----------|----------|----------|--------|-------------|
| 76 | 1 | 1:35.621 | 29.709 | 30.703 | 35.209 | 285.0 | 2:29:36.928 | 1 | 1 | 3:24.555 | 1:09.784 | 49.611 | 1:25.160 | | 3:24.555 |
| 77 | 1 | 1:35.888 | 29.467 | 30.477 | 35.944 | 281.2 | 2:31:12.816 | 2 | 1 | 2:20.357 | 53.500 | 42.726 | 44.131 | 188.5 | 5:44.912 |
| 78 | 1 | 1:36.439 | 29.698 | 30.814 | 35.927 | 280.5 | 2:32:49.255 | 3 | 1 | 2:01.704 | 39.727 | 40.691 | 41.286 | 268.0 | 7:46.616 |
| 79 | 1 | 1:35.709 | 29.481 | 30.837 | 35.391 | 284.2 | 2:34:24.964 | 4 | 1 | 1:58.111 | 38.420 | 38.255 | 41.436 | 270.7 | 9:44.727 |
| 80 | 1 | 1:36.587 | 30.923 | 30.916 | 34.748 | 274.1 | 2:36:01.551 | 5 | 1 | 1:56.070 | 37.607 | 37.560 | 40.903 | 270.0 | 11:40.797 |
| 81 | 1 | 1:36.134 | 29.558 | 30.593 | 35.983 | 284.2 | 2:37:37.685 | 6 | 1 | 1:51.418 | 36.563 | 35.975 | 38.880 | 270.0 | 13:32.215 |
| 82 | 1 | 1:35.136 | 29.520 | 30.583 | 35.033 | 279.8 | 2:39:12.821 | 7 | 1 | 1:46.732 | 34.440 | 34.235 | 38.057 | 275.5 | 15:18.947 |
| 83 | 1 | 1:33.952 | 29.241 | 30.357 | 34.354 | 285.7 | 2:40:46.773 | 8 | 1 | 1:42.972 | 32.763 | 33.065 | 37.144 | 277.6 | 17:01.919 |
| 84 | 1 | 1:36.682 | 30.069 | 31.049 | 35.564 | 288.8 | 2:42:23.455 | 9 | 1 | 1:42.905 | 32.498 | 33.283 | 37.124 | 278.4 | 18:44.824 |
| 85 | 1 | 1:35.488 | 29.965 | 30.600 | 34.923 | 284.2 | 2:43:58.943 | 10 | 1 | 1:44.824 | 33.297 | 33.106 | 38.421 | 282.0 | 20:29.648 |
| 86 | 1 | 1:36.665 | 31.560 | 30.525 | 34.580 | 288.8 | 2:45:35.608 | 11 | 1 | 1:40.799 | 31.701 | 32.230 | 36.868 | 277.6 | 22:10.447 |
| 87 | 1 | 1:34.770 | 29.496 | 30.373 | 34.901 | 285.7 | 2:47:10.378 | 12 | 1 | 1:42.567 | 32.960 | 33.594 | 36.013 | 281.2 | 23:53.014 |
| 88 | 1 | 1:34.850 | 29.567 | 30.461 | 34.822 | 284.2 | 2:48:45.228 | 13 | 1 | 1:39.553 | 31.167 | 32.413 | 35.973 | 280.5 | 25:32.567 |
| 89 | 1 | 1:34.950 | 29.337 | 31.110 | 34.503 | 285.0 | 2:50:20.178 | 14 | 1 | 1:40.312 | 31.136 | 31.865 | 37.311 | 282.0 | 27:12.879 |
| 90 | 1 | 2:45.957 | 33.491 | 59.716 | 1:12.750 | 288.0 | 2:53:06.135 | 15 | 1 | 1:39.429 | 31.186 | 32.522 | 35.721 | 281.2 | 28:52.308 |
| 91 | 1 | 3:28.045 | 1:11.770 | 1:01.236 | 1:15.039 | | 2:56:34.180 | 16 | 1 | 2:07.819 | 30.782 | 32.100 | 1:04.937 | 283.5 | 31:00.127 |
| 92 | 1 | 3:14.662 | 1:51.024 | 36.058 | 47.580 | | 2:59:48.842 | 17 | 1 | 4:03.489 | 1:47.853 | 1:01.429 | 1:14.207 | | 35:03.616 |
| 93 | 1 | 2:50.161 | 36.464 | 1:00.038 | 1:13.659 | 274.1 | 3:02:39.003 | 18 | 1 | 3:28.738 | 1:12.674 | 1:01.588 | 1:14.476 | | 38:32.354 |
| 94 | 1 | 2:08.678 | 53.077 | 35.865 | 39.736 | | 3:04:47.681 | 19 | 1 | 3:21.321 | 1:12.094 | 1:01.493 | 1:07.734 | | 41:53.675 |
| 95 | 1 | 1:49.371 | 34.324 | 34.989 | 40.058 | 274.1 | 3:06:37.052 | 20 | 1 | 1:42.923 | 32.981 | 34.028 | 35.914 | 256.5 | 43:36.598 |
| 96 | 1 | 1:50.893 | 34.458 | 36.139 | 40.296 | 274.8 | 3:08:27.945 | 21 | 1 | 1:37.606 | 30.708 | 31.312 | 35.586 | 282.0 | 45:14.204 |
| 97 | 1 | 1:49.496 | 35.449 | 34.475 | 39.572 | 267.3 | 3:10:17.441 | 22 | 1 | 1:37.788 | 30.243 | 31.077 | 36.468 | 284.2 | 46:51.992 |
| 98 | 1 | 1:47.225 | 33.701 | 34.459 | 39.065 | 275.5 | 3:12:04.666 | 23 | 1 | 1:38.820 | 31.827 | 31.616 | 35.377 | 284.2 | 48:30.812 |
| 99 | 1 | 1:45.379 | 33.512 | 33.860 | 38.007 | 277.6 | 3:13:50.045 | 24 | 1 | 1:36.688 | 30.310 | 31.102 | 35.276 | 285.0 | 50:07.500 |
| 100 | 1 | 1:46.268 | 33.417 | 33.427 | 39.424 | 276.2 | 3:15:36.313 | 25 | 1 | 1:39.716 | 30.355 | 33.824 | 35.537 | 285.7 | 51:47.216 |
| 101 | 1 | 1:44.874 | 32.449 | 33.838 | 38.587 | 275.5 | 3:17:21.187 | 26 | 1 | 1:36.059 | 30.052 | 30.944 | 35.063 | 285.7 | 53:23.275 |
| 102 | 1 | 1:44.833 | 32.335 | 33.801 | 38.697 | 275.5 | 3:19:06.020 | 27 | 1 | 1:38.664 | 31.893 | 31.251 | 35.520 | 288.8 | 55:01.939 |
| 103 | 1 | 1:46.769 | 33.463 | 34.371 | 38.935 | 275.5 | 3:20:52.789 | 28 | 1 | 1:38.235 | 31.979 | 31.154 | 35.102 | 288.8 | 56:40.174 |
| 104 | 1 | 1:56.219 | 34.117 | 35.459 | 46.643 | 274.8 | 3:22:49.008 | 29 | 1 | 1:38.817 | 31.213 | 31.553 | 36.051 | 288.0 | 58:18.991 |
| 105 | 1 | 2:47.456 | 1:39.037 | 32.632 | 35.787 | | 3:25:36.464 | 30 | 1 | 1:40.234 | 31.660 | 31.982 | 36.592 | 289.5 | 59:59.225 |
| 106 | 1 | 1:39.494 | 31.614 | 33.181 | 34.699 | 281.2 | 3:27:15.958 | 31 | 1 | 1:37.591 | 30.437 | 31.273 | 35.881 | 281.2 | 1:01:36.816 |
| 107 | 1 | 1:35.259 | 30.072 | 30.855 | 34.332 | 281.2 | 3:28:51.217 | 32 | 1 | 1:38.805 | 31.158 | 31.184 | 36.463 | 288.0 | 1:03:15.621 |
| 108 | 1 | 1:36.692 | 30.239 | 31.484 | 34.969 | 281.2 | 3:30:27.909 | 33 | 1 | 1:37.331 | 30.188 | 30.977 | 36.166 | 283.5 | 1:04:52.952 |
| 109 | 1 | 1:35.851 | 30.813 | 30.694 | 34.344 | 282.7 | 3:32:03.760 | 34 | 1 | 1:37.105 | 30.328 | 31.217 | 35.560 | 282.7 | 1:06:30.057 |
| 110 | 1 | 1:34.382 | 29.491 | 30.429 | 34.462 | 282.0 | 3:33:38.142 | 35 | 1 | 1:38.821 | 30.411 | 32.155 | 36.255 | 285.0 | 1:08:08.878 |
| 111 | 1 | 1:35.580 | 29.890 | 30.582 | 35.108 | 284.2 | 3:35:13.722 | 36 | 1 | 1:36.021 | 29.946 | 30.992 | 35.083 | 284.2 | 1:09:44.899 |
| 112 | 1 | 1:35.902 | 29.526 | 31.507 | 34.869 | 282.7 | 3:36:49.624 | 37 | 1 | 1:35.681 | 30.066 | 30.666 | 34.949 | 284.2 | 1:11:20.580 |
| 113 | 1 | 1:35.266 | 30.002 | 30.484 | 34.780 | 285.7 | 3:38:24.890 | 38 | 1 | 1:37.288 | 30.091 | 31.347 | 35.850 | 284.2 | 1:12:57.868 |
| 114 | 1 | 1:34.775 | 29.328 | 30.310 | 35.137 | 282.0 | 3:39:59.665 | 39 | 1 | 1:36.866 | 30.409 | 31.037 | 35.420 | 281.2 | 1:14:34.734 |
| 115 | 1 | 1:34.693 | 29.456 | 30.456 | 34.781 | 279.1 | 3:41:34.358 | 40 | 1 | 1:35.775 | 29.935 | 30.752 | 35.088 | 281.2 | 1:16:10.509 |
| 116 | 1 | 1:34.552 | 29.365 | 30.583 | 34.604 | 282.7 | 3:43:08.910 | 41 | 1 | 1:44.118 | 30.977 | 30.921 | 42.220 | 287.2 | 1:17:54.627 |
| 117 | 1 | 1:34.096 | 29.309 | 30.334 | 34.453 | 282.7 | 3:44:43.006 | 42 | 2 | 9:30.031 | 7:13.789 | 1:01.529 | 1:14.713 | | 1:27:24.658 |
| 118 | 1 | 1:36.348 | 29.441 | 31.126 | 35.781 | 284.2 | 3:46:19.354 | 43 | 2 | 3:33.486 | 1:13.102 | 1:44.133 | 36.251 | | 1:30:58.144 |
| 119 | 1 | 1:35.073 | 29.878 | 30.552 | 34.643 | 284.2 | 3:47:54.427 | 44 | 2 | 1:37.135 | 31.108 | 31.406 | 34.621 | 281.2 | 1:32:35.279 |
| 120 | 1 | 1:55.336 | 29.219 | 30.248 | 55.869 | 283.5 | 3:49:49.763 | 45 | 2 | 1:36.490 | 29.970 | 31.093 | 35.427 | 285.0 | 1:34:11.769 |
| 121 | 1 | 3:23.050 | 1:11.072 | 59.569 | 1:12.409 | | 3:53:12.813 | 46 | 2 | 1:35.888 | 30.155 | 31.140 | 34.593 | 282.7 | 1:35:47.657 |
| 122 | 1 | 3:24.342 | 1:11.219 | 1:00.160 | 1:12.963 | | 3:56:37.155 | 47 | 2 | 1:36.505 | 29.867 | 30.941 | 35.697 | 286.5 | 1:37:24.162 |
| 123 | 1 | 1:54.596 | 49.620 | 30.702 | 34.274 | | 3:58:31.751 | 48 | 2 | 1:35.857 | 29.940 | 31.111 | 34.806 | 286.5 | 1:39:00.019 |
| 124 | 1 | 1:33.656 | 29.351 | 30.153 | 34.152 | 280.5 | 4:00:05.407 | 49 | 2 | 1:36.575 | 29.673 | 31.218 | 35.684 | 285.7 | 1:40:36.594 |
| 125 | 1 | 1:35.295 | 29.271 | 30.572 | 35.452 | 285.7 | 4:01:40.702 | 50 | 2 | 1:35.724 | 29.729 | 30.829 | 35.166 | 285.7 | 1:42:12.318 |
| | | | | | | | | 51 | 2 | 1:38.414 | 29.974 | 32.674 | 35.766 | 285.7 | 1:43:50.732 |
| | | | | | | | | 52 | 2 | 1:38.757 | 30.892 | 32.199 | 35.666 | 282.7 | 1:45:29.489 |
| | | | | | | | | 53 | 2 | 1:36.398 | 30.289 | 31.184 | 34.925 | 281.2 | 1:47:05.887 |

35 **BHK Motorsport**
1. Francesco DRACONE 3. Markus POMMER
2. Sergio CAMPANA

Oreca 07 - Gibson
LMP2



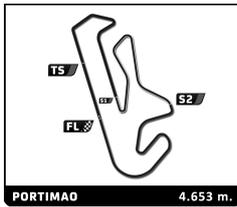


EUROPEAN LE MANS SERIES
4 Hours of Portimao
Race

Sector Analysis

| Lap under Red Flag | | | | | | | | | | | Invalidated Lap | Personal Best | Session Best | B Crossing the pit lane | | | | | | | | |
|--------------------|---|----------|----------|----------|----------|--------|-------------|---|---|----------|-----------------|---------------|--------------|-------------------------|-------------|---|----------|----------|--------|----------|-------|-----------|
| Lap | D | Time | Sector 1 | Sector 2 | Sector 3 | T. Spd | Elapsed | Lap | D | Time | Sector 1 | Sector 2 | Sector 3 | T. Spd | Elapsed | | | | | | | |
| 54 | 2 | 1:36.125 | 30.069 | 31.203 | 34.853 | 285.0 | 1:48:42.012 | 107 | 3 | 1:36.767 | 29.894 | 31.823 | 35.050 | 279.8 | 3:36:15.158 | | | | | | | |
| 55 | 2 | 1:36.812 | 29.856 | 31.563 | 35.393 | 285.7 | 1:50:18.824 | 108 | 3 | 1:36.036 | 30.512 | 30.889 | 34.635 | 268.7 | 3:37:51.194 | | | | | | | |
| 56 | 2 | 1:35.815 | 30.120 | 30.788 | 34.907 | 282.7 | 1:51:54.639 | 109 | 3 | 1:35.643 | 29.610 | 30.361 | 35.672 | 285.0 | 3:39:26.837 | | | | | | | |
| 57 | 2 | 1:35.666 | 29.764 | 30.593 | 35.309 | 285.0 | 1:53:30.305 | 110 | 3 | 1:36.141 | 29.949 | 31.166 | 35.026 | 279.1 | 3:41:02.978 | | | | | | | |
| 58 | 2 | 1:35.459 | 30.184 | 30.734 | 34.541 | 285.7 | 1:55:05.764 | 111 | 3 | 1:43.292 | 30.069 | 31.269 | 41.954 | 285.0 | 3:42:46.270 | | | | | | | |
| 59 | 2 | 1:34.877 | 29.646 | 30.584 | 34.647 | 284.2 | 1:56:40.641 | 112 | 3 | 2:24.086 | 1:18.824 | 30.745 | 34.517 | | 3:45:10.356 | | | | | | | |
| 60 | 2 | 1:36.647 | 29.831 | 31.129 | 35.687 | 286.5 | 1:58:17.288 | 113 | 3 | 1:34.750 | 29.758 | 30.561 | 34.431 | 282.0 | 3:46:45.106 | | | | | | | |
| 61 | 2 | 1:39.389 | 30.645 | 31.541 | 37.203 | 282.0 | 1:59:56.677 | 114 | 3 | 1:37.882 | 30.841 | 30.719 | 36.322 | 286.5 | 3:48:22.988 | | | | | | | |
| 62 | 2 | 1:44.069 | 31.746 | 33.112 | 39.211 | 280.5 | 2:01:40.746 | 115 | 3 | 2:28.515 | 30.697 | 43.078 | 1:14.740 | 285.0 | 3:50:51.503 | | | | | | | |
| 63 | 2 | 1:43.659 | 31.415 | 32.154 | 40.090 | 277.6 | 2:03:24.405 | 116 | 3 | 3:29.628 | 1:12.825 | 1:01.633 | 1:15.170 | | 3:54:21.131 | | | | | | | |
| 64 | 2 | 1:51.054 | 32.780 | 35.397 | 42.877 | 275.5 | 2:05:15.459 | 117 | 3 | 3:03.386 | 1:13.753 | 1:02.340 | 47.293 | | 3:57:24.517 | | | | | | | |
| 65 | 2 | 2:58.948 | 40.569 | 1:01.505 | 1:16.874 | 274.1 | 2:08:14.407 | 118 | 3 | 1:36.369 | 30.541 | 30.822 | 35.006 | 278.4 | 3:59:00.886 | | | | | | | |
| 66 | 2 | 4:37.243 | 2:21.098 | 1:01.648 | 1:14.497 | | 2:12:51.650 | 119 | 3 | 1:34.880 | 29.777 | 30.429 | 34.674 | 282.7 | 4:00:35.766 | | | | | | | |
| 67 | 2 | 3:29.561 | 1:13.278 | 1:01.394 | 1:14.889 | | 2:16:21.211 | <div style="border: 1px solid black; padding: 5px;"> 37 COOL Racing 1. Yifei YE 2. Niklas KRUETTEN 3. Nicolas LAPIERRE Oreca 07 - Gibson LMP2 </div> | | | | | | | 1 | 2 | 3:24.193 | 1:09.252 | 49.640 | 1:25.301 | | 3:24.193 |
| 68 | 2 | 3:28.363 | 1:12.943 | 1:01.138 | 1:14.282 | | 2:19:49.574 | | | | | | | | 2 | 2 | 2:34.819 | 1:05.124 | 43.873 | 45.822 | 200.0 | 5:59.012 |
| 69 | 2 | 3:20.745 | 1:13.024 | 1:01.245 | 1:06.476 | | 2:23:10.319 | | | | | | | | 3 | 2 | 2:03.737 | 39.489 | 41.073 | 43.175 | 265.4 | 8:02.749 |
| 70 | 2 | 1:47.071 | 34.085 | 34.207 | 38.779 | 256.5 | 2:24:57.390 | | | | | | | | 4 | 2 | 1:51.351 | 37.587 | 35.960 | 37.804 | 268.7 | 9:54.100 |
| 71 | 2 | 1:45.858 | 32.953 | 33.505 | 39.400 | 274.8 | 2:26:43.248 | | | | | | | | 5 | 2 | 1:48.392 | 36.615 | 34.447 | 37.330 | 275.5 | 11:42.492 |
| 72 | 2 | 1:47.272 | 33.406 | 34.013 | 39.853 | 276.2 | 2:28:30.520 | | | | | | | | 6 | 2 | 1:45.838 | 35.558 | 34.705 | 35.575 | 272.7 | 13:28.330 |
| 73 | 2 | 1:57.016 | 34.292 | 34.883 | 47.841 | 266.0 | 2:30:27.536 | | | | | | | | 7 | 2 | 1:38.365 | 32.892 | 30.916 | 34.557 | 277.6 | 15:06.695 |
| 74 | 3 | 3:54.321 | 2:42.833 | 33.627 | 37.861 | | 2:34:21.857 | | | | | | | | 8 | 2 | 1:39.313 | 32.064 | 31.780 | 35.469 | 281.2 | 16:46.008 |
| 75 | 3 | 1:40.568 | 32.439 | 31.534 | 36.595 | 279.8 | 2:36:02.425 | | | | | | | | 9 | 2 | 1:37.325 | 30.795 | 31.546 | 34.984 | 279.1 | 18:23.333 |
| 76 | 3 | 1:36.563 | 30.472 | 31.096 | 34.995 | 283.5 | 2:37:38.988 | | | | | | | | 10 | 2 | 1:36.373 | 31.408 | 30.478 | 34.487 | 280.5 | 19:59.706 |
| 77 | 3 | 1:36.515 | 30.780 | 30.859 | 34.876 | 285.0 | 2:39:15.503 | 11 | 2 | 1:36.517 | 30.208 | 30.878 | 35.431 | 279.8 | 21:36.223 | | | | | | | |
| 78 | 3 | 1:36.216 | 31.108 | 30.648 | 34.460 | 285.7 | 2:40:51.719 | 12 | 2 | 1:35.381 | 30.197 | 30.562 | 34.622 | 277.6 | 23:11.604 | | | | | | | |
| 79 | 3 | 1:35.416 | 29.712 | 30.929 | 34.775 | 286.5 | 2:42:27.135 | 13 | 2 | 1:39.573 | 31.769 | 32.316 | 35.488 | 284.2 | 24:51.177 | | | | | | | |
| 80 | 3 | 1:38.074 | 31.146 | 31.117 | 35.811 | 288.0 | 2:44:05.209 | 14 | 2 | 1:36.266 | 30.406 | 31.537 | 34.323 | 274.8 | 26:27.443 | | | | | | | |
| 81 | 3 | 1:38.918 | 29.825 | 31.831 | 37.262 | 287.2 | 2:45:44.127 | 15 | 2 | 1:35.463 | 29.974 | 30.924 | 34.565 | 283.5 | 28:02.906 | | | | | | | |
| 82 | 3 | 1:36.252 | 29.890 | 31.984 | 34.378 | 286.5 | 2:47:20.379 | 16 | 2 | 1:34.865 | 30.608 | 30.061 | 34.196 | 285.7 | 29:37.771 | | | | | | | |
| 83 | 3 | 1:35.638 | 30.712 | 30.645 | 34.281 | 285.7 | 2:48:56.017 | 17 | 2 | 2:57.125 | 40.452 | 1:01.196 | 1:15.477 | 285.0 | 32:34.896 | | | | | | | |
| 84 | 3 | 1:35.684 | 29.677 | 30.735 | 35.272 | 285.0 | 2:50:31.701 | 18 | 2 | 4:02.109 | 1:48.139 | 1:00.635 | 1:13.335 | | 36:37.005 | | | | | | | |
| 85 | 3 | 3:03.599 | 45.805 | 1:01.882 | 1:15.912 | 284.2 | 2:53:35.300 | 19 | 2 | 3:27.221 | 1:12.317 | 1:01.305 | 1:13.599 | | 40:04.226 | | | | | | | |
| 86 | 3 | 3:35.712 | 1:14.168 | 1:03.473 | 1:18.071 | | 2:57:11.012 | 20 | 2 | 2:35.184 | 1:12.652 | 46.782 | 35.750 | | 42:39.410 | | | | | | | |
| 87 | 3 | 3:10.196 | 1:42.443 | 41.195 | 46.558 | | 3:00:21.208 | 21 | 2 | 1:35.602 | 30.206 | 30.693 | 34.703 | 280.5 | 44:15.012 | | | | | | | |
| 88 | 3 | 2:59.384 | 58.233 | 1:03.887 | 57.264 | 203.0 | 3:03:20.592 | 22 | 2 | 1:35.372 | 30.086 | 30.889 | 34.397 | 284.2 | 45:50.384 | | | | | | | |
| 89 | 3 | 2:07.472 | 40.062 | 41.016 | 46.394 | 244.3 | 3:05:28.064 | 23 | 2 | 1:36.420 | 29.935 | 31.361 | 35.124 | 283.5 | 47:26.804 | | | | | | | |
| 90 | 3 | 2:03.418 | 39.349 | 40.026 | 44.043 | 253.5 | 3:07:31.482 | 24 | 2 | 1:34.359 | 29.705 | 30.391 | 34.263 | 283.5 | 49:01.163 | | | | | | | |
| 91 | 3 | 1:59.895 | 37.955 | 38.156 | 43.784 | 252.9 | 3:09:31.377 | 25 | 2 | 1:36.635 | 30.515 | 31.524 | 34.596 | 284.2 | 50:37.798 | | | | | | | |
| 92 | 3 | 1:56.054 | 37.060 | 36.801 | 42.193 | 256.5 | 3:11:27.431 | 26 | 2 | 1:34.156 | 29.528 | 30.148 | 34.480 | 283.5 | 52:11.954 | | | | | | | |
| 93 | 3 | 1:46.657 | 34.690 | 34.735 | 37.232 | 274.1 | 3:13:14.088 | 27 | 2 | 1:34.916 | 29.892 | 30.430 | 34.594 | 285.0 | 53:46.870 | | | | | | | |
| 94 | 3 | 1:46.821 | 32.544 | 33.271 | 41.006 | 276.2 | 3:15:00.909 | 28 | 2 | 1:34.789 | 29.899 | 30.272 | 34.618 | 285.0 | 55:21.659 | | | | | | | |
| 95 | 3 | 1:42.136 | 33.032 | 32.609 | 36.495 | 272.0 | 3:16:43.045 | 29 | 2 | 1:35.536 | 30.600 | 30.465 | 34.471 | 285.0 | 56:57.195 | | | | | | | |
| 96 | 3 | 1:40.736 | 31.695 | 32.454 | 36.587 | 279.1 | 3:18:23.781 | 30 | 2 | 1:34.294 | 29.787 | 30.234 | 34.273 | 282.0 | 58:31.489 | | | | | | | |
| 97 | 3 | 1:38.582 | 31.334 | 31.632 | 35.616 | 266.0 | 3:20:02.363 | 31 | 2 | 1:34.541 | 29.753 | 30.296 | 34.492 | 283.5 | 1:00:06.030 | | | | | | | |
| 98 | 3 | 1:38.902 | 30.490 | 32.235 | 36.177 | 283.5 | 3:21:41.265 | 32 | 2 | 1:35.624 | 29.684 | 30.587 | 35.353 | 283.5 | 1:01:41.654 | | | | | | | |
| 99 | 3 | 1:36.596 | 30.369 | 31.223 | 35.004 | 279.8 | 3:23:17.861 | 33 | 2 | 1:35.667 | 30.446 | 30.546 | 34.675 | 283.5 | 1:03:17.321 | | | | | | | |
| 100 | 3 | 1:38.329 | 31.243 | 31.603 | 35.483 | 285.0 | 3:24:56.190 | 34 | 2 | 1:35.942 | 29.786 | 30.430 | 35.726 | 283.5 | 1:04:53.263 | | | | | | | |
| 101 | 3 | 1:39.866 | 32.388 | 32.180 | 35.298 | 283.5 | 3:26:36.056 | 35 | 2 | 1:37.339 | 30.199 | 31.212 | 35.928 | 282.0 | 1:06:30.602 | | | | | | | |
| 102 | 3 | 1:36.860 | 30.909 | 31.224 | 34.727 | 279.8 | 3:28:12.916 | 36 | 2 | 1:35.527 | 29.864 | 30.860 | 34.803 | 284.2 | 1:08:06.129 | | | | | | | |
| 103 | 3 | 1:35.553 | 30.176 | 30.712 | 34.665 | 281.2 | 3:29:48.469 | 37 | 2 | 1:34.785 | 29.828 | 30.321 | 34.636 | 282.0 | 1:09:40.914 | | | | | | | |
| 104 | 3 | 1:36.809 | 30.074 | 31.731 | 35.004 | 284.2 | 3:31:25.278 | | | | | | | | | | | | | | | |
| 105 | 3 | 1:36.598 | 29.846 | 30.929 | 35.823 | 285.0 | 3:33:01.876 | | | | | | | | | | | | | | | |
| 106 | 3 | 1:36.515 | 29.745 | 30.528 | 36.242 | 281.2 | 3:34:38.391 | | | | | | | | | | | | | | | |



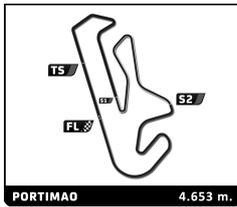


EUROPEAN LE MANS SERIES
4 Hours of Portimao
Race

Sector Analysis

| | | | | | | | | | | | Lap under Red Flag | | Invalidated Lap | | Personal Best | | Session Best | | B Crossing the pit lane | | | |
|-----|---|-----------------|---------------|----------|----------|--------|-------------|-------------|-----|----------|--------------------|----------|-----------------|---------------|--|-------------|-------------------|--|-------------------------|--|--|--|
| Lap | D | Time | Sector 1 | Sector 2 | Sector 3 | T. Spd | Elapsed | Lap | D | Time | Sector 1 | Sector 2 | Sector 3 | T. Spd | Elapsed | | | | | | | |
| 38 | 2 | 1:34.698 | 29.773 | 30.268 | 34.657 | 282.0 | 1:11:15.612 | 91 | 3 | 2:46.756 | B | 31.298 | 1:00.263 | 1:15.195 | 284.2 | 2:53:04.551 | | | | | | |
| 39 | 2 | 1:35.129 | 29.786 | 30.429 | 34.914 | 284.2 | 1:12:50.741 | 92 | 1 | 4:27.123 | | 2:10.911 | 1:02.042 | 1:14.170 | | 2:57:31.674 | | | | | | |
| 40 | 2 | 1:34.945 | 29.685 | 30.415 | 34.845 | 282.7 | 1:14:25.686 | 93 | 1 | 2:24.493 | | 55.592 | 41.703 | 47.198 | | 2:59:56.167 | | | | | | |
| 41 | 2 | 1:34.004 | 29.647 | 30.133 | 34.224 | 282.7 | 1:15:59.690 | 94 | 1 | 2:59.885 | | 40.721 | 1:02.614 | 1:16.550 | 266.0 | 3:02:56.052 | | | | | | |
| 42 | 2 | 1:36.455 | 31.359 | 30.519 | 34.577 | 282.7 | 1:17:36.145 | 95 | 1 | 2:16.539 | | 48.574 | 41.841 | 46.124 | 200.0 | 3:05:12.591 | | | | | | |
| 43 | 2 | 1:40.601 | B | 30.092 | 30.542 | 39.967 | 282.0 | 1:19:16.746 | 96 | 1 | 2:03.003 | | 38.740 | 40.280 | 43.983 | 267.3 | 3:07:15.594 | | | | | |
| 44 | 3 | 2:57.248 | 1:50.584 | 31.915 | 34.749 | | 1:22:13.994 | 97 | 1 | 1:57.566 | | 37.677 | 37.583 | 42.306 | 269.3 | 3:09:13.160 | | | | | | |
| 45 | 3 | 2:29.111 | 30.734 | 45.204 | 1:13.173 | 284.2 | 1:24:43.105 | 98 | 1 | 1:49.608 | | 35.556 | 35.725 | 38.327 | 268.0 | 3:11:02.768 | | | | | | |
| 46 | 3 | 3:27.300 | 1:12.395 | 1:00.790 | 1:14.115 | | 1:28:10.405 | 99 | 1 | 1:47.642 | | 34.314 | 34.563 | 38.765 | 274.8 | 3:12:50.410 | | | | | | |
| 47 | 3 | 2:46.339 | 1:11.778 | 58.868 | 35.693 | | 1:30:56.744 | 100 | 1 | 1:44.179 | | 33.871 | 33.714 | 36.594 | 276.9 | 3:14:34.589 | | | | | | |
| 48 | 3 | 1:34.824 | 29.876 | 30.531 | 34.417 | 276.2 | 1:32:31.568 | 101 | 1 | 1:39.844 | | 31.946 | 31.982 | 35.916 | 278.4 | 3:16:14.433 | | | | | | |
| 49 | 3 | 1:34.537 | 29.624 | 30.352 | 34.561 | 281.2 | 1:34:06.105 | 102 | 1 | 1:39.428 | | 30.955 | 31.585 | 36.888 | 279.1 | 3:17:53.861 | | | | | | |
| 50 | 3 | 1:34.964 | 29.628 | 30.290 | 35.046 | 281.2 | 1:35:41.069 | 103 | 1 | 1:39.976 | | 33.005 | 31.970 | 35.001 | 279.1 | 3:19:33.837 | | | | | | |
| 51 | 3 | 1:34.394 | 29.766 | 30.198 | 34.430 | 282.7 | 1:37:15.463 | 104 | 1 | 1:35.846 | | 30.410 | 30.526 | 34.910 | 280.5 | 3:21:09.683 | | | | | | |
| 52 | 3 | 1:34.844 | 29.772 | 30.456 | 34.616 | 285.7 | 1:38:50.307 | 105 | 1 | 1:37.307 | | 30.660 | 31.460 | 35.187 | 282.0 | 3:22:46.990 | | | | | | |
| 53 | 3 | 1:35.549 | 29.587 | 30.663 | 35.299 | 282.7 | 1:40:25.856 | 106 | 1 | 1:38.016 | | 29.919 | 30.649 | 37.448 | 280.5 | 3:24:25.006 | | | | | | |
| 54 | 3 | 1:35.188 | 29.927 | 30.757 | 34.504 | 284.2 | 1:42:01.044 | 107 | 1 | 1:36.464 | | 30.395 | 31.372 | 34.697 | 279.8 | 3:26:01.470 | | | | | | |
| 55 | 3 | 1:34.585 | 29.581 | 30.558 | 34.446 | 279.8 | 1:43:35.629 | 108 | 1 | 1:36.463 | | 30.286 | 30.860 | 35.317 | 279.1 | 3:27:37.933 | | | | | | |
| 56 | 3 | 1:35.018 | 29.476 | 30.466 | 35.076 | 283.5 | 1:45:10.647 | 109 | 1 | 1:34.582 | | 29.927 | 30.287 | 34.368 | 279.8 | 3:29:12.515 | | | | | | |
| 57 | 3 | 1:35.940 | 30.581 | 30.580 | 34.779 | 285.7 | 1:46:46.587 | 110 | 1 | 1:35.236 | | 29.760 | 30.827 | 34.649 | 281.2 | 3:30:47.751 | | | | | | |
| 58 | 3 | 1:35.153 | 29.837 | 30.328 | 34.988 | 282.7 | 1:48:21.740 | 111 | 1 | 1:36.209 | | 31.019 | 30.789 | 34.401 | 283.5 | 3:32:23.960 | | | | | | |
| 59 | 3 | 1:34.322 | 29.695 | 30.238 | 34.389 | 282.7 | 1:49:56.062 | 112 | 1 | 1:33.810 | | 29.475 | 30.015 | 34.320 | 281.2 | 3:33:57.770 | | | | | | |
| 60 | 3 | 1:33.805 | 29.382 | 30.146 | 34.277 | 283.5 | 1:51:29.867 | 113 | 1 | 1:35.064 | | 30.044 | 30.562 | 34.458 | 282.7 | 3:35:32.834 | | | | | | |
| 61 | 3 | 1:34.612 | 30.108 | 30.110 | 34.394 | 284.2 | 1:53:04.479 | 114 | 1 | 1:35.910 | | 30.368 | 31.297 | 34.245 | 284.2 | 3:37:08.744 | | | | | | |
| 62 | 3 | 1:34.508 | 29.763 | 30.345 | 34.400 | 284.2 | 1:54:38.987 | 115 | 1 | 1:33.818 | | 29.394 | 30.154 | 34.270 | 282.0 | 3:38:42.562 | | | | | | |
| 63 | 3 | 1:36.322 | 30.041 | 31.133 | 35.148 | 286.5 | 1:56:15.309 | 116 | 1 | 1:40.426 | B | 30.100 | 30.452 | 39.874 | 284.2 | 3:40:22.988 | | | | | | |
| 64 | 3 | 1:34.425 | 29.515 | 30.238 | 34.672 | 282.7 | 1:57:49.734 | 117 | 1 | 2:22.799 | | 1:17.546 | 30.487 | 34.766 | | 3:42:45.787 | | | | | | |
| 65 | 3 | 1:37.470 | 29.905 | 30.719 | 36.846 | 285.0 | 1:59:27.204 | 118 | 1 | 1:35.096 | | 30.406 | 30.286 | 34.404 | 282.0 | 3:44:20.883 | | | | | | |
| 66 | 3 | 1:38.688 | 31.271 | 31.649 | 35.768 | 277.6 | 2:01:05.892 | 119 | 1 | 1:34.597 | | 29.449 | 30.215 | 34.933 | 282.7 | 3:45:55.480 | | | | | | |
| 67 | 3 | 1:38.831 | 31.600 | 31.468 | 35.763 | 285.0 | 2:02:44.723 | 120 | 1 | 1:34.578 | | 29.704 | 30.409 | 34.465 | 281.2 | 3:47:30.058 | | | | | | |
| 68 | 3 | 1:50.707 | B | 30.972 | 32.842 | 46.893 | 280.5 | 2:04:35.430 | 121 | 1 | 1:33.867 | | 29.474 | 30.188 | 34.205 | 283.5 | 3:49:03.925 | | | | | |
| 69 | 3 | 4:06.182 | 1:49.922 | 1:01.926 | 1:14.334 | | 2:08:41.612 | 122 | 1 | 2:57.347 | | 43.922 | 59.946 | 1:13.479 | 283.5 | 3:52:01.272 | | | | | | |
| 70 | 3 | 3:29.919 | 1:12.321 | 1:02.535 | 1:15.063 | | 2:12:11.531 | 123 | 1 | 3:28.271 | | 1:13.741 | 1:01.137 | 1:13.393 | | 3:55:29.543 | | | | | | |
| 71 | 3 | 3:29.303 | 1:13.005 | 1:01.982 | 1:14.316 | | 2:15:40.834 | 124 | 1 | 2:29.856 | | 1:11.983 | 41.724 | 36.149 | | 3:57:59.399 | | | | | | |
| 72 | 3 | 3:29.009 | 1:13.150 | 1:01.665 | 1:14.194 | | 2:19:09.843 | 125 | 1 | 1:34.884 | | 29.928 | 30.782 | 34.174 | 274.8 | 3:59:34.283 | | | | | | |
| 73 | 3 | 3:28.755 | 1:13.216 | 1:01.452 | 1:14.087 | | 2:22:38.598 | 126 | 1 | 1:34.701 | | 29.407 | 30.231 | 35.063 | 282.7 | 4:01:08.984 | | | | | | |
| 74 | 3 | 2:01.614 | 51.960 | 32.925 | 36.729 | | 2:24:40.212 | | | | | | | | 43 Inter Europol Competition | | Oreca 07 - Gibson | | | | | |
| 75 | 3 | 1:38.644 | 31.376 | 31.539 | 35.729 | 274.8 | 2:26:18.856 | | | | | | | | 1.David HEINEMEIER-HANS3.Pietro FITTIPALDI | | LMP2 | | | | | |
| 76 | 3 | 1:36.843 | 30.052 | 31.460 | 35.331 | 282.0 | 2:27:55.699 | | | | | | | | 2.Fabio SCHERER | | | | | | | |
| 77 | 3 | 1:35.967 | 29.948 | 31.009 | 35.010 | 284.2 | 2:29:31.666 | 1 | 3 | 3:23.314 | | 1:04.671 | 50.451 | 1:28.192 | | 3:23.314 | | | | | | |
| 78 | 3 | 1:37.667 | 29.956 | 31.274 | 36.437 | 285.0 | 2:31:09.333 | 2 | 3 | 2:12.595 | | 49.337 | 40.307 | 42.951 | 195.7 | 5:35.909 | | | | | | |
| 79 | 3 | 1:36.518 | 29.899 | 30.886 | 35.733 | 281.2 | 2:32:45.851 | 3 | 3 | 1:54.171 | | 38.189 | 37.610 | 38.372 | 271.4 | 7:30.080 | | | | | | |
| 80 | 3 | 1:36.790 | 30.574 | 30.699 | 35.517 | 285.7 | 2:34:22.641 | 4 | 3 | 1:49.565 | | 37.160 | 35.211 | 37.194 | 272.0 | 9:19.645 | | | | | | |
| 81 | 3 | 1:36.619 | 30.648 | 30.838 | 35.133 | 283.5 | 2:35:59.260 | 5 | 3 | 1:45.661 | | 35.612 | 33.632 | 36.417 | 277.6 | 11:05.306 | | | | | | |
| 82 | 3 | 1:35.655 | 29.729 | 30.829 | 35.097 | 283.5 | 2:37:34.915 | 6 | 3 | 1:42.333 | | 33.938 | 32.813 | 35.582 | 278.4 | 12:47.639 | | | | | | |
| 83 | 3 | 1:35.406 | 29.732 | 30.536 | 35.138 | 284.2 | 2:39:10.321 | 7 | 3 | 1:40.491 | | 32.898 | 32.548 | 35.045 | 282.0 | 14:28.130 | | | | | | |
| 84 | 3 | 1:34.607 | 29.703 | 30.334 | 34.570 | 285.0 | 2:40:44.928 | 8 | 3 | 1:40.470 | | 31.837 | 32.863 | 35.770 | 281.2 | 16:08.600 | | | | | | |
| 85 | 3 | 1:37.334 | 31.691 | 30.713 | 34.930 | 289.5 | 2:42:22.262 | 9 | 3 | 1:38.006 | | 32.749 | 30.828 | 34.429 | 280.5 | 17:46.606 | | | | | | |
| 86 | 3 | 1:35.172 | 29.621 | 30.812 | 34.739 | 286.5 | 2:43:57.434 | 10 | 3 | 1:37.284 | | 31.359 | 31.134 | 34.791 | 284.2 | 19:23.890 | | | | | | |
| 87 | 3 | 1:35.508 | 30.405 | 30.621 | 34.482 | 286.5 | 2:45:32.942 | 11 | 3 | 1:36.587 | | 31.439 | 30.337 | 34.811 | 284.2 | 21:00.477 | | | | | | |
| 88 | 3 | 1:35.056 | 29.719 | 30.810 | 34.527 | 285.0 | 2:47:07.998 | 12 | 3 | 1:34.333 | | 29.985 | 29.990 | 34.358 | 280.5 | 22:34.810 | | | | | | |
| 89 | 3 | 1:34.585 | 29.553 | 30.551 | 34.481 | 285.0 | 2:48:42.583 | 13 | 3 | 1:35.451 | | 29.986 | 30.795 | 34.670 | 283.5 | 24:10.261 | | | | | | |
| 90 | 3 | 1:35.212 | 29.794 | 30.401 | 35.017 | 285.7 | 2:50:17.795 | 14 | 3 | 1:35.253 | | 30.612 | 30.001 | 34.640 | 288.8 | 25:45.514 | | | | | | |



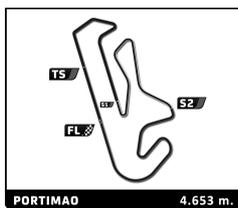


EUROPEAN LE MANS SERIES
4 Hours of Portimao
Race

Sector Analysis

| | | | | | | | | | | | Lap under Red Flag | Invalidated Lap | Personal Best | Session Best | B Crossing the pit lane | |
|-----|---|----------|----------|----------|----------|--------|-------------|-----|---|----------|--------------------|-----------------|---------------|--------------|-------------------------|--|
| Lap | D | Time | Sector 1 | Sector 2 | Sector 3 | T. Spd | Elapsed | Lap | D | Time | Sector 1 | Sector 2 | Sector 3 | T. Spd | Elapsed | |
| 15 | 3 | 1:35.729 | 30.401 | 31.222 | 34.106 | 285.0 | 27:21.243 | 68 | 1 | 2:06.625 | 34.862 | 37.754 | 54.009 | 267.3 | 2:05:51.283 | |
| 16 | 3 | 1:34.323 | 29.740 | 30.080 | 34.503 | 284.2 | 28:55.566 | 69 | 2 | 4:34.157 | 2:16.208 | 1:02.646 | 1:15.303 | | 2:10:25.440 | |
| 17 | 3 | 2:07.341 | 29.682 | 30.431 | 1:07.228 | 283.5 | 31:02.907 | 70 | 2 | 3:32.989 | 1:14.115 | 1:03.035 | 1:15.839 | | 2:13:58.429 | |
| 18 | 3 | 3:28.597 | 1:12.068 | 1:00.761 | 1:15.768 | | 34:31.504 | 71 | 2 | 3:29.887 | 1:13.274 | 1:01.921 | 1:14.692 | | 2:17:28.316 | |
| 19 | 3 | 4:03.750 | 1:48.920 | 1:00.910 | 1:13.920 | | 38:35.254 | 72 | 2 | 3:30.055 | 1:13.579 | 1:01.767 | 1:14.709 | | 2:20:58.371 | |
| 20 | 3 | 3:20.151 | 1:12.260 | 1:01.092 | 1:06.799 | | 41:55.405 | 73 | 2 | 2:51.880 | 1:13.273 | 58.133 | 40.474 | | 2:23:50.251 | |
| 21 | 3 | 1:42.667 | 33.392 | 32.470 | 36.805 | 259.6 | 43:38.072 | 74 | 2 | 1:43.104 | 33.293 | 32.893 | 36.918 | 266.7 | 2:25:33.355 | |
| 22 | 3 | 1:35.164 | 29.879 | 30.606 | 34.679 | 284.2 | 45:13.236 | 75 | 2 | 1:39.200 | 31.606 | 31.956 | 35.638 | 278.4 | 2:27:12.555 | |
| 23 | 3 | 1:34.740 | 29.577 | 30.254 | 34.909 | 285.0 | 46:47.976 | 76 | 2 | 1:36.068 | 30.194 | 30.647 | 35.227 | 276.9 | 2:28:48.623 | |
| 24 | 3 | 1:35.769 | 30.229 | 30.870 | 34.670 | 286.5 | 48:23.745 | 77 | 2 | 1:35.573 | 30.637 | 30.520 | 34.416 | 281.2 | 2:30:24.196 | |
| 25 | 3 | 1:35.137 | 29.647 | 30.974 | 34.516 | 285.7 | 49:58.882 | 78 | 2 | 1:36.565 | 30.250 | 30.779 | 35.536 | 285.7 | 2:32:00.761 | |
| 26 | 3 | 1:34.852 | 29.584 | 30.359 | 34.909 | 286.5 | 51:33.734 | 79 | 2 | 1:34.715 | 29.761 | 30.708 | 34.246 | 280.5 | 2:33:35.476 | |
| 27 | 3 | 1:34.436 | 29.689 | 30.391 | 34.356 | 285.0 | 53:08.170 | 80 | 2 | 1:34.433 | 29.679 | 30.461 | 34.293 | 283.5 | 2:35:09.909 | |
| 28 | 3 | 1:35.268 | 29.701 | 30.893 | 34.674 | 286.5 | 54:43.438 | 81 | 2 | 1:36.278 | 31.048 | 30.794 | 34.436 | 284.2 | 2:36:46.187 | |
| 29 | 3 | 1:35.772 | 30.606 | 30.290 | 34.876 | 287.2 | 56:19.210 | 82 | 2 | 1:35.700 | 30.310 | 30.646 | 34.744 | 285.0 | 2:38:21.887 | |
| 30 | 3 | 1:33.914 | 29.813 | 29.950 | 34.151 | 285.0 | 57:53.124 | 83 | 2 | 1:35.021 | 30.163 | 30.508 | 34.350 | 284.2 | 2:39:56.908 | |
| 31 | 3 | 1:33.859 | 29.376 | 29.876 | 34.607 | 284.2 | 59:26.983 | 84 | 2 | 1:36.259 | 29.888 | 31.020 | 35.351 | 286.5 | 2:41:33.167 | |
| 32 | 3 | 1:34.425 | 29.485 | 30.448 | 34.492 | 285.7 | 1:01:01.408 | 85 | 2 | 1:34.553 | 29.920 | 30.339 | 34.294 | 282.0 | 2:43:07.720 | |
| 33 | 3 | 1:34.313 | 29.389 | 30.534 | 34.390 | 286.5 | 1:02:35.721 | 86 | 2 | 1:35.623 | 29.522 | 31.566 | 34.535 | 286.5 | 2:44:43.343 | |
| 34 | 3 | 1:35.227 | 30.663 | 30.156 | 34.408 | 285.7 | 1:04:10.948 | 87 | 2 | 1:35.390 | 29.437 | 30.948 | 35.005 | 285.7 | 2:46:18.733 | |
| 35 | 3 | 1:35.196 | 30.072 | 30.132 | 34.992 | 286.5 | 1:05:46.144 | 88 | 2 | 1:34.285 | 29.402 | 30.302 | 34.581 | 285.7 | 2:47:53.018 | |
| 36 | 3 | 1:33.925 | 29.473 | 30.115 | 34.337 | 280.5 | 1:07:20.069 | 89 | 2 | 1:34.656 | 29.565 | 30.320 | 34.771 | 285.0 | 2:49:27.674 | |
| 37 | 3 | 1:33.806 | 29.460 | 29.934 | 34.412 | 284.2 | 1:08:53.875 | 90 | 2 | 1:58.876 | 29.627 | 30.239 | 59.010 | 285.7 | 2:51:26.550 | |
| 38 | 3 | 1:34.917 | 29.588 | 30.120 | 35.209 | 284.2 | 1:10:28.792 | 91 | 2 | 3:28.699 | 1:11.865 | 1:01.417 | 1:15.417 | | 2:54:55.249 | |
| 39 | 3 | 1:35.091 | 29.948 | 30.388 | 34.755 | 286.5 | 1:12:03.883 | 92 | 2 | 3:51.376 | 2:06.616 | 59.206 | 45.554 | | 2:58:46.625 | |
| 40 | 3 | 1:35.037 | 29.502 | 30.423 | 35.112 | 285.0 | 1:13:38.920 | 93 | 2 | 2:26.379 | 39.414 | 40.385 | 1:06.580 | 261.5 | 3:01:13.004 | |
| 41 | 3 | 1:35.627 | 29.785 | 30.860 | 34.982 | 285.7 | 1:15:14.547 | 94 | 2 | 2:51.578 | 1:13.717 | 51.700 | 46.161 | | 3:04:04.582 | |
| 42 | 3 | 1:36.341 | 30.114 | 31.286 | 34.941 | 286.5 | 1:16:50.888 | 95 | 2 | 2:02.738 | 38.226 | 39.360 | 45.152 | 255.9 | 3:06:07.320 | |
| 43 | 3 | 1:34.608 | 29.540 | 30.173 | 34.895 | 285.7 | 1:18:25.496 | 96 | 2 | 1:58.255 | 37.677 | 38.069 | 42.509 | 262.8 | 3:08:05.575 | |
| 44 | 3 | 1:41.559 | 29.967 | 30.501 | 41.091 | 287.2 | 1:20:07.055 | 97 | 2 | 1:54.197 | 36.435 | 36.964 | 40.798 | 270.0 | 3:09:59.772 | |
| 45 | 1 | 3:06.175 | 1:52.179 | 31.461 | 42.535 | | 1:23:13.230 | 98 | 2 | 1:46.064 | 34.198 | 34.010 | 37.856 | 271.4 | 3:11:45.836 | |
| 46 | 1 | 3:26.179 | 1:11.916 | 1:00.738 | 1:13.525 | | 1:26:39.409 | 99 | 2 | 1:43.132 | 32.552 | 33.123 | 37.457 | 276.9 | 3:13:28.968 | |
| 47 | 1 | 3:27.200 | 1:12.247 | 1:01.097 | 1:13.856 | | 1:30:06.609 | 100 | 2 | 1:40.142 | 31.712 | 31.954 | 36.476 | 278.4 | 3:15:09.110 | |
| 48 | 1 | 1:52.112 | 43.390 | 32.000 | 36.722 | 176.8 | 1:31:58.721 | 101 | 2 | 1:38.155 | 31.500 | 31.274 | 35.381 | 282.7 | 3:16:47.265 | |
| 49 | 1 | 1:38.819 | 30.841 | 32.062 | 35.916 | 279.1 | 1:33:37.540 | 102 | 2 | 1:36.697 | 30.029 | 31.822 | 34.846 | 281.2 | 3:18:23.962 | |
| 50 | 1 | 1:38.995 | 30.515 | 32.675 | 35.805 | 283.5 | 1:35:16.535 | 103 | 2 | 1:35.080 | 29.893 | 30.584 | 34.603 | 285.0 | 3:19:59.042 | |
| 51 | 1 | 1:37.501 | 30.343 | 31.002 | 36.156 | 283.5 | 1:36:54.036 | 104 | 2 | 1:37.113 | 31.616 | 30.112 | 35.385 | 283.5 | 3:21:36.155 | |
| 52 | 1 | 1:36.515 | 30.300 | 30.949 | 35.266 | 279.8 | 1:38:30.551 | 105 | 2 | 1:35.028 | 29.846 | 30.376 | 34.806 | 281.2 | 3:23:11.183 | |
| 53 | 1 | 1:35.933 | 30.115 | 30.678 | 35.140 | 288.0 | 1:40:06.484 | 106 | 2 | 1:40.499 | 30.815 | 33.044 | 36.640 | 281.2 | 3:24:51.682 | |
| 54 | 1 | 1:36.392 | 30.124 | 30.490 | 35.778 | 283.5 | 1:41:42.876 | 107 | 2 | 1:37.370 | 31.271 | 31.501 | 34.598 | 279.1 | 3:26:29.052 | |
| 55 | 1 | 1:37.976 | 30.557 | 31.501 | 35.918 | 285.0 | 1:43:20.852 | 108 | 2 | 1:34.567 | 30.021 | 30.271 | 34.275 | 281.2 | 3:28:03.619 | |
| 56 | 1 | 1:37.574 | 30.367 | 30.854 | 36.353 | 282.7 | 1:44:58.426 | 109 | 2 | 1:37.170 | 30.017 | 31.516 | 35.637 | 282.7 | 3:29:40.789 | |
| 57 | 1 | 1:38.411 | 31.661 | 31.354 | 35.396 | 280.5 | 1:46:36.837 | 110 | 2 | 1:34.146 | 29.544 | 30.447 | 34.155 | 282.7 | 3:31:14.935 | |
| 58 | 1 | 1:36.092 | 30.250 | 30.736 | 35.106 | 282.7 | 1:48:12.929 | 111 | 2 | 1:34.914 | 29.409 | 31.315 | 34.190 | 283.5 | 3:32:49.849 | |
| 59 | 1 | 1:36.624 | 30.839 | 30.770 | 35.015 | 284.2 | 1:49:49.553 | 112 | 2 | 1:34.626 | 29.492 | 30.723 | 34.411 | 284.2 | 3:34:24.475 | |
| 60 | 1 | 1:35.865 | 29.872 | 30.677 | 35.316 | 282.7 | 1:51:25.418 | 113 | 2 | 1:34.012 | 29.377 | 30.116 | 34.519 | 285.0 | 3:35:58.487 | |
| 61 | 1 | 1:35.628 | 29.862 | 30.388 | 35.378 | 282.7 | 1:53:01.046 | 114 | 2 | 1:34.450 | 30.029 | 30.094 | 34.327 | 286.5 | 3:37:32.937 | |
| 62 | 1 | 1:35.650 | 29.924 | 30.375 | 35.351 | 282.7 | 1:54:36.696 | 115 | 2 | 1:34.586 | 29.476 | 30.469 | 34.641 | 285.7 | 3:39:07.523 | |
| 63 | 1 | 1:36.870 | 30.448 | 31.055 | 35.367 | 283.5 | 1:56:13.566 | 116 | 2 | 1:34.943 | 29.576 | 30.863 | 34.504 | 285.7 | 3:40:42.466 | |
| 64 | 1 | 1:35.279 | 29.807 | 30.504 | 34.968 | 282.7 | 1:57:48.845 | 117 | 2 | 1:40.517 | 29.627 | 30.209 | 40.681 | 285.0 | 3:42:22.983 | |
| 65 | 1 | 1:37.003 | 29.911 | 30.681 | 36.411 | 282.7 | 1:59:25.848 | 118 | 1 | 2:26.414 | 1:19.434 | 30.961 | 36.019 | | 3:44:49.397 | |
| 66 | 1 | 1:39.438 | 30.606 | 31.659 | 37.173 | 279.8 | 2:01:05.286 | 119 | 1 | 1:37.657 | 30.585 | 30.760 | 36.312 | 281.2 | 3:46:27.054 | |
| 67 | 1 | 2:39.372 | 31.827 | 1:04.115 | 1:03.430 | 280.5 | 2:03:44.658 | 120 | 1 | 1:36.730 | 30.434 | 30.885 | 35.411 | 278.4 | 3:48:03.784 | |





EUROPEAN LE MANS SERIES
4 Hours of Portimao
Race

Sector Analysis

Lap under Red Flag Invalidated Lap Personal Best Session Best Crossing the pit lane

| Lap | D | Time | Sector 1 | Sector 2 | Sector 3 | T. Spd | Elapsed | Lap | D | Time | Sector 1 | Sector 2 | Sector 3 | T. Spd | Elapsed |
|-----|---|----------|----------|----------|----------|--------|-------------|-----|---|----------|----------|----------|----------|--------|-------------|
| 121 | 1 | 2:06.589 | 30.433 | 31.580 | 1:04.576 | 283.5 | 3:50:10.373 | 46 | 2 | 1:35.192 | 29.768 | 30.853 | 34.571 | 284.2 | 1:46:59.665 |
| 122 | 1 | 3:26.974 | 1:12.350 | 1:00.834 | 1:13.790 | | 3:53:37.347 | 47 | 2 | 1:36.344 | 30.556 | 30.557 | 35.231 | 285.7 | 1:48:36.009 |
| 123 | 1 | 3:26.827 | 1:12.179 | 1:00.904 | 1:13.744 | | 3:57:04.174 | 48 | 2 | 1:35.272 | 29.937 | 30.702 | 34.633 | 282.0 | 1:50:11.281 |
| 124 | 1 | 1:43.754 | 35.790 | 32.105 | 35.859 | 235.8 | 3:58:47.928 | 49 | 2 | 1:35.026 | 29.778 | 30.434 | 34.814 | 284.2 | 1:51:46.307 |
| 125 | 1 | 1:37.090 | 30.855 | 30.889 | 35.346 | 280.5 | 4:00:25.018 | 50 | 2 | 1:34.256 | 29.555 | 30.292 | 34.409 | 283.5 | 1:53:20.563 |

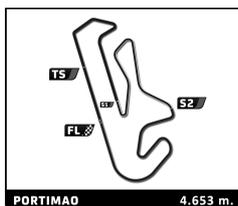
47 **Algarve Pro Racing** Oreca 07 - Gibson
1. John FALB 3. James ALLEN LMP2 P/A
2. Alexander PERONI

| | | | | | | | |
|----|---|-----------|------------|----------|----------|-------|-------------|
| 1 | 1 | 3:22.493 | 1:00.228 | 51.821 | 1:30.444 | | 3:22.493 |
| 2 | 1 | 2:53.491 | B 57.337 | 52.999 | 1:03.155 | 188.2 | 6:15.984 |
| 3 | 1 | 19:19.568 | ... | 32.074 | 35.427 | | 25:35.552 |
| 4 | 1 | 1:38.048 | 30.513 | 31.160 | 36.375 | 278.4 | 27:13.600 |
| 5 | 1 | 1:36.426 | 30.530 | 31.091 | 34.805 | 282.7 | 28:50.026 |
| 6 | 1 | 2:07.479 | 30.227 | 31.801 | 1:05.451 | 282.0 | 30:57.505 |
| 7 | 1 | 3:28.691 | B 1:11.903 | 1:00.927 | 1:15.861 | | 34:26.196 |
| 8 | 1 | 3:51.176 | 1:35.947 | 1:01.001 | 1:14.228 | | 38:17.372 |
| 9 | 1 | 3:27.945 | 1:12.675 | 1:01.125 | 1:14.145 | | 41:45.317 |
| 10 | 1 | 1:41.621 | 35.178 | 31.364 | 35.079 | 225.5 | 43:26.938 |
| 11 | 1 | 1:36.471 | 30.288 | 31.271 | 34.912 | 282.7 | 45:03.409 |
| 12 | 1 | 1:36.671 | 30.556 | 31.251 | 34.864 | 284.2 | 46:40.080 |
| 13 | 1 | 1:36.455 | 30.097 | 30.983 | 35.375 | 283.5 | 48:16.535 |
| 14 | 1 | 1:36.789 | 30.761 | 31.180 | 34.848 | 284.2 | 49:53.324 |
| 15 | 1 | 1:37.197 | 31.151 | 31.081 | 34.965 | 284.2 | 51:30.521 |
| 16 | 1 | 1:36.052 | 30.308 | 31.042 | 34.702 | 283.5 | 53:06.573 |
| 17 | 1 | 1:38.001 | 30.419 | 31.838 | 35.744 | 285.0 | 54:44.574 |
| 18 | 1 | 1:37.620 | 30.399 | 31.667 | 35.554 | 285.0 | 56:22.194 |
| 19 | 1 | 1:38.187 | 31.458 | 31.033 | 35.696 | 282.7 | 58:00.381 |
| 20 | 1 | 1:36.216 | 30.400 | 30.899 | 34.917 | 279.1 | 59:36.597 |
| 21 | 1 | 1:36.588 | 30.221 | 30.916 | 35.451 | 282.7 | 1:01:13.185 |
| 22 | 1 | 1:36.904 | 30.755 | 31.014 | 35.135 | 282.7 | 1:02:50.089 |
| 23 | 1 | 1:39.172 | 32.665 | 31.327 | 35.180 | 258.4 | 1:04:29.261 |
| 24 | 1 | 1:37.139 | 30.611 | 31.249 | 35.279 | 282.7 | 1:06:06.400 |
| 25 | 1 | 1:36.769 | 30.282 | 31.286 | 35.201 | 282.0 | 1:07:43.169 |
| 26 | 1 | 1:38.232 | 31.162 | 32.297 | 34.773 | 284.2 | 1:09:21.401 |
| 27 | 1 | 1:36.479 | 30.216 | 31.070 | 35.193 | 283.5 | 1:10:57.880 |
| 28 | 1 | 1:41.369 | B 30.269 | 30.760 | 40.340 | 282.7 | 1:12:39.249 |
| 29 | 1 | 2:00.896 | 53.763 | 30.932 | 36.201 | | 1:14:40.145 |
| 30 | 1 | 1:37.201 | 30.633 | 31.453 | 35.115 | 277.6 | 1:16:17.346 |
| 31 | 1 | 1:36.209 | 30.299 | 30.911 | 34.999 | 282.7 | 1:17:53.555 |
| 32 | 1 | 1:42.607 | B 30.869 | 31.122 | 40.616 | 283.5 | 1:19:36.162 |
| 33 | 2 | 2:44.841 | 1:36.873 | 31.515 | 36.453 | | 1:22:21.003 |
| 34 | 2 | 2:35.242 | 31.501 | 50.456 | 1:13.285 | 273.4 | 1:24:56.245 |
| 35 | 2 | 3:24.828 | 1:11.469 | 59.957 | 1:13.402 | | 1:28:21.073 |
| 36 | 2 | 2:40.749 | 1:11.456 | 53.018 | 36.275 | | 1:31:01.822 |
| 37 | 2 | 1:35.371 | 30.057 | 30.707 | 34.607 | 276.9 | 1:32:37.193 |
| 38 | 2 | 1:35.877 | 29.837 | 30.650 | 35.390 | 285.0 | 1:34:13.070 |
| 39 | 2 | 1:35.623 | 29.825 | 31.353 | 34.445 | 279.8 | 1:35:48.693 |
| 40 | 2 | 1:35.701 | 29.770 | 30.671 | 35.260 | 286.5 | 1:37:24.394 |
| 41 | 2 | 1:36.206 | 30.231 | 31.370 | 34.605 | 288.0 | 1:39:00.600 |
| 42 | 2 | 1:36.195 | 29.780 | 30.826 | 35.589 | 286.5 | 1:40:36.795 |
| 43 | 2 | 1:35.746 | 29.892 | 30.874 | 34.980 | 289.5 | 1:42:12.541 |
| 44 | 2 | 1:36.449 | 30.188 | 31.243 | 35.018 | 288.8 | 1:43:48.990 |
| 45 | 2 | 1:35.483 | 30.447 | 30.416 | 34.620 | 285.7 | 1:45:24.473 |

51 **Team Virage** Oreca 07 - Gibson
1. Rob HODES 3. Gabriel AUBRY LMP2 P/A
2. Ian RODRIGUEZ

| | | | | | | | |
|----|---|----------|------------|----------|----------|-------|-------------|
| 1 | 1 | 3:25.142 | 1:12.693 | 49.376 | 1:23.073 | | 3:25.142 |
| 2 | 1 | 2:25.692 | 54.392 | 43.764 | 47.536 | 168.7 | 5:50.834 |
| 3 | 1 | 2:28.866 | 59.998 | 43.437 | 45.431 | 264.1 | 8:19.700 |
| 4 | 1 | 2:04.398 | 41.830 | 39.457 | 43.111 | 259.0 | 10:24.098 |
| 5 | 1 | 1:59.828 | 38.836 | 38.282 | 42.710 | 266.0 | 12:23.926 |
| 6 | 1 | 1:59.210 | 39.402 | 38.295 | 41.513 | 241.1 | 14:23.136 |
| 7 | 1 | 1:52.611 | 35.421 | 37.668 | 39.522 | 271.4 | 16:15.747 |
| 8 | 1 | 1:52.785 | 37.338 | 36.256 | 39.191 | 246.6 | 18:08.532 |
| 9 | 1 | 1:44.946 | 33.720 | 33.739 | 37.487 | 276.2 | 19:53.478 |
| 10 | 1 | 1:44.942 | 33.610 | 33.783 | 37.549 | 277.6 | 21:38.420 |
| 11 | 1 | 1:44.445 | 32.714 | 33.480 | 38.251 | 279.8 | 23:22.865 |
| 12 | 1 | 1:40.901 | 32.438 | 32.229 | 36.234 | 272.7 | 25:03.766 |
| 13 | 1 | 1:39.746 | 31.024 | 32.191 | 36.531 | 279.1 | 26:43.512 |
| 14 | 1 | 1:39.317 | 31.277 | 31.658 | 36.382 | 277.6 | 28:22.829 |
| 15 | 1 | 1:52.617 | 34.126 | 32.290 | 46.201 | 282.0 | 30:15.446 |
| 16 | 1 | 3:29.347 | B 1:12.015 | 1:01.017 | 1:16.315 | | 33:44.793 |
| 17 | 1 | 4:03.765 | 1:48.605 | 1:01.145 | 1:14.015 | | 37:48.558 |
| 18 | 1 | 3:28.209 | 1:12.885 | 1:01.174 | 1:14.150 | | 41:16.767 |
| 19 | 1 | 2:08.220 | 55.329 | 34.990 | 37.901 | | 43:24.987 |
| 20 | 1 | 1:40.566 | 31.982 | 33.069 | 35.515 | 277.6 | 45:05.553 |
| 21 | 1 | 1:41.456 | 30.965 | 33.583 | 36.908 | 282.0 | 46:47.009 |
| 22 | 1 | 1:38.518 | 30.852 | 31.240 | 36.426 | 282.0 | 48:25.527 |
| 23 | 1 | 1:38.786 | 31.752 | 31.679 | 35.355 | 281.2 | 50:04.313 |
| 24 | 1 | 1:39.617 | 31.547 | 32.519 | 35.551 | 283.5 | 51:43.930 |
| 25 | 1 | 1:38.747 | 30.782 | 32.395 | 35.570 | 282.0 | 53:22.677 |
| 26 | 1 | 1:38.969 | 31.008 | 31.844 | 36.117 | 282.0 | 55:01.646 |
| 27 | 1 | 1:37.998 | 30.861 | 31.537 | 35.600 | 281.2 | 56:39.644 |
| 28 | 1 | 1:39.162 | 31.252 | 31.735 | 36.175 | 277.6 | 58:18.806 |
| 29 | 1 | 1:40.788 | 31.355 | 31.919 | 37.514 | 283.5 | 59:59.594 |
| 30 | 1 | 1:46.694 | B 31.046 | 31.574 | 44.074 | 277.6 | 1:01:46.288 |
| 31 | 3 | 2:49.686 | 1:43.508 | 31.220 | 34.958 | | 1:04:35.974 |
| 32 | 3 | 1:35.631 | 29.994 | 30.890 | 34.747 | 281.2 | 1:06:11.605 |
| 33 | 3 | 1:35.668 | 30.249 | 30.714 | 34.705 | 282.0 | 1:07:47.273 |
| 34 | 3 | 1:36.317 | 30.353 | 30.915 | 35.049 | 281.2 | 1:09:23.590 |
| 35 | 3 | 1:35.074 | 29.524 | 30.609 | 34.941 | 281.2 | 1:10:58.664 |
| 36 | 3 | 1:35.970 | 29.861 | 30.868 | 35.241 | 282.7 | 1:12:34.634 |
| 37 | 3 | 1:35.344 | 30.005 | 30.592 | 34.747 | 283.5 | 1:14:09.978 |
| 38 | 3 | 1:34.497 | 29.618 | 30.355 | 34.524 | 281.2 | 1:15:44.475 |
| 39 | 3 | 1:35.731 | 30.593 | 30.533 | 34.605 | 282.0 | 1:17:20.206 |



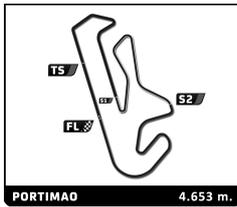


EUROPEAN LE MANS SERIES
4 Hours of Portimao
Race

Sector Analysis

| | | | | | | | | | | | | | | Lap under Red Flag | Invalidated Lap | Personal Best | Session Best | B Crossing the pit lane | |
|---|---|-------------------|---------------|---------------|---------------|--------|-------------|-----|---|-------------------|----------|----------|----------|--------------------|-----------------|---------------|--------------|-------------------------|--|
| Lap | D | Time | Sector 1 | Sector 2 | Sector 3 | T. Spd | Elapsed | Lap | D | Time | Sector 1 | Sector 2 | Sector 3 | T. Spd | Elapsed | | | | |
| 40 | 3 | 1:35.129 | 29.906 | 30.461 | 34.762 | 281.2 | 1:18:55.335 | 7 | 1 | 1:53.768 | 36.497 | 36.113 | 41.158 | 254.1 | 16:06.371 | | | | |
| 41 | 3 | 1:36.588 | 30.163 | 30.587 | 35.838 | 282.7 | 1:20:31.923 | 8 | 1 | 1:51.856 | 36.271 | 35.182 | 40.403 | 254.1 | 17:58.227 | | | | |
| 42 | 3 | 1:37.073 | 29.898 | 31.874 | 35.301 | 279.1 | 1:22:08.996 | 9 | 1 | 1:49.479 | 34.618 | 35.127 | 39.734 | 254.7 | 19:47.706 | | | | |
| 43 | 3 | 2:28.433 B | 29.718 | 43.941 | 1:14.774 | 284.2 | 1:24:37.429 | 10 | 1 | 1:49.063 | 33.971 | 35.820 | 39.272 | 255.3 | 21:36.769 | | | | |
| 44 | 3 | 4:11.421 | 1:56.588 | 1:00.802 | 1:14.031 | | 1:28:48.850 | 11 | 1 | 1:46.146 | 33.405 | 33.975 | 38.766 | 255.9 | 23:22.915 | | | | |
| 45 | 3 | 2:30.977 | 1:12.763 | 40.805 | 37.409 | | 1:31:19.827 | 12 | 1 | 1:47.429 | 34.668 | 34.049 | 38.712 | 255.3 | 25:10.344 | | | | |
| 46 | 3 | 1:41.003 | 32.084 | 32.183 | 36.736 | 273.4 | 1:33:00.830 | 13 | 1 | 1:46.993 | 34.332 | 34.199 | 38.462 | 256.5 | 26:57.337 | | | | |
| 47 | 3 | 1:39.819 | 31.556 | 32.099 | 36.164 | 263.4 | 1:34:40.649 | 14 | 1 | 1:46.952 | 33.119 | 34.056 | 39.777 | 257.1 | 28:44.289 | | | | |
| 48 | 3 | 1:39.220 | 30.958 | 32.043 | 36.219 | 266.7 | 1:36:19.869 | 15 | 1 | 2:12.615 | 33.523 | 33.685 | 1:05.407 | 253.5 | 30:56.904 | | | | |
| 49 | 3 | 1:38.588 | 30.891 | 31.776 | 35.921 | 266.7 | 1:37:58.457 | 16 | 1 | 3:28.626 B | 1:12.097 | 1:00.443 | 1:16.086 | | 34:25.530 | | | | |
| 50 | 3 | 1:46.507 B | 31.442 | 31.685 | 43.380 | 266.7 | 1:39:44.964 | 17 | 1 | 4:10.998 | 1:56.834 | 1:00.606 | 1:13.558 | | 38:36.528 | | | | |
| 51 | 2 | 2:22:35.446 | ... | 51.961 | 1:15.373 | | 3:02:20.410 | 18 | 1 | 3:19.670 | 1:12.397 | 1:00.697 | 1:06.576 | | 41:56.198 | | | | |
| 52 | 2 | 2:20.504 | 1:01.414 | 36.932 | 42.158 | | 3:04:40.914 | 19 | 1 | 1:47.721 | 35.023 | 34.277 | 38.421 | 240.0 | 43:43.919 | | | | |
| 53 | 2 | 1:52.350 | 35.534 | 36.346 | 40.470 | 270.0 | 3:06:33.264 | 20 | 1 | 1:46.193 | 33.825 | 34.270 | 38.098 | 259.0 | 45:30.112 | | | | |
| 54 | 2 | 1:54.861 | 35.415 | 37.939 | 41.507 | 273.4 | 3:08:28.125 | 21 | 1 | 1:44.071 | 32.916 | 33.274 | 37.881 | 259.6 | 47:14.183 | | | | |
| 55 | 2 | 1:50.544 | 36.558 | 34.963 | 39.023 | 270.0 | 3:10:18.669 | 22 | 1 | 1:45.007 | 32.950 | 33.400 | 38.657 | 259.6 | 48:59.190 | | | | |
| 56 | 2 | 1:47.186 | 33.780 | 34.929 | 38.477 | 275.5 | 3:12:05.855 | 23 | 1 | 1:44.471 | 32.934 | 33.346 | 38.191 | 259.0 | 50:43.661 | | | | |
| 57 | 2 | 1:47.622 | 34.172 | 34.974 | 38.476 | 274.1 | 3:13:53.477 | 24 | 1 | 1:44.974 | 33.296 | 33.640 | 38.038 | 259.0 | 52:28.635 | | | | |
| 58 | 2 | 1:46.206 | 34.142 | 33.715 | 38.349 | 275.5 | 3:15:39.683 | 25 | 1 | 1:45.131 | 32.770 | 33.607 | 38.754 | 259.6 | 54:13.766 | | | | |
| 59 | 2 | 1:44.974 | 33.028 | 33.773 | 38.173 | 275.5 | 3:17:24.657 | 26 | 1 | 1:45.948 | 33.368 | 34.114 | 38.466 | 259.0 | 55:59.714 | | | | |
| 60 | 2 | 1:46.190 | 33.062 | 34.309 | 38.819 | 274.1 | 3:19:10.847 | 27 | 1 | 1:44.678 | 32.817 | 33.589 | 38.272 | 258.4 | 57:44.392 | | | | |
| 61 | 2 | 1:47.023 | 32.915 | 34.498 | 39.610 | 272.0 | 3:20:57.870 | 28 | 1 | 1:44.618 | 32.812 | 33.289 | 38.517 | 257.8 | 59:29.010 | | | | |
| 62 | 2 | 1:52.064 B | 33.116 | 34.180 | 44.768 | 272.7 | 3:22:49.934 | 29 | 1 | 1:45.752 | 33.603 | 33.729 | 38.420 | 257.1 | 1:01:14.762 | | | | |
| 63 | 2 | 2:49.660 | 1:40.980 | 32.892 | 35.788 | | 3:25:39.594 | 30 | 1 | 1:44.562 | 32.926 | 33.361 | 38.275 | 259.0 | 1:02:59.324 | | | | |
| 64 | 2 | 1:37.252 | 30.619 | 31.935 | 34.698 | 278.4 | 3:27:16.846 | 31 | 1 | 1:44.653 | 33.205 | 33.479 | 37.969 | 256.5 | 1:04:43.977 | | | | |
| 65 | 2 | 1:35.128 | 29.969 | 30.836 | 34.323 | 281.2 | 3:28:51.974 | 32 | 1 | 1:43.592 | 32.584 | 33.079 | 37.929 | 258.4 | 1:06:27.569 | | | | |
| 66 | 2 | 1:36.486 | 30.419 | 30.836 | 35.231 | 282.7 | 3:30:28.460 | 33 | 1 | 1:44.933 | 33.138 | 33.807 | 37.988 | 258.4 | 1:08:12.502 | | | | |
| 67 | 2 | 1:36.553 | 30.935 | 31.200 | 34.418 | 285.0 | 3:32:05.013 | 34 | 1 | 1:44.916 | 32.966 | 33.598 | 38.352 | 259.6 | 1:09:57.418 | | | | |
| 68 | 2 | 1:34.904 | 30.088 | 30.535 | 34.281 | 282.0 | 3:33:39.917 | 35 | 1 | 1:45.713 | 33.765 | 33.326 | 38.622 | 257.8 | 1:11:43.131 | | | | |
| 69 | 2 | 1:34.825 | 29.601 | 30.672 | 34.552 | 282.0 | 3:35:14.742 | 36 | 1 | 1:46.486 | 34.035 | 33.816 | 38.635 | 260.2 | 1:13:29.617 | | | | |
| 70 | 2 | 1:34.980 | 29.595 | 30.903 | 34.482 | 282.0 | 3:36:49.722 | 37 | 1 | 1:44.604 | 32.950 | 33.578 | 38.076 | 262.1 | 1:15:14.221 | | | | |
| 71 | 2 | 1:36.136 | 30.206 | 30.627 | 35.303 | 288.8 | 3:38:25.858 | 38 | 1 | 1:45.551 | 33.308 | 33.806 | 38.437 | 260.2 | 1:16:59.772 | | | | |
| 72 | 2 | 1:34.397 | 29.533 | 30.474 | 34.390 | 282.0 | 3:40:00.255 | 39 | 1 | 1:46.057 | 33.111 | 33.460 | 39.486 | 259.6 | 1:18:45.829 | | | | |
| 73 | 2 | 1:34.993 | 29.543 | 30.547 | 34.903 | 283.5 | 3:41:35.248 | 40 | 1 | 1:46.566 | 33.607 | 33.733 | 39.226 | 256.5 | 1:20:32.395 | | | | |
| 74 | 2 | 1:34.306 | 29.455 | 30.365 | 34.486 | 282.7 | 3:43:09.554 | 41 | 1 | 1:47.102 | 33.522 | 34.708 | 38.872 | 257.8 | 1:22:19.497 | | | | |
| 75 | 2 | 1:34.733 | 29.453 | 30.437 | 34.843 | 283.5 | 3:44:44.287 | 42 | 1 | 2:41.642 | 33.634 | 54.601 | 1:13.407 | 257.8 | 1:25:01.139 | | | | |
| 76 | 2 | 1:35.736 | 30.350 | 30.589 | 34.797 | 279.1 | 3:46:20.023 | 43 | 1 | 3:26.004 | 1:12.117 | 1:00.437 | 1:13.450 | | 1:28:27.143 | | | | |
| 77 | 2 | 1:35.567 | 29.779 | 30.692 | 35.096 | 282.0 | 3:47:55.590 | 44 | 1 | 2:41.346 | 1:12.264 | 50.075 | 39.007 | | 1:31:08.489 | | | | |
| 78 | 2 | 1:55.456 | 29.387 | 30.266 | 55.803 | 282.7 | 3:49:51.046 | 45 | 1 | 1:52.655 B | 33.500 | 34.036 | 45.119 | 257.1 | 1:33:01.144 | | | | |
| 79 | 2 | 3:26.390 | 1:12.203 | 1:00.632 | 1:13.555 | | 3:53:17.436 | 46 | 2 | 2:51.392 | 1:40.246 | 33.518 | 37.628 | | 1:35:52.536 | | | | |
| 80 | 2 | 3:27.602 | 1:12.720 | 1:00.860 | 1:14.022 | | 3:56:45.038 | 47 | 2 | 1:42.435 | 32.299 | 32.741 | 37.395 | 257.8 | 1:37:34.971 | | | | |
| 81 | 2 | 1:52.115 | 46.069 | 31.080 | 34.966 | | 3:58:37.153 | 48 | 2 | 1:42.511 | 32.302 | 32.799 | 37.410 | 257.8 | 1:39:17.482 | | | | |
| 82 | 2 | 1:34.242 | 29.832 | 30.295 | 34.115 | 277.6 | 4:00:11.395 | 49 | 2 | 1:43.527 | 32.589 | 33.020 | 37.918 | 259.0 | 1:41:01.009 | | | | |
| 83 | 2 | 1:33.595 | 29.338 | 30.139 | 34.118 | 282.0 | 4:01:44.990 | 50 | 2 | 1:42.778 | 32.488 | 32.754 | 37.536 | 258.4 | 1:42:43.787 | | | | |
| 57 Kessel Racing Ferrari 488 GTE Evo | | | | | | | | | | | | | | | | | | | |
| 1. Takeshi KIMURA 3. Mikkel JENSEN LMGT-E | | | | | | | | | | | | | | | | | | | |
| 2. Frederik SCHANDORFF | | | | | | | | | | | | | | | | | | | |
| 1 | 1 | 3:31.463 | 1:37.566 | 51.936 | 1:01.961 | | 3:31.463 | 51 | 2 | 1:43.175 | 32.261 | 33.254 | 37.660 | 259.0 | 1:44:26.962 | | | | |
| 2 | 1 | 2:28.040 | 52.009 | 47.344 | 48.687 | 184.0 | 5:59.503 | 52 | 2 | 1:43.243 | 32.406 | 32.916 | 37.921 | 258.4 | 1:46:10.205 | | | | |
| 3 | 1 | 2:10.543 | 44.040 | 42.244 | 44.259 | 240.5 | 8:10.046 | 53 | 2 | 1:42.843 | 32.371 | 32.886 | 37.586 | 258.4 | 1:47:53.048 | | | | |
| 4 | 1 | 2:04.722 | 41.727 | 40.166 | 42.829 | 244.3 | 10:14.768 | 54 | 2 | 1:43.080 | 32.528 | 32.793 | 37.759 | 257.8 | 1:49:36.128 | | | | |
| 5 | 1 | 2:01.095 | 39.987 | 38.441 | 42.667 | 239.5 | 12:15.863 | 55 | 2 | 1:42.799 | 32.260 | 32.959 | 37.580 | 259.6 | 1:51:18.927 | | | | |
| 6 | 1 | 1:56.740 | 38.091 | 37.205 | 41.444 | 251.2 | 14:12.603 | 56 | 2 | 1:43.593 | 32.706 | 32.943 | 37.944 | 260.9 | 1:53:02.520 | | | | |
| 57 | 2 | 1:42.481 | 32.227 | 32.755 | 37.499 | 259.6 | 1:54:45.001 | 57 | 2 | 1:42.812 | 32.324 | 32.841 | 37.647 | 258.4 | 1:56:27.813 | | | | |
| 58 | 2 | 1:42.812 | 32.324 | 32.841 | 37.647 | 258.4 | 1:56:27.813 | 59 | 2 | 1:42.785 | 32.257 | 32.753 | 37.775 | 259.0 | 1:58:10.598 | | | | |



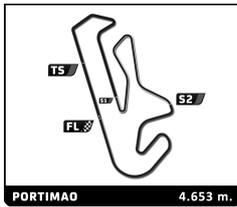


EUROPEAN LE MANS SERIES
4 Hours of Portimao
Race

Sector Analysis

| Lap under Red Flag | | | | | | | | | | | Invalidated Lap | Personal Best | Session Best | B Crossing the pit lane | |
|--------------------|---|----------|----------|----------|----------|--------|-------------|--|---|----------|-----------------|---------------|--------------|-------------------------|-------------|
| Lap | D | Time | Sector 1 | Sector 2 | Sector 3 | T. Spd | Elapsed | Lap | D | Time | Sector 1 | Sector 2 | Sector 3 | T. Spd | Elapsed |
| 60 | 2 | 1:46.095 | 32.430 | 33.514 | 40.151 | 257.8 | 1:59:56.693 | 113 | 3 | 2:17.285 | 32.331 | 32.684 | 1:12.270 | 258.4 | 3:50:28.367 |
| 61 | 2 | 1:47.678 | 33.725 | 34.619 | 39.334 | 256.5 | 2:01:44.371 | 114 | 3 | 3:26.603 | 1:12.022 | 1:00.447 | 1:14.134 | | 3:53:54.970 |
| 62 | 2 | 1:49.678 | 33.383 | 34.216 | 42.079 | 258.4 | 2:03:34.049 | 115 | 3 | 3:17.133 | 1:12.060 | 1:00.455 | 1:04.618 | | 3:57:12.103 |
| 63 | 2 | 1:55.875 | 34.459 | 36.307 | 45.109 | 254.7 | 2:05:29.924 | 116 | 3 | 1:44.114 | 33.755 | 32.907 | 37.452 | 240.0 | 3:58:56.217 |
| 64 | 2 | 3:00.835 | B 42.540 | 1:01.600 | 1:16.695 | 247.7 | 2:08:30.759 | 117 | 3 | 1:42.581 | 32.414 | 32.738 | 37.429 | 257.8 | 4:00:38.798 |
| 65 | 2 | 4:19.919 | 2:03.526 | 1:01.657 | 1:14.736 | | 2:12:50.678 | 60 Iron Lynx Ferrari 488 GTE Evo | | | | | | | |
| 66 | 2 | 3:29.552 | 1:13.202 | 1:01.430 | 1:14.920 | | 2:16:20.230 | 1.Matteo CRESSONI LMGT6 | | | | | | | |
| 67 | 2 | 3:28.385 | 1:12.898 | 1:01.102 | 1:14.385 | | 2:19:48.615 | 2.Davide RIGON | | | | | | | |
| 68 | 2 | 3:21.778 | 1:12.821 | 1:00.976 | 1:07.981 | | 2:23:10.393 | 1 | 3 | 3:32.513 | 1:41.251 | 52.184 | 59.078 | | 3:32.513 |
| 69 | 2 | 1:49.909 | 35.489 | 35.092 | 39.328 | 235.8 | 2:25:00.302 | 2 | 3 | 2:52.267 | 1:18.611 | 45.525 | 48.131 | 181.8 | 6:24.780 |
| 70 | 2 | 1:46.084 | 33.364 | 33.904 | 38.816 | 255.3 | 2:26:46.386 | 3 | 3 | 2:11.657 | 43.876 | 42.319 | 45.462 | 230.3 | 8:36.437 |
| 71 | 2 | 1:46.566 | 33.358 | 33.987 | 39.221 | 255.3 | 2:28:32.952 | 4 | 3 | 2:14.085 | 42.123 | 43.246 | 48.716 | 245.5 | 10:50.522 |
| 72 | 2 | 1:48.938 | 33.694 | 35.037 | 40.207 | 253.5 | 2:30:21.890 | 5 | 3 | 2:04.228 | 41.000 | 39.235 | 43.993 | 232.3 | 12:54.750 |
| 73 | 2 | 1:48.606 | 34.415 | 34.257 | 39.934 | 252.9 | 2:32:10.496 | 6 | 3 | 1:57.759 | 39.125 | 37.088 | 41.546 | 235.8 | 14:52.509 |
| 74 | 2 | 1:48.868 | 33.892 | 35.161 | 39.815 | 254.1 | 2:33:59.364 | 7 | 3 | 1:57.464 | 38.300 | 37.500 | 41.664 | 250.0 | 16:49.973 |
| 75 | 2 | 1:49.736 | 34.067 | 34.887 | 40.782 | 254.1 | 2:35:49.100 | 8 | 3 | 1:51.030 | 35.724 | 35.225 | 40.081 | 252.3 | 18:41.003 |
| 76 | 2 | 1:49.221 | 34.120 | 34.781 | 40.320 | 252.3 | 2:37:38.321 | 9 | 3 | 1:50.677 | 34.691 | 34.585 | 41.401 | 252.3 | 20:31.680 |
| 77 | 2 | 1:48.088 | 33.978 | 34.473 | 39.637 | 255.3 | 2:39:26.409 | 10 | 3 | 1:47.509 | 34.378 | 34.055 | 39.076 | 251.2 | 22:19.189 |
| 78 | 2 | 1:47.617 | 33.767 | 34.357 | 39.493 | 255.9 | 2:41:14.026 | 11 | 3 | 1:49.917 | 34.513 | 36.107 | 39.297 | 252.9 | 24:09.106 |
| 79 | 2 | 1:47.401 | 33.587 | 34.117 | 39.697 | 255.9 | 2:43:01.427 | 12 | 3 | 1:49.523 | 36.436 | 34.319 | 38.768 | 252.9 | 25:58.629 |
| 80 | 2 | 1:48.895 | 33.883 | 35.544 | 39.468 | 255.3 | 2:44:50.322 | 13 | 3 | 1:49.942 | 36.161 | 34.886 | 38.895 | 255.9 | 27:48.571 |
| 81 | 2 | 1:47.776 | 33.629 | 34.581 | 39.566 | 256.5 | 2:46:38.098 | 14 | 3 | 1:46.300 | 33.430 | 33.755 | 39.115 | 259.0 | 29:34.871 |
| 82 | 2 | 1:53.541 | B 33.632 | 34.196 | 45.713 | 257.1 | 2:48:31.639 | 15 | 3 | 2:58.326 | B 41.830 | 1:00.599 | 1:15.897 | 259.0 | 32:33.197 |
| 83 | 3 | 3:12.890 | 1:33.733 | 33.176 | 1:05.981 | | 2:51:44.529 | 16 | 3 | 4:16.341 | 2:01.133 | 1:00.892 | 1:14.316 | | 36:49.538 |
| 84 | 3 | 3:28.917 | 1:12.263 | 1:01.531 | 1:15.123 | | 2:55:13.446 | 17 | 3 | 3:28.796 | 1:12.791 | 1:01.291 | 1:14.714 | | 40:18.334 |
| 85 | 3 | 3:09.510 | 1:13.264 | 1:02.377 | 53.869 | | 2:58:22.956 | 18 | 3 | 2:35.131 | 1:13.001 | 42.319 | 39.811 | | 42:53.465 |
| 86 | 3 | 2:12.919 | 41.371 | 41.829 | 49.719 | 236.3 | 3:00:35.875 | 19 | 3 | 1:49.128 | 34.164 | 35.270 | 39.694 | 254.7 | 44:42.593 |
| 87 | 3 | 3:08.438 | 1:13.341 | 1:03.039 | 52.058 | | 3:03:44.313 | 20 | 3 | 1:46.774 | 33.713 | 33.778 | 39.283 | 257.1 | 46:29.367 |
| 88 | 3 | 2:08.625 | 41.155 | 40.913 | 46.557 | 242.2 | 3:05:52.938 | 21 | 3 | 1:44.990 | 33.461 | 33.432 | 38.097 | 257.8 | 48:14.357 |
| 89 | 3 | 2:07.650 | 40.220 | 40.749 | 46.681 | 246.6 | 3:08:00.588 | 22 | 3 | 1:47.471 | 34.310 | 33.507 | 39.654 | 258.4 | 50:01.828 |
| 90 | 3 | 2:00.563 | 39.330 | 39.523 | 41.710 | 248.8 | 3:10:01.151 | 23 | 3 | 1:50.432 | 34.538 | 37.010 | 38.884 | 255.3 | 51:52.260 |
| 91 | 3 | 1:51.598 | 35.870 | 36.085 | 39.643 | 251.7 | 3:11:52.749 | 24 | 3 | 1:45.494 | 33.634 | 33.435 | 38.425 | 258.4 | 53:37.754 |
| 92 | 3 | 1:48.541 | 34.405 | 34.261 | 39.875 | 254.1 | 3:13:41.290 | 25 | 3 | 1:45.791 | 33.233 | 33.853 | 38.705 | 258.4 | 55:23.545 |
| 93 | 3 | 1:46.572 | 34.787 | 33.841 | 37.944 | 252.3 | 3:15:27.862 | 26 | 3 | 1:45.846 | 33.157 | 33.318 | 39.371 | 257.1 | 57:09.391 |
| 94 | 3 | 1:43.852 | 32.995 | 33.335 | 37.522 | 255.9 | 3:17:11.714 | 27 | 3 | 1:44.660 | 33.091 | 33.364 | 38.205 | 258.4 | 58:54.051 |
| 95 | 3 | 1:43.284 | 32.780 | 33.010 | 37.494 | 258.4 | 3:18:54.998 | 28 | 3 | 1:44.447 | 33.005 | 32.954 | 38.488 | 258.4 | 1:00:38.498 |
| 96 | 3 | 1:43.745 | 32.847 | 32.990 | 37.908 | 257.8 | 3:20:38.743 | 29 | 3 | 1:44.560 | 33.057 | 33.211 | 38.292 | 256.5 | 1:02:23.058 |
| 97 | 3 | 1:43.173 | 32.590 | 32.804 | 37.779 | 259.0 | 3:22:21.916 | 30 | 3 | 1:45.922 | 33.019 | 34.440 | 38.463 | 257.1 | 1:04:08.980 |
| 98 | 3 | 1:43.889 | 32.581 | 32.720 | 38.588 | 257.1 | 3:24:05.805 | 31 | 3 | 1:46.346 | 33.840 | 33.707 | 38.799 | 257.1 | 1:05:55.326 |
| 99 | 3 | 1:47.713 | 33.708 | 35.483 | 38.522 | 254.7 | 3:25:53.518 | 32 | 3 | 1:44.995 | 33.077 | 33.154 | 38.764 | 257.1 | 1:07:40.321 |
| 100 | 3 | 1:44.828 | 33.297 | 33.502 | 38.029 | 254.7 | 3:27:38.346 | 33 | 3 | 1:47.267 | 33.076 | 34.623 | 39.568 | 256.5 | 1:09:27.588 |
| 101 | 3 | 1:42.710 | 32.368 | 32.888 | 37.454 | 257.8 | 3:29:21.056 | 34 | 3 | 1:48.216 | 34.162 | 34.618 | 39.436 | 246.0 | 1:11:15.804 |
| 102 | 3 | 1:42.427 | 32.320 | 32.727 | 37.380 | 256.5 | 3:31:03.483 | 35 | 3 | 1:46.801 | 34.325 | 33.651 | 38.825 | 246.0 | 1:13:02.605 |
| 103 | 3 | 1:42.152 | 32.226 | 32.591 | 37.335 | 256.5 | 3:32:45.635 | 36 | 3 | 1:46.026 | 33.840 | 33.664 | 38.522 | 257.1 | 1:14:48.631 |
| 104 | 3 | 1:43.101 | 32.234 | 32.910 | 37.957 | 256.5 | 3:34:28.736 | 37 | 3 | 1:45.356 | 33.359 | 33.429 | 38.568 | 256.5 | 1:16:33.987 |
| 105 | 3 | 1:42.667 | 32.690 | 32.655 | 37.322 | 259.0 | 3:36:11.403 | 38 | 3 | 1:46.094 | 33.556 | 33.378 | 39.160 | 256.5 | 1:18:20.081 |
| 106 | 3 | 1:42.773 | 32.230 | 33.104 | 37.439 | 256.5 | 3:37:54.176 | 39 | 3 | 1:50.205 | 33.102 | 34.623 | 42.480 | 257.1 | 1:20:10.286 |
| 107 | 3 | 1:42.248 | 32.177 | 32.630 | 37.441 | 257.1 | 3:39:36.424 | 40 | 3 | 1:52.162 | 35.285 | 35.575 | 41.302 | 250.6 | 1:22:02.448 |
| 108 | 3 | 1:43.113 | 32.586 | 32.672 | 37.855 | 256.5 | 3:41:19.537 | 41 | 3 | 2:40.126 | 36.268 | 49.398 | 1:14.460 | 255.3 | 1:24:42.574 |
| 109 | 3 | 1:42.661 | 32.316 | 32.645 | 37.700 | 258.4 | 3:43:02.198 | 42 | 3 | 3:29.173 | B 1:12.307 | 1:00.783 | 1:16.083 | | 1:28:11.747 |
| 110 | 3 | 1:42.452 | 32.273 | 32.643 | 37.536 | 258.4 | 3:44:44.650 | 43 | 3 | 3:11.630 | 1:46.092 | 44.432 | 41.106 | | 1:31:23.377 |
| 111 | 3 | 1:43.550 | 32.582 | 32.617 | 38.351 | 259.6 | 3:46:28.200 | 44 | 3 | 1:59.824 | B 35.953 | 35.636 | 48.235 | 250.6 | 1:33:23.201 |
| 112 | 3 | 1:42.882 | 32.708 | 32.665 | 37.509 | 255.3 | 3:48:11.082 | 45 | 1 | 2:36.852 | 1:26.238 | 32.893 | 37.721 | | 1:36:00.053 |



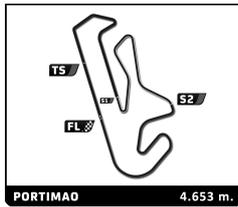


EUROPEAN LE MANS SERIES
4 Hours of Portimao
Race

Sector Analysis

| | | | | | | | | | | | | | | Lap under Red Flag | | Invalidated Lap | | Personal Best | | Session Best | | B Crossing the pit lane | |
|-----|---|----------|----------|----------|----------|----------|-------------|------------------------|-----|----------|----------|----------|----------|--------------------|-------------------|-----------------|--|---------------|--|--------------|--|-------------------------|--|
| Lap | D | Time | Sector 1 | Sector 2 | Sector 3 | T. Spd | Elapsed | Lap | D | Time | Sector 1 | Sector 2 | Sector 3 | T. Spd | Elapsed | | | | | | | | |
| 46 | 1 | 1:42.927 | 32.520 | 32.651 | 37.756 | 258.4 | 1:37:42.980 | 99 | 2 | 1:44.128 | 32.923 | 33.469 | 37.736 | 255.3 | 3:26:17.336 | | | | | | | | |
| 47 | 1 | 1:42.816 | 32.429 | 32.624 | 37.763 | 259.0 | 1:39:25.796 | 100 | 2 | 1:43.204 | 32.769 | 32.870 | 37.565 | 256.5 | 3:28:00.540 | | | | | | | | |
| 48 | 1 | 1:42.888 | 32.468 | 32.606 | 37.814 | 259.0 | 1:41:08.684 | 101 | 2 | 1:44.401 | 33.440 | 33.211 | 37.750 | 252.3 | 3:29:44.941 | | | | | | | | |
| 49 | 1 | 1:43.847 | 32.915 | 33.053 | 37.879 | 259.6 | 1:42:52.531 | 102 | 2 | 1:42.812 | 32.223 | 32.641 | 37.948 | 256.5 | 3:31:27.753 | | | | | | | | |
| 50 | 1 | 1:43.118 | 32.572 | 32.586 | 37.960 | 259.6 | 1:44:35.649 | 103 | 2 | 1:42.488 | 32.170 | 32.782 | 37.536 | 256.5 | 3:33:10.241 | | | | | | | | |
| 51 | 1 | 1:43.320 | 32.786 | 32.664 | 37.870 | 258.4 | 1:46:18.969 | 104 | 2 | 1:42.137 | 32.174 | 32.540 | 37.423 | 257.1 | 3:34:52.378 | | | | | | | | |
| 52 | 1 | 1:43.181 | 32.776 | 32.656 | 37.749 | 259.0 | 1:48:02.150 | 105 | 2 | 1:42.083 | 32.177 | 32.442 | 37.464 | 255.9 | 3:36:34.461 | | | | | | | | |
| 53 | 1 | 1:42.864 | 32.476 | 32.530 | 37.858 | 258.4 | 1:49:45.014 | 106 | 2 | 1:43.288 | 32.138 | 33.526 | 37.624 | 257.1 | 3:38:17.749 | | | | | | | | |
| 54 | 1 | 1:43.404 | 32.664 | 32.659 | 38.081 | 259.6 | 1:51:28.418 | 107 | 2 | 1:42.464 | 32.317 | 32.581 | 37.566 | 257.1 | 3:40:00.213 | | | | | | | | |
| 55 | 1 | 1:43.251 | 32.849 | 32.620 | 37.782 | 258.4 | 1:53:11.669 | 108 | 2 | 1:42.230 | 32.243 | 32.607 | 37.380 | 259.0 | 3:41:42.443 | | | | | | | | |
| 56 | 1 | 1:42.978 | 32.507 | 32.684 | 37.787 | 258.4 | 1:54:54.647 | 109 | 2 | 1:42.966 | 32.692 | 32.707 | 37.567 | 257.8 | 3:43:25.409 | | | | | | | | |
| 57 | 1 | 1:42.908 | 32.651 | 32.537 | 37.720 | 258.4 | 1:56:37.555 | 110 | 2 | 1:42.516 | 32.265 | 32.568 | 37.683 | 258.4 | 3:45:07.925 | | | | | | | | |
| 58 | 1 | 1:45.004 | 32.703 | 33.500 | 38.801 | 258.4 | 1:58:22.559 | 111 | 2 | 1:42.294 | 32.176 | 32.662 | 37.456 | 258.4 | 3:46:50.219 | | | | | | | | |
| 59 | 1 | 1:46.833 | 32.662 | 33.421 | 40.750 | 259.0 | 2:00:09.392 | 112 | 2 | 1:42.671 | 32.269 | 32.720 | 37.682 | 258.4 | 3:48:32.890 | | | | | | | | |
| 60 | 1 | 1:47.161 | 33.790 | 33.973 | 39.398 | 255.3 | 2:01:56.553 | 113 | 2 | 2:34.949 | 32.175 | 49.882 | 1:12.892 | 257.8 | 3:51:07.839 | | | | | | | | |
| 61 | 1 | 1:48.937 | 33.081 | 34.429 | 41.427 | 255.9 | 2:03:45.490 | 114 | 2 | 3:25.269 | 1:11.978 | 1:00.171 | 1:13.120 | | 3:54:33.108 | | | | | | | | |
| 62 | 1 | 1:57.805 | 34.529 | 36.443 | 46.833 | 255.3 | 2:05:43.295 | 115 | 2 | 2:58.883 | 1:12.027 | 1:00.262 | 46.594 | | 3:57:31.991 | | | | | | | | |
| 63 | 1 | 3:09.120 | B | 51.188 | 1:01.631 | 1:16.301 | 242.7 | 2:08:52.415 | 116 | 2 | 1:43.239 | 32.881 | 32.614 | 37.744 | 255.3 | 3:59:15.230 | | | | | | | |
| 64 | 1 | 4:17.653 | 2:00.425 | 1:02.312 | 1:14.916 | | 2:13:10.068 | 117 | 2 | 1:43.017 | 32.419 | 32.752 | 37.846 | 257.1 | 4:00:58.247 | | | | | | | | |
| 65 | 1 | 3:30.329 | 1:12.976 | 1:01.835 | 1:15.518 | | 2:16:40.397 | 65 Panis Racing | | | | | | | Oreca 07 - Gibson | | | | | | | | |
| 66 | 1 | 3:29.426 | 1:13.355 | 1:01.492 | 1:14.579 | | 2:20:09.823 | 1.Nicolas JAMIN | | | | | | | 3.Julien CANAL | | | | | | | | |
| 67 | 1 | 3:09.985 | 1:13.069 | 1:00.865 | 56.051 | | 2:23:19.808 | 2.Job VAN UITERT | | | | | | | LMP2 | | | | | | | | |
| 68 | 1 | 1:48.856 | 34.763 | 34.217 | 39.876 | 248.8 | 2:25:08.664 | 1 | 3 | 3:22.594 | 1:01.201 | 51.723 | 1:29.670 | | 3:22.594 | | | | | | | | |
| 69 | 1 | 1:45.472 | 33.538 | 33.383 | 38.551 | 253.5 | 2:26:54.136 | 2 | 3 | 2:14.911 | 49.780 | 41.740 | 43.391 | 183.7 | 5:37.505 | | | | | | | | |
| 70 | 1 | 1:44.004 | 32.590 | 33.733 | 37.681 | 259.0 | 2:28:38.140 | 3 | 3 | 1:56.376 | 38.353 | 38.226 | 39.797 | 268.0 | 7:33.881 | | | | | | | | |
| 71 | 1 | 1:43.819 | 32.731 | 33.132 | 37.956 | 259.0 | 2:30:21.959 | 4 | 3 | 1:50.483 | 37.386 | 35.479 | 37.618 | 273.4 | 9:24.364 | | | | | | | | |
| 72 | 1 | 1:43.291 | 32.900 | 32.798 | 37.593 | 257.8 | 2:32:05.250 | 5 | 3 | 1:46.688 | 35.784 | 34.120 | 36.784 | 275.5 | 11:11.052 | | | | | | | | |
| 73 | 1 | 1:43.085 | 32.477 | 32.613 | 37.995 | 259.6 | 2:33:48.335 | 6 | 3 | 1:44.590 | 35.661 | 32.504 | 36.425 | 277.6 | 12:55.642 | | | | | | | | |
| 74 | 1 | 1:42.914 | 32.753 | 32.574 | 37.587 | 259.6 | 2:35:31.249 | 7 | 3 | 1:41.648 | 33.618 | 32.041 | 35.989 | 282.0 | 14:37.290 | | | | | | | | |
| 75 | 1 | 1:42.646 | 32.423 | 32.750 | 37.473 | 260.9 | 2:37:13.895 | 8 | 3 | 1:38.522 | 32.254 | 31.279 | 34.989 | 285.0 | 16:15.812 | | | | | | | | |
| 76 | 1 | 1:42.744 | 32.429 | 32.734 | 37.581 | 261.5 | 2:38:56.639 | 9 | 3 | 1:39.629 | 32.286 | 31.377 | 35.966 | 282.0 | 17:55.441 | | | | | | | | |
| 77 | 1 | 1:44.354 | 32.529 | 32.850 | 38.975 | 262.1 | 2:40:40.993 | 10 | 3 | 1:36.448 | 30.839 | 30.527 | 35.082 | 282.0 | 19:31.889 | | | | | | | | |
| 78 | 1 | 1:43.052 | 32.259 | 32.789 | 38.004 | 262.8 | 2:42:24.045 | 11 | 3 | 1:38.108 | 31.927 | 31.100 | 35.081 | 282.0 | 21:09.997 | | | | | | | | |
| 79 | 1 | 1:42.964 | 32.335 | 32.724 | 37.905 | 262.1 | 2:44:07.009 | 12 | 3 | 1:36.721 | 31.583 | 30.552 | 34.586 | 280.5 | 22:46.718 | | | | | | | | |
| 80 | 1 | 1:43.184 | 32.455 | 33.085 | 37.644 | 261.5 | 2:45:50.193 | 13 | 3 | 1:35.638 | 30.614 | 30.548 | 34.476 | 281.2 | 24:22.356 | | | | | | | | |
| 81 | 1 | 1:43.424 | 32.394 | 33.102 | 37.928 | 262.1 | 2:47:33.617 | 14 | 3 | 1:36.956 | 29.909 | 31.300 | 35.747 | 282.7 | 25:59.312 | | | | | | | | |
| 82 | 1 | 1:43.176 | 32.579 | 32.972 | 37.625 | 262.1 | 2:49:16.793 | 15 | 3 | 1:36.456 | 31.237 | 30.704 | 34.515 | 282.7 | 27:35.768 | | | | | | | | |
| 83 | 1 | 2:01.810 | 32.411 | 32.699 | 56.700 | 260.9 | 2:51:18.603 | 16 | 3 | 1:36.419 | 30.524 | 31.086 | 34.809 | 284.2 | 29:12.187 | | | | | | | | |
| 84 | 1 | 3:30.017 | B | 1:12.242 | 1:01.522 | 1:16.253 | 2:54:48.620 | 17 | 3 | 2:28.810 | B | 30.555 | 42.986 | 1:15.269 | 285.0 | 31:40.997 | | | | | | | |
| 85 | 2 | 3:53.259 | 2:05.030 | 59.903 | 48.326 | | 2:58:41.879 | 18 | 3 | 4:01.421 | 1:47.024 | 1:00.776 | 1:13.621 | | 35:42.418 | | | | | | | | |
| 86 | 2 | 2:30.680 | 41.008 | 41.906 | 1:07.766 | 232.3 | 3:01:12.559 | 19 | 3 | 3:26.820 | 1:12.476 | 1:00.578 | 1:13.766 | | 39:09.238 | | | | | | | | |
| 87 | 2 | 2:53.416 | 1:13.368 | 51.785 | 48.263 | | 3:04:05.975 | 20 | 3 | 3:00.959 | 1:12.168 | 1:00.653 | 48.138 | | 42:10.197 | | | | | | | | |
| 88 | 2 | 2:05.678 | 39.934 | 40.683 | 45.061 | 246.0 | 3:06:11.653 | 21 | 3 | 1:37.631 | 31.844 | 31.162 | 34.625 | 277.6 | 43:47.828 | | | | | | | | |
| 89 | 2 | 2:04.271 | 39.481 | 39.729 | 45.061 | 246.0 | 3:08:15.924 | 22 | 3 | 1:36.939 | 30.096 | 31.888 | 34.955 | 285.7 | 45:24.767 | | | | | | | | |
| 90 | 2 | 1:58.198 | 38.171 | 38.082 | 41.945 | 246.6 | 3:10:14.122 | 23 | 3 | 1:35.728 | 30.278 | 30.737 | 34.713 | 287.2 | 47:00.495 | | | | | | | | |
| 91 | 2 | 1:54.283 | 36.420 | 37.275 | 40.588 | 252.9 | 3:12:08.405 | 24 | 3 | 1:36.233 | 29.993 | 30.747 | 35.493 | 285.0 | 48:36.728 | | | | | | | | |
| 92 | 2 | 1:49.580 | 34.922 | 35.406 | 39.252 | 253.5 | 3:13:57.985 | 25 | 3 | 1:35.110 | 30.034 | 30.573 | 34.503 | 281.2 | 50:11.838 | | | | | | | | |
| 93 | 2 | 1:54.400 | 35.937 | 37.648 | 40.815 | 255.9 | 3:15:52.385 | 26 | 3 | 1:36.195 | 29.828 | 31.289 | 35.078 | 285.7 | 51:48.033 | | | | | | | | |
| 94 | 2 | 1:45.375 | 33.393 | 33.633 | 38.349 | 257.1 | 3:17:37.760 | 27 | 3 | 1:35.782 | 30.112 | 30.754 | 34.916 | 285.7 | 53:23.815 | | | | | | | | |
| 95 | 2 | 1:43.832 | 32.713 | 33.323 | 37.796 | 255.9 | 3:19:21.592 | 28 | 3 | 1:36.268 | 30.613 | 30.775 | 34.880 | 287.2 | 55:00.083 | | | | | | | | |
| 96 | 2 | 1:43.244 | 32.605 | 32.939 | 37.700 | 255.9 | 3:21:04.836 | 29 | 3 | 1:35.735 | 29.777 | 30.784 | 35.174 | 284.2 | 56:35.818 | | | | | | | | |
| 97 | 2 | 1:44.566 | 32.576 | 33.969 | 38.021 | 255.3 | 3:22:49.402 | 30 | 3 | 1:36.233 | 30.305 | 31.206 | 34.722 | 282.0 | 58:12.051 | | | | | | | | |
| 98 | 2 | 1:43.806 | 32.373 | 33.192 | 38.241 | 255.3 | 3:24:33.208 | 31 | 3 | 1:36.994 | 30.432 | 31.527 | 35.035 | 285.7 | 59:49.045 | | | | | | | | |



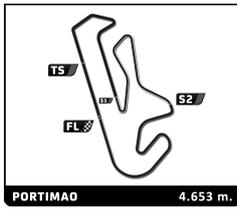


EUROPEAN LE MANS SERIES
4 Hours of Portimao
Race

Sector Analysis

| | | | | | | | | | | | Lap under Red Flag | | Invalidated Lap | | Personal Best | | Session Best | | B Crossing the pit lane | | | | | | |
|-----|---|------------|----------|----------|----------|--------|-------------|-----|---|------------|--------------------|----------|-----------------|--------|---------------|----------------------|--------------|-----------------------|-------------------------|---------------------|--|--|--|--|--|
| Lap | D | Time | Sector 1 | Sector 2 | Sector 3 | T. Spd | Elapsed | Lap | D | Time | Sector 1 | Sector 2 | Sector 3 | T. Spd | Elapsed | | | | | | | | | | |
| 32 | 3 | 1:36.026 | 30.510 | 30.666 | 34.850 | 285.0 | 1:01:25.071 | 85 | 1 | 1:36.347 | 30.457 | 31.039 | 34.851 | 287.2 | 2:42:20.749 | | | | | | | | | | |
| 33 | 3 | 1:35.416 | 29.872 | 30.773 | 34.771 | 282.0 | 1:03:00.487 | 86 | 1 | 1:35.395 | 29.804 | 30.948 | 34.643 | 286.5 | 2:43:56.144 | | | | | | | | | | |
| 34 | 3 | 1:36.765 | 30.778 | 31.213 | 34.774 | 285.0 | 1:04:37.252 | 87 | 1 | 1:34.509 | 29.717 | 30.370 | 34.422 | 284.2 | 2:45:30.653 | | | | | | | | | | |
| 35 | 3 | 1:37.662 | 30.561 | 30.887 | 36.214 | 285.7 | 1:06:14.914 | 88 | 1 | 1:35.393 | 30.302 | 30.541 | 34.550 | 286.5 | 2:47:06.046 | | | | | | | | | | |
| 36 | 3 | 1:36.184 | 29.989 | 30.925 | 35.270 | 284.2 | 1:07:51.098 | 89 | 1 | 1:34.661 | 29.571 | 30.624 | 34.466 | 285.0 | 2:48:40.707 | | | | | | | | | | |
| 37 | 3 | 1:36.423 | 29.841 | 30.937 | 35.645 | 282.7 | 1:09:27.521 | 90 | 1 | 1:35.669 | 29.688 | 30.677 | 35.304 | 284.2 | 2:50:16.376 | | | | | | | | | | |
| 38 | 3 | 1:35.388 | 29.956 | 30.665 | 34.767 | 280.5 | 1:11:02.909 | 91 | 1 | 2:44.628 B | 29.677 | 59.514 | 1:15.437 | 285.7 | 2:53:01.004 | | | | | | | | | | |
| 39 | 3 | 1:35.788 | 29.982 | 30.857 | 34.949 | 282.7 | 1:12:38.697 | 92 | 2 | 4:33.207 | 2:16.568 | 1:02.029 | 1:14.610 | | 2:57:34.211 | | | | | | | | | | |
| 40 | 3 | 1:35.880 | 29.846 | 30.593 | 35.441 | 282.7 | 1:14:14.577 | 93 | 2 | 2:18.989 | 51.766 | 40.635 | 46.588 | 145.4 | 2:59:53.200 | | | | | | | | | | |
| 41 | 3 | 1:35.054 | 29.773 | 30.611 | 34.670 | 283.5 | 1:15:49.631 | 94 | 2 | 2:55.952 | 39.249 | 1:01.910 | 1:14.793 | 260.2 | 3:02:49.152 | | | | | | | | | | |
| 42 | 3 | 1:35.644 | 29.890 | 30.893 | 34.861 | 283.5 | 1:17:25.275 | 95 | 2 | 2:16.312 | 50.210 | 40.439 | 45.663 | 150.8 | 3:05:05.464 | | | | | | | | | | |
| 43 | 3 | 1:41.133 B | 29.726 | 30.720 | 40.687 | 284.2 | 1:19:06.408 | 96 | 2 | 2:01.744 | 37.696 | 39.337 | 44.711 | 264.7 | 3:07:07.208 | | | | | | | | | | |
| 44 | 1 | 2:51.881 | 1:43.711 | 32.105 | 36.065 | | 1:21:58.289 | 97 | 2 | 1:58.547 | 37.234 | 38.468 | 42.845 | 266.0 | 3:09:05.755 | | | | | | | | | | |
| 45 | 1 | 2:08.445 | 29.900 | 30.972 | 1:07.573 | 282.7 | 1:24:06.734 | 98 | 2 | 1:53.101 | 36.562 | 36.337 | 40.202 | 267.3 | 3:10:58.856 | | | | | | | | | | |
| 46 | 1 | 3:25.727 | 1:12.018 | 1:00.363 | 1:13.346 | | 1:27:32.461 | 99 | 2 | 1:48.145 | 34.684 | 34.928 | 38.533 | 271.4 | 3:12:47.001 | | | | | | | | | | |
| 47 | 1 | 3:01.983 | 1:11.878 | 1:00.543 | 49.562 | | 1:30:34.444 | 100 | 2 | 1:45.747 | 33.777 | 35.085 | 36.885 | 275.5 | 3:14:32.748 | | | | | | | | | | |
| 48 | 1 | 1:37.271 | 31.166 | 31.162 | 34.943 | 281.2 | 1:32:11.715 | 101 | 2 | 1:38.827 | 31.446 | 31.635 | 35.746 | 276.9 | 3:16:11.575 | | | | | | | | | | |
| 49 | 1 | 1:35.252 | 29.849 | 30.513 | 34.890 | 282.7 | 1:33:46.967 | 102 | 2 | 1:38.851 | 30.608 | 32.181 | 36.062 | 279.1 | 3:17:50.426 | | | | | | | | | | |
| 50 | 1 | 1:34.970 | 29.874 | 30.630 | 34.466 | 286.5 | 1:35:21.937 | 103 | 2 | 1:41.257 | 32.834 | 33.493 | 34.930 | 280.5 | 3:19:31.683 | | | | | | | | | | |
| 51 | 1 | 1:36.230 | 29.830 | 31.545 | 34.855 | 287.2 | 1:36:58.167 | 104 | 2 | 1:36.407 | 30.253 | 30.791 | 35.363 | 280.5 | 3:21:08.090 | | | | | | | | | | |
| 52 | 1 | 1:36.018 | 30.475 | 30.751 | 34.792 | 285.7 | 1:38:34.185 | 105 | 2 | 1:36.488 | 29.766 | 31.885 | 34.837 | 279.1 | 3:22:44.578 | | | | | | | | | | |
| 53 | 1 | 1:34.807 | 29.637 | 30.638 | 34.532 | 285.7 | 1:40:08.992 | 106 | 2 | 1:37.671 | 29.728 | 32.055 | 35.888 | 279.8 | 3:24:22.249 | | | | | | | | | | |
| 54 | 1 | 1:34.703 | 29.559 | 30.481 | 34.663 | 286.5 | 1:41:43.695 | 107 | 2 | 1:37.251 | 30.322 | 31.778 | 35.151 | 278.4 | 3:25:59.500 | | | | | | | | | | |
| 55 | 1 | 1:37.361 | 30.353 | 31.127 | 35.881 | 285.7 | 1:43:21.056 | 108 | 2 | 1:36.879 | 29.969 | 31.471 | 35.439 | 279.8 | 3:27:36.379 | | | | | | | | | | |
| 56 | 1 | 1:37.681 | 30.457 | 30.695 | 36.529 | 287.2 | 1:44:58.737 | 109 | 2 | 1:34.480 | 29.506 | 30.624 | 34.350 | 280.5 | 3:29:10.859 | | | | | | | | | | |
| 57 | 1 | 1:36.320 | 30.532 | 30.829 | 34.959 | 285.7 | 1:46:35.057 | 110 | 2 | 1:35.810 | 29.794 | 30.920 | 35.096 | 282.0 | 3:30:46.669 | | | | | | | | | | |
| 58 | 1 | 1:34.865 | 29.771 | 30.518 | 34.576 | 283.5 | 1:48:09.922 | 111 | 2 | 1:34.974 | 29.722 | 30.953 | 34.299 | 280.5 | 3:32:21.643 | | | | | | | | | | |
| 59 | 1 | 1:35.663 | 29.710 | 31.272 | 34.681 | 283.5 | 1:49:45.585 | 112 | 2 | 1:34.142 | 29.423 | 30.367 | 34.352 | 280.5 | 3:33:55.785 | | | | | | | | | | |
| 60 | 1 | 1:34.786 | 29.741 | 30.466 | 34.579 | 281.2 | 1:51:20.371 | 113 | 2 | 1:35.765 | 30.052 | 31.321 | 34.392 | 282.0 | 3:35:31.550 | | | | | | | | | | |
| 61 | 1 | 1:35.439 | 30.482 | 30.319 | 34.638 | 285.7 | 1:52:55.810 | 114 | 2 | 1:34.684 | 30.194 | 30.169 | 34.321 | 282.0 | 3:37:06.234 | | | | | | | | | | |
| 62 | 1 | 1:35.686 | 30.188 | 30.380 | 35.118 | 285.7 | 1:54:31.496 | 115 | 2 | 1:35.403 | 29.433 | 30.309 | 35.661 | 281.2 | 3:38:41.637 | | | | | | | | | | |
| 63 | 1 | 1:35.017 | 30.105 | 30.334 | 34.578 | 282.7 | 1:56:06.513 | 116 | 2 | 1:35.026 | 29.828 | 30.608 | 34.590 | 277.6 | 3:40:16.663 | | | | | | | | | | |
| 64 | 1 | 1:34.669 | 29.784 | 30.327 | 34.558 | 283.5 | 1:57:41.182 | 117 | 2 | 1:40.529 B | 29.658 | 30.693 | 40.178 | 282.7 | 3:41:57.192 | | | | | | | | | | |
| 65 | 1 | 1:38.520 | 30.265 | 31.973 | 36.282 | 285.0 | 1:59:19.702 | 118 | 2 | 2:21.905 | 1:17.319 | 30.162 | 34.424 | | 3:44:19.097 | | | | | | | | | | |
| 66 | 1 | 1:40.835 | 31.238 | 32.257 | 37.340 | 285.0 | 2:01:00.537 | 119 | 2 | 1:35.607 | 29.802 | 30.594 | 35.211 | 281.2 | 3:45:54.704 | | | | | | | | | | |
| 67 | 1 | 1:39.273 | 31.046 | 31.659 | 36.568 | 282.0 | 2:02:39.810 | 120 | 2 | 1:34.270 | 29.593 | 30.474 | 34.203 | 281.2 | 3:47:28.974 | | | | | | | | | | |
| 68 | 1 | 1:52.213 B | 32.617 | 32.970 | 46.626 | 281.2 | 2:04:32.023 | 121 | 2 | 1:33.870 | 29.418 | 30.135 | 34.317 | 281.2 | 3:49:02.844 | | | | | | | | | | |
| 69 | 1 | 4:01.813 | 1:45.907 | 1:01.304 | 1:14.602 | | 2:08:33.836 | 122 | 2 | 2:58.134 | 44.219 | 1:00.413 | 1:13.502 | 282.0 | 3:52:00.978 | | | | | | | | | | |
| 70 | 1 | 3:29.189 | 1:12.996 | 1:01.901 | 1:14.292 | | 2:12:03.025 | 123 | 2 | 3:28.252 | 1:13.755 | 1:01.043 | 1:13.454 | | 3:55:29.230 | | | | | | | | | | |
| 71 | 1 | 3:29.421 | 1:12.975 | 1:01.963 | 1:14.483 | | 2:15:32.446 | 124 | 2 | 2:28.783 | 1:11.890 | 41.867 | 35.026 | | 3:57:58.013 | | | | | | | | | | |
| 72 | 1 | 3:28.449 | 1:13.100 | 1:01.072 | 1:14.277 | | 2:19:00.895 | 125 | 2 | 1:34.589 | 29.942 | 30.352 | 34.295 | 279.1 | 3:59:32.602 | | | | | | | | | | |
| 73 | 1 | 3:27.638 | 1:12.675 | 1:00.812 | 1:14.151 | | 2:22:28.533 | 126 | 2 | 1:34.348 | 29.442 | 30.506 | 34.400 | 281.2 | 4:01:06.950 | | | | | | | | | | |
| 74 | 1 | 2:09.149 | 57.547 | 33.799 | 37.803 | | 2:24:37.682 | | | | | | | | | | | | | | | | | | |
| 75 | 1 | 1:40.053 | 32.168 | 32.218 | 35.667 | 275.5 | 2:26:17.735 | | | | | | | | | | | | | | | | | | |
| 76 | 1 | 1:37.544 | 30.694 | 31.693 | 35.157 | 280.5 | 2:27:55.279 | | | | | | | | | | | | | | | | | | |
| 77 | 1 | 1:36.017 | 30.005 | 30.967 | 35.045 | 282.7 | 2:29:31.296 | | | | | | | | | | | | | | | | | | |
| 78 | 1 | 1:36.998 | 29.989 | 31.295 | 35.714 | 283.5 | 2:31:08.294 | | | | | | | | | | | | | | | | | | |
| 79 | 1 | 1:37.427 | 30.149 | 31.575 | 35.703 | 282.0 | 2:32:45.721 | | | | | | | | | | | | | | | | | | |
| 80 | 1 | 1:36.720 | 30.406 | 30.408 | 35.906 | 280.5 | 2:34:22.441 | | | | | | | | | | | | | | | | | | |
| 81 | 1 | 1:35.954 | 30.498 | 30.776 | 34.680 | 279.8 | 2:35:58.395 | | | | | | | | | | | | | | | | | | |
| 82 | 1 | 1:35.802 | 29.822 | 31.218 | 34.762 | 283.5 | 2:37:34.197 | | | | | | | | | | | | | | | | | | |
| 83 | 1 | 1:35.617 | 29.916 | 30.481 | 35.220 | 283.5 | 2:39:09.814 | | | | | | | | | | | | | | | | | | |
| 84 | 1 | 1:34.588 | 29.616 | 30.441 | 34.531 | 283.5 | 2:40:44.402 | | | | | | | | | | | | | | | | | | |
| | | | | | | | | | | | | | | | | 66 | | JMW Motorsport | | Ferrari 488 GTE Evo | | | | | |
| | | | | | | | | | | | | | | | | 1.Giacomo PETROBELLI | | 3.Sean HUDSPETH | | LMGTE | | | | | |
| | | | | | | | | | | | | | | | | 2.Matthew PAYNE | | | | | | | | | |
| 1 | 1 | 3:29.641 | 1:31.060 | 48.790 | 1:09.791 | | 3:29.641 | | | | | | | | | | | | | | | | | | |
| 2 | 1 | 2:24.760 | 51.438 | 46.672 | 46.650 | 187.2 | 5:54.401 | | | | | | | | | | | | | | | | | | |
| 3 | 1 | 2:08.748 | 43.020 | 41.821 | 43.907 | 233.3 | 8:03.149 | | | | | | | | | | | | | | | | | | |
| 4 | 1 | 2:01.880 | 40.434 | 39.391 | 42.055 | 241.1 | 10:05.029 | | | | | | | | | | | | | | | | | | |
| 5 | 1 | 1:56.544 | 39.467 | 36.835 | 40.242 | 244.9 | 12:01.573 | | | | | | | | | | | | | | | | | | |
| 6 | 1 | 1:53.594 | 37.816 | 36.090 | 39.688 | 246.0 | 13:55.167 | | | | | | | | | | | | | | | | | | |
| 7 | 1 | 1:50.525 | 36.208 | 35.138 | 39.179 | 247.7 | 15:45.692 | | | | | | | | | | | | | | | | | | |
| 8 | 1 | 1:48.641 | 35.234 | 34.195 | 39.212 | 249.4 | 17:34.333 | | | | | | | | | | | | | | | | | | |



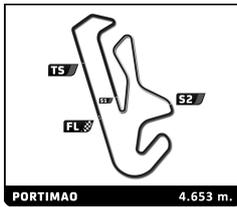


EUROPEAN LE MANS SERIES
4 Hours of Portimao
Race

Sector Analysis

| | | | | | | | | | | | Lap under Red Flag | | Invalidated Lap | | Personal Best | | Session Best | | B Crossing the pit lane | |
|-----|---|------------|----------|----------|----------|--------|-------------|-----|---|------------|--------------------|----------|-----------------|--------|---------------|--|--------------|--|-------------------------|--|
| Lap | D | Time | Sector 1 | Sector 2 | Sector 3 | T. Spd | Elapsed | Lap | D | Time | Sector 1 | Sector 2 | Sector 3 | T. Spd | Elapsed | | | | | |
| 9 | 1 | 1:48.080 | 34.738 | 34.220 | 39.122 | 248.8 | 19:22.413 | 62 | 3 | 2:23.359 | 36.411 | 38.460 | 1:08.488 | 253.5 | 2:06:56.265 | | | | | |
| 10 | 1 | 1:49.509 | 36.036 | 33.871 | 39.602 | 248.3 | 21:11.922 | 63 | 3 | 3:31.237 | 1:13.235 | 1:02.491 | 1:15.511 | | 2:10:27.502 | | | | | |
| 11 | 1 | 1:47.238 | 34.542 | 33.737 | 38.959 | 247.7 | 22:59.160 | 64 | 3 | 3:31.465 | 1:13.122 | 1:02.903 | 1:15.440 | | 2:13:58.967 | | | | | |
| 12 | 1 | 1:46.286 | 33.826 | 33.649 | 38.811 | 246.6 | 24:45.446 | 65 | 3 | 3:31.056 | 1:13.392 | 1:03.197 | 1:14.467 | | 2:17:30.023 | | | | | |
| 13 | 1 | 1:47.643 | 33.839 | 34.782 | 39.022 | 249.4 | 26:33.089 | 66 | 3 | 3:28.960 | 1:12.772 | 1:01.538 | 1:14.650 | | 2:20:58.983 | | | | | |
| 14 | 1 | 1:46.240 | 33.584 | 33.519 | 39.137 | 250.0 | 28:19.329 | 67 | 3 | 2:55.230 | 1:13.390 | 57.845 | 43.995 | | 2:23:54.213 | | | | | |
| 15 | 1 | 1:54.394 | 34.045 | 33.780 | 46.569 | 250.6 | 30:13.723 | 68 | 3 | 1:50.476 | 36.119 | 35.068 | 39.289 | 245.5 | 2:25:44.689 | | | | | |
| 16 | 1 | 3:28.385 B | 1:12.253 | 1:00.909 | 1:15.223 | | 33:42.108 | 69 | 3 | 1:48.046 | 34.181 | 34.464 | 39.401 | 255.3 | 2:27:32.735 | | | | | |
| 17 | 1 | 4:09.985 B | 1:54.495 | 1:00.430 | 1:15.060 | | 37:52.093 | 70 | 3 | 1:46.685 | 34.459 | 33.761 | 38.465 | 251.7 | 2:29:19.420 | | | | | |
| 18 | 1 | 5:14.203 | 4:01.343 | 34.196 | 38.664 | | 43:06.296 | 71 | 3 | 1:47.104 | 33.877 | 34.062 | 39.165 | 258.4 | 2:31:06.524 | | | | | |
| 19 | 1 | 1:44.157 | 32.931 | 33.365 | 37.861 | 257.1 | 44:50.453 | 72 | 3 | 1:45.515 | 33.280 | 33.320 | 38.915 | 258.4 | 2:32:52.039 | | | | | |
| 20 | 1 | 1:44.156 | 32.835 | 33.245 | 38.076 | 259.0 | 46:34.609 | 73 | 3 | 1:43.693 | 32.698 | 33.014 | 37.981 | 257.1 | 2:34:35.732 | | | | | |
| 21 | 1 | 1:44.545 | 32.975 | 32.876 | 38.694 | 257.8 | 48:19.154 | 74 | 3 | 1:44.540 | 32.949 | 33.369 | 38.222 | 256.5 | 2:36:20.272 | | | | | |
| 22 | 1 | 1:45.421 | 33.073 | 33.647 | 38.701 | 257.1 | 50:04.575 | 75 | 3 | 1:44.617 | 32.926 | 33.368 | 38.323 | 259.0 | 2:38:04.889 | | | | | |
| 23 | 1 | 1:45.326 | 32.897 | 33.811 | 38.618 | 260.2 | 51:49.901 | 76 | 3 | 1:45.088 | 33.251 | 33.416 | 38.421 | 255.3 | 2:39:49.977 | | | | | |
| 24 | 1 | 1:45.152 | 33.247 | 33.591 | 38.314 | 257.1 | 53:35.053 | 77 | 3 | 1:46.391 | 34.602 | 33.452 | 38.337 | 259.0 | 2:41:36.368 | | | | | |
| 25 | 1 | 1:44.345 | 33.025 | 33.143 | 38.177 | 256.5 | 55:19.398 | 78 | 3 | 1:43.899 | 32.809 | 33.105 | 37.985 | 259.0 | 2:43:20.267 | | | | | |
| 26 | 1 | 1:45.050 | 33.234 | 33.483 | 38.333 | 255.9 | 57:04.448 | 79 | 3 | 1:44.221 | 32.573 | 33.257 | 38.391 | 259.0 | 2:45:04.488 | | | | | |
| 27 | 1 | 1:44.810 | 32.822 | 32.999 | 38.989 | 255.9 | 58:49.258 | 80 | 3 | 1:43.900 | 32.676 | 33.064 | 38.160 | 260.2 | 2:46:48.388 | | | | | |
| 28 | 1 | 1:44.134 | 32.925 | 33.094 | 38.115 | 255.9 | 1:00:33.392 | 81 | 3 | 1:44.874 | 33.197 | 33.230 | 38.447 | 258.4 | 2:48:33.262 | | | | | |
| 29 | 1 | 1:44.541 | 33.139 | 33.296 | 38.106 | 256.5 | 1:02:17.933 | 82 | 3 | 1:46.281 | 33.316 | 33.947 | 39.018 | 258.4 | 2:50:19.543 | | | | | |
| 30 | 1 | 1:44.182 | 32.987 | 33.024 | 38.171 | 254.7 | 1:04:02.115 | 83 | 3 | 2:54.583 | 40.477 | 1:00.336 | 1:13.770 | 258.4 | 2:53:14.126 | | | | | |
| 31 | 1 | 1:44.856 | 33.555 | 33.084 | 38.217 | 255.9 | 1:05:46.971 | 84 | 3 | 3:30.718 B | 1:12.804 | 1:01.680 | 1:16.234 | | 2:56:44.844 | | | | | |
| 32 | 1 | 1:44.552 | 33.118 | 33.184 | 38.250 | 254.7 | 1:07:31.523 | 85 | 2 | 3:28.694 | 1:58.777 | 41.338 | 48.579 | | 3:00:13.538 | | | | | |
| 33 | 1 | 1:45.441 | 33.568 | 33.374 | 38.499 | 255.9 | 1:09:16.964 | 86 | 2 | 3:00.097 | 52.397 | 1:02.040 | 1:05.660 | 241.6 | 3:03:13.635 | | | | | |
| 34 | 1 | 1:50.333 B | 32.898 | 33.076 | 44.359 | 255.3 | 1:11:07.297 | 87 | 2 | 2:09.291 | 41.056 | 41.149 | 47.086 | 238.9 | 3:05:22.926 | | | | | |
| 35 | 1 | 2:06.898 | 55.451 | 33.275 | 38.172 | | 1:13:14.195 | 88 | 2 | 2:06.143 | 40.239 | 39.763 | 46.141 | 232.8 | 3:07:29.069 | | | | | |
| 36 | 1 | 1:44.130 | 32.902 | 32.900 | 38.328 | 256.5 | 1:14:58.325 | 89 | 2 | 2:02.263 | 39.119 | 38.888 | 44.256 | 239.5 | 3:09:31.332 | | | | | |
| 37 | 1 | 1:44.599 | 33.138 | 33.138 | 38.323 | 251.7 | 1:16:42.924 | 90 | 2 | 1:57.211 | 39.309 | 36.730 | 41.172 | 236.3 | 3:11:28.543 | | | | | |
| 38 | 1 | 1:44.538 | 32.976 | 33.024 | 38.538 | 255.9 | 1:18:27.462 | 91 | 2 | 1:50.794 | 35.613 | 36.030 | 39.151 | 251.7 | 3:13:19.337 | | | | | |
| 39 | 1 | 1:50.657 B | 33.004 | 33.422 | 44.231 | 257.1 | 1:20:18.119 | 92 | 2 | 1:47.989 | 34.547 | 34.234 | 39.208 | 252.9 | 3:15:07.326 | | | | | |
| 40 | 1 | 2:10.051 | 58.495 | 33.335 | 38.221 | | 1:22:28.170 | 93 | 2 | 1:46.265 | 33.681 | 33.551 | 39.033 | 252.9 | 3:16:53.591 | | | | | |
| 41 | 1 | 2:45.578 | 32.852 | 59.374 | 1:13.352 | 258.4 | 1:25:13.748 | 94 | 2 | 1:44.519 | 33.405 | 33.173 | 37.941 | 251.7 | 3:18:38.110 | | | | | |
| 42 | 1 | 3:26.031 | 1:12.034 | 1:00.494 | 1:13.503 | | 1:28:39.779 | 95 | 2 | 1:44.993 | 34.187 | 32.923 | 37.883 | 254.1 | 3:20:23.103 | | | | | |
| 43 | 1 | 2:36.366 | 1:12.204 | 45.364 | 38.798 | | 1:31:16.145 | 96 | 2 | 1:43.829 | 32.980 | 32.882 | 37.967 | 255.3 | 3:22:06.932 | | | | | |
| 44 | 1 | 1:45.575 | 33.249 | 33.493 | 38.833 | 257.1 | 1:33:01.720 | 97 | 2 | 1:43.587 | 32.726 | 32.670 | 38.191 | 254.7 | 3:23:50.519 | | | | | |
| 45 | 1 | 1:43.860 | 32.826 | 33.013 | 38.021 | 257.8 | 1:34:45.580 | 98 | 2 | 1:44.542 | 33.073 | 33.369 | 38.100 | 253.5 | 3:25:35.061 | | | | | |
| 46 | 1 | 1:44.426 | 32.943 | 33.174 | 38.309 | 259.6 | 1:36:30.006 | 99 | 2 | 1:45.351 | 32.964 | 34.404 | 37.983 | 253.5 | 3:27:20.412 | | | | | |
| 47 | 1 | 1:44.044 | 32.746 | 33.042 | 38.256 | 259.6 | 1:38:14.050 | 100 | 2 | 1:43.178 | 32.638 | 32.741 | 37.799 | 254.7 | 3:29:03.590 | | | | | |
| 48 | 1 | 1:45.210 | 32.901 | 34.001 | 38.308 | 259.0 | 1:39:59.260 | 101 | 2 | 1:43.213 | 32.593 | 32.691 | 37.929 | 254.7 | 3:30:46.803 | | | | | |
| 49 | 1 | 1:45.450 | 32.782 | 33.946 | 38.722 | 260.9 | 1:41:44.710 | 102 | 2 | 1:44.139 | 33.263 | 32.802 | 38.074 | 254.7 | 3:32:30.942 | | | | | |
| 50 | 1 | 1:44.682 | 33.093 | 33.053 | 38.536 | 259.0 | 1:43:29.392 | 103 | 2 | 1:43.552 | 32.554 | 33.034 | 37.964 | 253.5 | 3:34:14.494 | | | | | |
| 51 | 1 | 1:44.456 | 32.678 | 33.087 | 38.691 | 257.8 | 1:45:13.848 | 104 | 2 | 1:43.228 | 32.512 | 32.796 | 37.920 | 253.5 | 3:35:57.722 | | | | | |
| 52 | 1 | 1:44.009 | 32.799 | 32.959 | 38.251 | 257.8 | 1:46:57.857 | 105 | 2 | 1:45.554 | 33.750 | 33.602 | 38.202 | 254.1 | 3:37:43.276 | | | | | |
| 53 | 1 | 1:44.393 | 32.851 | 33.305 | 38.237 | 257.1 | 1:48:42.250 | 106 | 2 | 1:43.744 | 32.621 | 32.898 | 38.225 | 254.7 | 3:39:27.020 | | | | | |
| 54 | 1 | 1:49.849 B | 32.802 | 33.012 | 44.035 | 259.0 | 1:50:32.099 | 107 | 2 | 1:43.798 | 32.726 | 33.002 | 38.070 | 256.5 | 3:41:10.818 | | | | | |
| 55 | 3 | 3:09.669 | 1:57.135 | 34.145 | 38.389 | | 1:53:41.768 | 108 | 2 | 1:43.603 | 32.656 | 32.867 | 38.080 | 255.9 | 3:42:54.421 | | | | | |
| 56 | 3 | 1:44.853 | 32.995 | 33.480 | 38.378 | 256.5 | 1:55:26.621 | 109 | 2 | 1:43.345 | 32.591 | 32.815 | 37.939 | 254.7 | 3:44:37.766 | | | | | |
| 57 | 3 | 1:44.906 | 33.178 | 33.320 | 38.408 | 257.1 | 1:57:11.527 | 110 | 2 | 1:44.433 | 32.663 | 32.862 | 38.908 | 255.9 | 3:46:22.199 | | | | | |
| 58 | 3 | 1:47.338 | 33.570 | 34.091 | 39.677 | 255.3 | 1:58:58.865 | 111 | 2 | 1:44.290 | 32.612 | 33.026 | 38.652 | 256.5 | 3:48:06.489 | | | | | |
| 59 | 3 | 1:49.910 | 33.991 | 35.109 | 40.810 | 255.9 | 2:00:48.775 | 112 | 2 | 2:16.901 | 32.958 | 32.963 | 1:10.980 | 255.9 | 3:50:23.390 | | | | | |
| 60 | 3 | 1:51.932 | 36.240 | 35.841 | 39.851 | 254.7 | 2:02:40.707 | 113 | 2 | 3:25.112 | 1:11.830 | 1:00.221 | 1:13.061 | | 3:53:48.502 | | | | | |
| 61 | 3 | 1:52.199 | 34.158 | 35.264 | 42.777 | 253.5 | 2:04:32.906 | 114 | 2 | 3:20.662 | 1:11.996 | 1:00.295 | 1:08.371 | | 3:57:09.164 | | | | | |



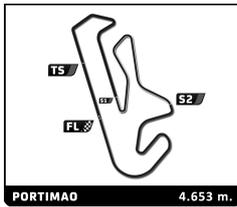


EUROPEAN LE MANS SERIES
4 Hours of Portimao
Race

Sector Analysis

| | | | | | | | | | | | Lap under Red Flag | Invalidated Lap | Personal Best | Session Best | B Crossing the pit lane | | | | | | | | | | | |
|-----------|---|----------|----------|----------|----------|--------|-------------|--------------------------|---|----------|--------------------|-----------------|---------------|--------------|-------------------------|--|--|--|--|--|--|--|--|--|--|--|
| Lap | D | Time | Sector 1 | Sector 2 | Sector 3 | T. Spd | Elapsed | Lap | D | Time | Sector 1 | Sector 2 | Sector 3 | T. Spd | Elapsed | | | | | | | | | | | |
| 115 | 2 | 1:45.356 | 34.375 | 32.896 | 38.085 | 231.8 | 3:58:54.520 | 49 | 1 | 1:43.803 | 32.970 | 32.940 | 37.893 | 261.5 | 1:38:11.169 | | | | | | | | | | | |
| 116 | 2 | 1:43.160 | 32.552 | 32.623 | 37.985 | 255.3 | 4:00:37.680 | 50 | 1 | 1:44.276 | 32.632 | 33.125 | 38.519 | 262.8 | 1:39:55.445 | | | | | | | | | | | |
| 69 | Oman Racing with TF Sport 1. Ahmad AL HARTHY 2. Samuel DE HAAN 3. Marco SORENSEN LMGT2 | | | | | | | Aston Martin Vantage AMR | | | | | | | | | | | | | | | | | | |
| 1 | 1 | 3:30.219 | 1:33.332 | 49.979 | 1:06.908 | | 3:30.219 | 51 | 1 | 1:44.089 | 32.447 | 33.618 | 38.024 | 262.8 | 1:41:39.534 | | | | | | | | | | | |
| 2 | 1 | 2:22.530 | 51.581 | 44.740 | 46.209 | 178.8 | 5:52.749 | 52 | 1 | 1:45.135 | 32.249 | 32.844 | 40.042 | 262.1 | 1:43:24.669 | | | | | | | | | | | |
| 3 | 1 | 2:03.603 | 42.018 | 40.051 | 41.534 | 237.9 | 7:56.352 | 53 | 1 | 1:43.976 | 32.888 | 33.025 | 38.063 | 264.1 | 1:45:08.645 | | | | | | | | | | | |
| 4 | 1 | 1:57.308 | 40.118 | 37.427 | 39.763 | 248.8 | 9:53.660 | 54 | 1 | 1:44.132 | 33.061 | 32.915 | 38.156 | 263.4 | 1:46:52.777 | | | | | | | | | | | |
| 5 | 1 | 1:54.128 | 38.431 | 36.526 | 39.171 | 252.3 | 11:47.788 | 55 | 1 | 1:45.302 | 33.704 | 33.040 | 38.558 | 251.2 | 1:48:38.079 | | | | | | | | | | | |
| 6 | 1 | 1:53.225 | 38.154 | 35.305 | 39.766 | 258.4 | 13:41.013 | 56 | 1 | 1:44.540 | 32.244 | 34.279 | 38.017 | 262.8 | 1:50:22.619 | | | | | | | | | | | |
| 7 | 1 | 1:47.713 | 35.546 | 34.004 | 38.163 | 241.6 | 15:28.726 | 57 | 1 | 1:49.354 | 32.431 | 33.042 | 43.881 | 262.1 | 1:52:11.973 | | | | | | | | | | | |
| 8 | 1 | 1:46.181 | 34.317 | 33.392 | 38.472 | 261.5 | 17:14.907 | 58 | 2 | 3:17.531 | 2:05.384 | 33.652 | 38.495 | | 1:55:29.504 | | | | | | | | | | | |
| 9 | 1 | 1:47.383 | 34.219 | 34.430 | 38.734 | 259.0 | 19:02.290 | 59 | 2 | 1:43.756 | 32.588 | 32.994 | 38.174 | 260.2 | 1:57:13.260 | | | | | | | | | | | |
| 10 | 1 | 1:44.782 | 33.644 | 33.030 | 38.108 | 257.8 | 20:47.072 | 60 | 2 | 1:46.566 | 33.955 | 33.448 | 39.163 | 262.8 | 1:58:59.826 | | | | | | | | | | | |
| 11 | 1 | 1:44.187 | 33.129 | 33.135 | 37.923 | 261.5 | 22:31.259 | 61 | 2 | 1:49.204 | 33.635 | 34.924 | 40.645 | 260.9 | 2:00:49.030 | | | | | | | | | | | |
| 12 | 1 | 1:45.098 | 33.702 | 33.570 | 37.826 | 262.1 | 24:16.357 | 62 | 2 | 1:49.611 | 34.909 | 35.292 | 39.410 | 262.1 | 2:02:38.641 | | | | | | | | | | | |
| 13 | 1 | 1:45.777 | 33.994 | 33.440 | 38.343 | 261.5 | 26:02.134 | 63 | 2 | 1:52.012 | 33.844 | 35.407 | 42.761 | 257.8 | 2:04:30.653 | | | | | | | | | | | |
| 14 | 1 | 1:43.738 | 32.475 | 33.553 | 37.710 | 263.4 | 27:45.872 | 64 | 2 | 2:21.656 | 34.724 | 38.895 | 1:08.037 | 256.5 | 2:06:52.309 | | | | | | | | | | | |
| 15 | 1 | 1:42.946 | 32.305 | 32.798 | 37.843 | 262.1 | 29:28.818 | 65 | 2 | 3:33.285 | 1:13.308 | 1:02.772 | 1:17.205 | | 2:10:25.594 | | | | | | | | | | | |
| 16 | 1 | 2:46.327 | 32.812 | 59.652 | 1:13.863 | 264.1 | 32:15.145 | 66 | 2 | 4:09.799 | 1:52.437 | 1:02.137 | 1:15.225 | | 2:14:35.393 | | | | | | | | | | | |
| 17 | 1 | 3:28.304 | 1:12.203 | 1:00.722 | 1:15.379 | | 35:43.449 | 67 | 2 | 3:30.623 | 1:13.396 | 1:02.188 | 1:15.039 | | 2:18:06.016 | | | | | | | | | | | |
| 18 | 1 | 3:54.536 | 1:39.766 | 1:00.843 | 1:13.927 | | 39:37.985 | 68 | 2 | 3:30.523 | 1:13.461 | 1:01.947 | 1:15.115 | | 2:21:36.539 | | | | | | | | | | | |
| 19 | 1 | 2:51.425 | 1:12.586 | 59.938 | 38.901 | | 42:29.410 | 69 | 2 | 2:33.509 | 1:13.579 | 39.910 | 40.020 | | 2:24:10.048 | | | | | | | | | | | |
| 20 | 1 | 1:44.726 | 33.335 | 33.483 | 37.908 | 259.6 | 44:14.136 | 70 | 2 | 1:50.515 | 34.363 | 36.290 | 39.862 | 255.3 | 2:26:00.563 | | | | | | | | | | | |
| 21 | 1 | 1:44.247 | 33.362 | 33.039 | 37.846 | 261.5 | 45:58.383 | 71 | 2 | 1:47.806 | 34.028 | 34.378 | 39.400 | 259.0 | 2:27:48.369 | | | | | | | | | | | |
| 22 | 1 | 1:43.342 | 32.510 | 32.993 | 37.839 | 262.8 | 47:41.725 | 72 | 2 | 1:49.291 | 34.044 | 34.783 | 40.464 | 257.1 | 2:29:37.660 | | | | | | | | | | | |
| 23 | 1 | 1:43.402 | 32.530 | 32.751 | 38.121 | 263.4 | 49:25.127 | 73 | 2 | 1:49.876 | 34.576 | 34.786 | 40.514 | 259.6 | 2:31:27.536 | | | | | | | | | | | |
| 24 | 1 | 1:45.586 | 33.124 | 34.085 | 38.377 | 262.8 | 51:10.713 | 74 | 2 | 1:49.846 | 34.021 | 35.569 | 40.256 | 258.4 | 2:33:17.382 | | | | | | | | | | | |
| 25 | 1 | 1:44.375 | 33.310 | 32.925 | 38.140 | 260.9 | 52:55.088 | 75 | 2 | 1:51.407 | 34.536 | 34.772 | 42.099 | 258.4 | 2:35:08.789 | | | | | | | | | | | |
| 26 | 1 | 1:43.037 | 32.433 | 32.817 | 37.787 | 263.4 | 54:38.125 | 76 | 2 | 1:49.830 | 35.073 | 34.584 | 40.173 | 256.5 | 2:36:58.619 | | | | | | | | | | | |
| 27 | 1 | 1:43.563 | 32.321 | 32.796 | 38.446 | 262.1 | 56:21.688 | 77 | 2 | 1:50.624 | 34.375 | 34.881 | 41.368 | 257.8 | 2:38:49.243 | | | | | | | | | | | |
| 28 | 1 | 1:45.671 | 34.108 | 33.100 | 38.463 | 260.2 | 58:07.359 | 78 | 2 | 1:52.855 | 36.104 | 34.972 | 41.779 | 256.5 | 2:40:42.098 | | | | | | | | | | | |
| 29 | 1 | 1:43.715 | 32.508 | 32.939 | 38.268 | 263.4 | 59:51.074 | 79 | 2 | 1:50.842 | 35.212 | 35.220 | 40.410 | 260.9 | 2:42:32.940 | | | | | | | | | | | |
| 30 | 1 | 1:44.722 | 32.899 | 33.428 | 38.395 | 262.1 | 1:01:35.796 | 80 | 2 | 1:49.792 | 34.340 | 34.721 | 40.731 | 259.0 | 2:44:22.732 | | | | | | | | | | | |
| 31 | 1 | 1:44.349 | 33.209 | 32.808 | 38.332 | 261.5 | 1:03:20.145 | 81 | 2 | 1:56.251 | 34.402 | 36.277 | 45.572 | 259.0 | 2:46:18.983 | | | | | | | | | | | |
| 32 | 1 | 1:43.900 | 32.450 | 33.578 | 37.872 | 262.1 | 1:05:04.045 | 82 | 3 | 2:43.472 | 1:32.614 | 33.183 | 37.675 | | 2:49:02.455 | | | | | | | | | | | |
| 33 | 1 | 1:43.109 | 32.507 | 32.794 | 37.808 | 260.9 | 1:06:47.154 | 83 | 3 | 1:42.915 | 32.482 | 32.942 | 37.491 | 260.2 | 2:50:45.370 | | | | | | | | | | | |
| 34 | 1 | 1:43.172 | 32.428 | 32.904 | 37.840 | 260.9 | 1:08:30.326 | 84 | 3 | 3:19.908 | 1:04.000 | 1:01.222 | 1:14.686 | | 2:54:05.278 | | | | | | | | | | | |
| 35 | 1 | 1:43.456 | 32.433 | 32.947 | 38.076 | 260.2 | 1:10:13.782 | 85 | 3 | 3:32.881 | 1:13.480 | 1:02.460 | 1:16.941 | | 2:57:38.159 | | | | | | | | | | | |
| 36 | 1 | 1:44.025 | 33.196 | 32.994 | 37.835 | 258.4 | 1:11:57.807 | 86 | 3 | 2:53.955 | 1:24.821 | 41.708 | 47.426 | | 3:00:32.114 | | | | | | | | | | | |
| 37 | 1 | 1:44.393 | 32.645 | 33.850 | 37.898 | 262.1 | 1:13:42.200 | 87 | 3 | 3:03.339 | 1:07.458 | 1:02.432 | 53.449 | | 3:03:35.453 | | | | | | | | | | | |
| 38 | 1 | 1:43.893 | 32.941 | 33.040 | 37.912 | 264.7 | 1:15:26.093 | 88 | 3 | 2:07.080 | 40.516 | 41.075 | 45.489 | 242.2 | 3:05:42.533 | | | | | | | | | | | |
| 39 | 1 | 1:43.793 | 32.534 | 33.053 | 38.206 | 261.5 | 1:17:09.886 | 89 | 3 | 2:02.771 | 39.173 | 39.990 | 43.608 | 246.6 | 3:07:45.304 | | | | | | | | | | | |
| 40 | 1 | 1:43.447 | 32.370 | 33.033 | 38.044 | 261.5 | 1:18:53.333 | 90 | 3 | 1:57.978 | 38.235 | 38.367 | 41.376 | 252.9 | 3:09:43.282 | | | | | | | | | | | |
| 41 | 1 | 1:43.780 | 32.602 | 32.835 | 38.343 | 262.1 | 1:20:37.113 | 91 | 3 | 1:56.727 | 37.653 | 37.557 | 41.517 | 255.3 | 3:11:40.009 | | | | | | | | | | | |
| 42 | 1 | 1:45.062 | 32.671 | 33.352 | 39.039 | 262.8 | 1:22:22.175 | 92 | 3 | 1:48.851 | 35.423 | 34.910 | 38.518 | 253.5 | 3:13:28.860 | | | | | | | | | | | |
| 43 | 1 | 2:46.403 | 32.843 | 59.839 | 1:13.721 | 260.2 | 1:25:08.578 | 93 | 3 | 1:46.220 | 33.798 | 33.564 | 38.858 | 259.0 | 3:15:15.080 | | | | | | | | | | | |
| 44 | 1 | 3:26.948 | 1:12.286 | 1:00.696 | 1:13.966 | | 1:28:35.526 | 94 | 3 | 1:44.906 | 34.256 | 33.188 | 37.462 | 257.8 | 3:16:59.986 | | | | | | | | | | | |
| 45 | 1 | 2:38.644 | 1:13.152 | 46.619 | 38.873 | | 1:31:14.170 | 95 | 3 | 1:43.947 | 32.937 | 33.564 | 37.446 | 259.0 | 3:18:43.933 | | | | | | | | | | | |
| 46 | 1 | 1:44.890 | 33.035 | 33.500 | 38.355 | 259.6 | 1:32:59.060 | 96 | 3 | 1:43.393 | 32.590 | 33.225 | 37.578 | 258.4 | 3:20:27.326 | | | | | | | | | | | |
| 47 | 1 | 1:44.031 | 32.482 | 33.605 | 37.944 | 262.1 | 1:34:43.091 | 97 | 3 | 1:44.109 | 33.860 | 32.902 | 37.347 | 262.8 | 3:22:11.435 | | | | | | | | | | | |
| 48 | 1 | 1:44.275 | 32.588 | 33.667 | 38.020 | 262.8 | 1:36:27.366 | 98 | 3 | 1:43.452 | 33.227 | 32.623 | 37.602 | 259.0 | 3:23:54.887 | | | | | | | | | | | |
| | | | | | | | | 99 | 3 | 1:44.805 | 33.626 | 33.448 | 37.731 | 257.1 | 3:25:39.692 | | | | | | | | | | | |
| | | | | | | | | 100 | 3 | 1:43.000 | 32.594 | 33.021 | 37.385 | 259.6 | 3:27:22.692 | | | | | | | | | | | |
| | | | | | | | | 101 | 3 | 1:43.332 | 32.416 | 32.623 | 38.293 | 259.6 | 3:29:06.024 | | | | | | | | | | | |



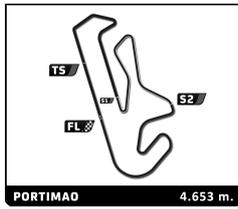


EUROPEAN LE MANS SERIES
4 Hours of Portimao
Race

Sector Analysis

| | | | | | | | | | | | Lap under Red Flag | | Invalidated Lap | | Personal Best | | Session Best | | B Crossing the pit lane | |
|-----------|---------------------------|-------------------|----------------------|---------------|----------|--------|-------------|-----|---|-------------------|--------------------|---------------|-----------------|--------|---------------|--|--------------|--|-------------------------|--|
| Lap | D | Time | Sector 1 | Sector 2 | Sector 3 | T. Spd | Elapsed | Lap | D | Time | Sector 1 | Sector 2 | Sector 3 | T. Spd | Elapsed | | | | | |
| 102 | 3 | 1:43.193 | 32.339 | 32.749 | 38.105 | 260.2 | 3:30:49.217 | 35 | 1 | 1:45.399 | 33.396 | 33.638 | 38.365 | 263.4 | 1:11:41.033 | | | | | |
| 103 | 3 | 1:42.788 | 32.303 | 32.722 | 37.763 | 260.2 | 3:32:32.005 | 36 | 1 | 1:44.162 | 32.729 | 33.315 | 38.118 | 261.5 | 1:13:25.195 | | | | | |
| 104 | 3 | 1:43.194 | 33.164 | 32.577 | 37.453 | 260.2 | 3:34:15.199 | 37 | 1 | 1:45.206 | 33.429 | 33.616 | 38.161 | 247.7 | 1:15:10.401 | | | | | |
| 105 | 3 | 1:42.623 | 32.309 | 32.668 | 37.646 | 261.5 | 3:35:57.822 | 38 | 1 | 1:46.930 | 33.197 | 33.871 | 39.862 | 262.8 | 1:16:57.331 | | | | | |
| 106 | 3 | 1:42.674 | 32.622 | 32.592 | 37.460 | 261.5 | 3:37:40.496 | 39 | 1 | 1:44.623 | 32.956 | 33.445 | 38.222 | 262.8 | 1:18:41.954 | | | | | |
| 107 | 3 | 1:42.093 | 32.139 | 32.541 | 37.413 | 259.0 | 3:39:22.589 | 40 | 1 | 1:45.380 | 32.777 | 34.081 | 38.522 | 263.4 | 1:20:27.334 | | | | | |
| 108 | 3 | 1:42.870 | 32.532 | 32.547 | 37.791 | 259.6 | 3:41:05.459 | 41 | 1 | 1:44.942 | 32.748 | 33.585 | 38.609 | 262.8 | 1:22:12.276 | | | | | |
| 109 | 3 | 1:42.800 | 32.177 | 32.824 | 37.799 | 260.9 | 3:42:48.259 | 42 | 1 | 2:34.445 | 32.981 | 48.076 | 1:13.388 | 263.4 | 1:24:46.721 | | | | | |
| 110 | 3 | 1:42.459 | 32.280 | 32.714 | 37.465 | 260.9 | 3:44:30.718 | 43 | 1 | 3:25.674 | 1:11.998 | 1:00.208 | 1:13.468 | | 1:28:12.395 | | | | | |
| 111 | 3 | 1:42.694 | 32.330 | 32.938 | 37.426 | 262.8 | 3:46:13.412 | 44 | 1 | 2:49.844 | 1:12.141 | 58.173 | 39.530 | | 1:31:02.239 | | | | | |
| 112 | 3 | 1:42.846 | 32.551 | 32.723 | 37.572 | 260.2 | 3:47:56.258 | 45 | 1 | 1:45.306 | 33.149 | 33.743 | 38.414 | 262.8 | 1:32:47.545 | | | | | |
| 113 | 3 | 2:07.070 | 32.265 | 32.981 | 1:01.824 | 262.1 | 3:50:03.328 | 46 | 1 | 1:44.744 | 32.854 | 33.668 | 38.222 | 261.5 | 1:34:32.289 | | | | | |
| 114 | 3 | 3:26.296 | 1:12.077 | 1:00.413 | 1:13.806 | | 3:53:29.624 | 47 | 1 | 1:51.025 B | 33.341 | 33.630 | 44.054 | 262.8 | 1:36:23.314 | | | | | |
| 115 | 3 | 3:26.661 | 1:12.159 | 1:00.472 | 1:14.030 | | 3:56:56.285 | 48 | 3 | 2:52.240 | 1:41.906 | 32.719 | 37.615 | | 1:39:15.554 | | | | | |
| 116 | 3 | 1:51.128 | 40.463 | 33.010 | 37.655 | 192.2 | 3:58:47.413 | 49 | 3 | 1:42.125 | 32.227 | 32.468 | 37.430 | 262.1 | 1:40:57.679 | | | | | |
| 117 | 3 | 1:42.885 | 32.607 | 32.559 | 37.719 | 259.0 | 4:00:30.298 | 50 | 3 | 1:41.935 | 32.033 | 32.423 | 37.479 | 262.1 | 1:42:39.614 | | | | | |
| 77 | Proton Competition | | Porsche 911 RSR - 19 | | | | | | | | | | | | | | | | | |
| | 1.Christian RIED | | 3.Gianmaria BRUNI | | | LMGTE | | | | | | | | | | | | | | |
| | 2.Lorenzo FERRARI | | | | | | | | | | | | | | | | | | | |
| 1 | 1 | 3:30.921 | 1:35.704 | 49.660 | 1:05.557 | | 3:30.921 | 51 | 3 | 1:42.006 | 32.092 | 32.434 | 37.480 | 262.8 | 1:44:21.620 | | | | | |
| 2 | 1 | 2:27.404 | 51.913 | 47.356 | 48.135 | 177.3 | 5:58.325 | 52 | 3 | 1:43.219 | 32.817 | 32.563 | 37.839 | 263.4 | 1:46:04.839 | | | | | |
| 3 | 1 | 2:10.172 | 43.610 | 42.180 | 44.382 | 235.8 | 8:08.497 | 53 | 3 | 1:42.478 | 32.243 | 32.412 | 37.823 | 261.5 | 1:47:47.317 | | | | | |
| 4 | 1 | 2:05.347 | 41.240 | 40.663 | 43.444 | 231.8 | 10:13.844 | 54 | 3 | 1:42.395 | 32.155 | 32.478 | 37.762 | 262.1 | 1:49:29.712 | | | | | |
| 5 | 1 | 2:01.258 | 40.117 | 38.514 | 42.627 | 248.8 | 12:15.102 | 55 | 3 | 1:42.320 | 32.157 | 32.478 | 37.685 | 262.1 | 1:51:12.032 | | | | | |
| 6 | 1 | 1:57.098 | 38.276 | 37.225 | 41.597 | 248.3 | 14:12.200 | 56 | 3 | 1:42.964 | 32.198 | 32.579 | 38.187 | 262.1 | 1:52:54.996 | | | | | |
| 7 | 1 | 1:53.544 | 36.537 | 36.295 | 40.712 | 257.1 | 16:05.744 | 57 | 3 | 1:43.285 | 33.012 | 32.497 | 37.776 | 260.2 | 1:54:38.281 | | | | | |
| 8 | 1 | 1:52.011 | 36.140 | 35.635 | 40.236 | 258.4 | 17:57.755 | 58 | 3 | 1:42.614 | 32.277 | 32.605 | 37.732 | 263.4 | 1:56:20.895 | | | | | |
| 9 | 1 | 1:49.504 | 34.739 | 35.226 | 39.539 | 257.1 | 19:47.259 | 59 | 3 | 1:42.776 | 32.411 | 32.607 | 37.758 | 263.4 | 1:58:03.671 | | | | | |
| 10 | 1 | 1:49.079 | 34.235 | 35.617 | 39.227 | 259.0 | 21:36.338 | 60 | 3 | 1:45.091 | 32.230 | 33.037 | 39.824 | 262.8 | 1:59:48.762 | | | | | |
| 11 | 1 | 1:46.035 | 33.329 | 34.019 | 38.687 | 259.0 | 23:22.373 | 61 | 3 | 1:47.652 | 33.624 | 34.329 | 39.699 | 260.2 | 2:01:36.414 | | | | | |
| 12 | 1 | 1:47.500 | 34.538 | 34.132 | 38.830 | 258.4 | 25:09.873 | 62 | 3 | 1:49.536 | 33.614 | 34.292 | 41.630 | 260.9 | 2:03:25.950 | | | | | |
| 13 | 1 | 1:46.358 | 33.971 | 33.845 | 38.542 | 259.6 | 26:56.231 | 63 | 3 | 1:54.602 | 34.642 | 35.609 | 44.351 | 258.4 | 2:05:20.552 | | | | | |
| 14 | 1 | 1:45.929 | 33.490 | 33.666 | 38.773 | 260.2 | 28:42.160 | 64 | 3 | 2:53.872 | 37.922 | 1:00.845 | 1:15.105 | 251.2 | 2:08:14.424 | | | | | |
| 15 | 1 | 2:11.840 | 33.176 | 33.827 | 1:04.837 | 262.1 | 30:54.000 | 65 | 3 | 3:32.357 B | 1:13.201 | 1:02.374 | 1:16.782 | | 2:11:46.781 | | | | | |
| 16 | 1 | 3:27.681 B | 1:12.248 | 1:00.537 | 1:14.896 | | 34:21.681 | 66 | 3 | 4:11.804 | 1:56.097 | 1:01.228 | 1:14.479 | | 2:15:58.585 | | | | | |
| 17 | 1 | 4:12.564 | 1:58.120 | 1:00.741 | 1:13.703 | | 38:34.245 | 67 | 3 | 3:28.466 | 1:12.713 | 1:01.150 | 1:14.603 | | 2:19:27.051 | | | | | |
| 18 | 1 | 3:20.448 | 1:12.214 | 1:00.756 | 1:07.478 | | 41:54.693 | 68 | 3 | 3:28.115 | 1:12.613 | 1:01.068 | 1:14.434 | | 2:22:55.166 | | | | | |
| 19 | 1 | 1:48.425 | 35.496 | 34.090 | 38.839 | 240.5 | 43:43.118 | 69 | 3 | 1:58.498 | 42.874 | 35.863 | 39.761 | 185.6 | 2:24:53.664 | | | | | |
| 20 | 1 | 1:45.502 | 32.931 | 34.439 | 38.132 | 262.8 | 45:28.620 | 70 | 3 | 1:48.010 | 33.665 | 34.365 | 39.980 | 258.4 | 2:26:41.674 | | | | | |
| 21 | 1 | 1:44.517 | 33.100 | 33.473 | 37.944 | 262.8 | 47:13.137 | 71 | 3 | 1:46.277 | 33.348 | 33.744 | 39.185 | 257.1 | 2:28:27.951 | | | | | |
| 22 | 1 | 1:43.996 | 32.779 | 33.325 | 37.892 | 262.8 | 48:57.133 | 72 | 3 | 1:46.501 | 33.082 | 33.575 | 39.844 | 259.6 | 2:30:14.452 | | | | | |
| 23 | 1 | 1:45.602 | 32.940 | 34.251 | 38.411 | 262.8 | 50:42.735 | 73 | 3 | 1:47.095 | 33.550 | 34.234 | 39.311 | 258.4 | 2:32:01.547 | | | | | |
| 24 | 1 | 1:44.432 | 32.909 | 33.396 | 38.127 | 262.8 | 52:27.167 | 74 | 3 | 1:48.306 | 33.354 | 34.580 | 40.372 | 260.2 | 2:33:49.853 | | | | | |
| 25 | 1 | 1:44.447 | 32.988 | 33.326 | 38.133 | 264.1 | 54:11.614 | 75 | 3 | 1:48.073 | 33.439 | 34.323 | 40.311 | 261.5 | 2:35:37.926 | | | | | |
| 26 | 1 | 1:45.232 | 32.784 | 33.354 | 39.094 | 262.1 | 55:56.846 | 76 | 3 | 1:47.607 | 33.718 | 34.292 | 39.597 | 260.9 | 2:37:25.533 | | | | | |
| 27 | 1 | 1:45.787 | 33.832 | 33.406 | 38.549 | 262.8 | 57:42.633 | 77 | 3 | 1:47.893 | 33.581 | 34.269 | 40.043 | 260.2 | 2:39:13.426 | | | | | |
| 28 | 1 | 1:44.133 | 32.786 | 33.243 | 38.104 | 262.8 | 59:26.766 | 78 | 3 | 1:47.849 | 33.651 | 34.101 | 40.097 | 260.9 | 2:41:01.275 | | | | | |
| 29 | 1 | 1:45.037 | 33.200 | 33.159 | 38.678 | 262.1 | 1:01:11.803 | 79 | 3 | 1:47.587 | 34.045 | 33.977 | 39.565 | 256.5 | 2:42:48.862 | | | | | |
| 30 | 1 | 1:45.119 | 33.223 | 33.529 | 38.367 | 260.9 | 1:02:56.922 | 80 | 3 | 1:47.042 | 33.617 | 33.797 | 39.628 | 260.9 | 2:44:35.904 | | | | | |
| 31 | 1 | 1:45.218 | 33.005 | 34.008 | 38.205 | 260.9 | 1:04:42.140 | 81 | 3 | 1:47.521 | 33.472 | 33.936 | 40.113 | 260.9 | 2:46:23.425 | | | | | |
| 32 | 1 | 1:44.041 | 32.824 | 33.105 | 38.112 | 261.5 | 1:06:26.181 | 82 | 3 | 1:47.527 | 33.711 | 34.060 | 39.756 | 260.9 | 2:48:10.952 | | | | | |
| 33 | 1 | 1:44.977 | 32.686 | 33.431 | 38.860 | 261.5 | 1:08:11.158 | 83 | 3 | 1:54.764 B | 33.483 | 34.315 | 46.966 | 260.2 | 2:50:05.716 | | | | | |
| 34 | 1 | 1:44.476 | 32.800 | 33.455 | 38.221 | 262.1 | 1:09:55.634 | 84 | 2 | 4:12.784 | 1:55.867 | 1:01.299 | 1:15.618 | | 2:54:18.500 | | | | | |
| | | | | | | | | 85 | 2 | 3:36.617 B | 1:13.980 | 1:04.083 | 1:18.554 | | 2:57:55.117 | | | | | |
| | | | | | | | | 86 | 2 | 3:16.715 | 1:30.510 | 39.834 | 1:06.371 | | 3:01:11.832 | | | | | |
| | | | | | | | | 87 | 2 | 2:48.503 | 1:13.743 | 50.606 | 44.154 | | 3:04:00.335 | | | | | |

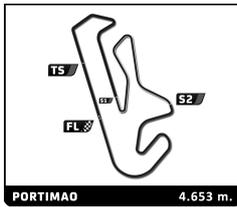




EUROPEAN LE MANS SERIES
4 Hours of Portimao
Race

Sector Analysis

| | | | | | | | | | | | | Lap under Red Flag | | Invalidated Lap | | Personal Best | | Session Best | | B Crossing the pit lane | |
|---------------------|---|----------|----------|----------|----------|--------|---------------------|-----|---|----------|----------|--------------------|----------|-----------------|-------------|---------------|--|--------------|--|-------------------------|--|
| Lap | D | Time | Sector 1 | Sector 2 | Sector 3 | T. Spd | Elapsed | Lap | D | Time | Sector 1 | Sector 2 | Sector 3 | T. Spd | Elapsed | | | | | | |
| 88 | 2 | 1:58.547 | 37.586 | 37.530 | 43.431 | 252.3 | 3:05:58.882 | 22 | 1 | 1:41.931 | 32.141 | 32.477 | 37.313 | 259.0 | 47:22.690 | | | | | | |
| 89 | 2 | 2:00.326 | 37.407 | 38.060 | 44.859 | 255.3 | 3:07:59.208 | 23 | 1 | 1:42.520 | 32.174 | 32.662 | 37.684 | 258.4 | 49:05.210 | | | | | | |
| 90 | 2 | 1:55.905 | 36.809 | 36.653 | 42.443 | 254.1 | 3:09:55.113 | 24 | 1 | 1:42.127 | 32.196 | 32.577 | 37.354 | 257.8 | 50:47.337 | | | | | | |
| 91 | 2 | 1:55.130 | 36.265 | 36.910 | 41.955 | 255.9 | 3:11:50.243 | 25 | 1 | 1:42.378 | 32.332 | 32.602 | 37.444 | 259.6 | 52:29.715 | | | | | | |
| 92 | 2 | 1:51.050 | 35.336 | 35.165 | 40.549 | 257.1 | 3:13:41.293 | 26 | 1 | 1:42.982 | 32.229 | 33.024 | 37.729 | 260.2 | 54:12.697 | | | | | | |
| 93 | 2 | 1:57.513 | 35.879 | 35.481 | 46.153 | 252.9 | 3:15:38.806 | 27 | 1 | 1:43.143 | 32.355 | 32.940 | 37.848 | 259.0 | 55:55.840 | | | | | | |
| 94 | 2 | 2:31.593 | 1:18.789 | 34.393 | 38.411 | | 3:18:10.399 | 28 | 1 | 1:42.911 | 32.371 | 32.905 | 37.635 | 257.1 | 57:38.751 | | | | | | |
| 95 | 2 | 1:47.116 | 33.222 | 33.508 | 40.386 | 260.2 | 3:19:57.515 | 29 | 1 | 1:42.676 | 32.360 | 32.691 | 37.625 | 258.4 | 59:21.427 | | | | | | |
| 96 | 2 | 1:45.041 | 33.625 | 33.044 | 38.372 | 262.1 | 3:21:42.556 | 30 | 1 | 1:43.508 | 32.925 | 32.952 | 37.631 | 258.4 | 1:01:04.935 | | | | | | |
| 97 | 2 | 1:44.141 | 32.562 | 33.103 | 38.476 | 260.2 | 3:23:26.697 | 31 | 1 | 1:44.446 | 33.852 | 32.832 | 37.762 | 259.0 | 1:02:49.381 | | | | | | |
| 98 | 2 | 1:45.362 | 33.077 | 33.753 | 38.532 | 259.6 | 3:25:12.059 | 32 | 1 | 1:44.180 | 33.347 | 33.154 | 37.679 | 260.9 | 1:04:33.561 | | | | | | |
| 99 | 2 | 1:44.653 | 33.217 | 33.507 | 37.929 | 260.2 | 3:26:56.712 | 33 | 1 | 1:43.798 | 32.501 | 33.014 | 38.283 | 259.0 | 1:06:17.359 | | | | | | |
| 100 | 2 | 1:47.327 | 34.166 | 34.736 | 38.425 | 260.9 | 3:28:44.039 | 34 | 1 | 1:42.770 | 32.390 | 32.686 | 37.694 | 257.8 | 1:08:00.129 | | | | | | |
| 101 | 2 | 1:43.318 | 32.474 | 33.004 | 37.840 | 262.8 | 3:30:27.357 | 35 | 1 | 1:49.050 | 32.480 | 32.874 | 43.696 | 257.1 | 1:09:49.179 | | | | | | |
| 102 | 2 | 1:45.992 | 34.378 | 33.150 | 38.464 | 263.4 | 3:32:13.349 | 36 | 1 | 2:54.269 | 1:43.957 | 32.798 | 37.514 | | 1:12:43.448 | | | | | | |
| 103 | 2 | 1:42.652 | 32.260 | 32.667 | 37.725 | 262.1 | 3:33:56.001 | 37 | 1 | 1:42.710 | 32.536 | 32.704 | 37.470 | 257.8 | 1:14:26.158 | | | | | | |
| 104 | 2 | 1:42.749 | 32.277 | 32.834 | 37.638 | 262.1 | 3:35:38.750 | 38 | 1 | 1:42.907 | 32.606 | 32.779 | 37.522 | 258.4 | 1:16:09.065 | | | | | | |
| 105 | 2 | 1:42.557 | 32.218 | 32.700 | 37.639 | 262.8 | 3:37:21.307 | 39 | 1 | 1:43.071 | 32.586 | 32.694 | 37.791 | 257.1 | 1:17:52.136 | | | | | | |
| 106 | 2 | 1:42.491 | 32.253 | 32.616 | 37.622 | 262.1 | 3:39:03.798 | 40 | 1 | 1:43.611 | 32.617 | 33.179 | 37.815 | 255.9 | 1:19:35.747 | | | | | | |
| 107 | 2 | 1:43.184 | 32.005 | 33.230 | 37.949 | 261.5 | 3:40:46.982 | 41 | 1 | 1:44.264 | 32.627 | 33.296 | 38.341 | 258.4 | 1:21:20.011 | | | | | | |
| 108 | 2 | 1:42.505 | 32.063 | 32.704 | 37.738 | 262.1 | 3:42:29.487 | 42 | 1 | 1:46.898 | 32.728 | 32.885 | 41.285 | 257.1 | 1:23:06.909 | | | | | | |
| 109 | 2 | 1:42.580 | 32.103 | 32.749 | 37.728 | 262.1 | 3:44:12.067 | 43 | 1 | 3:25.712 | 1:12.054 | 1:00.453 | 1:13.205 | | 1:26:32.621 | | | | | | |
| 110 | 2 | 1:45.655 | 33.097 | 33.064 | 39.494 | 262.1 | 3:45:57.722 | 44 | 1 | 3:25.866 | 1:11.978 | 1:00.472 | 1:13.416 | | 1:29:58.487 | | | | | | |
| 111 | 2 | 1:43.441 | 32.453 | 33.093 | 37.895 | 262.8 | 3:47:41.163 | 45 | 1 | 2:01.653 | 48.950 | 33.907 | 38.796 | | 1:32:00.140 | | | | | | |
| 112 | 2 | 1:57.957 | 32.925 | 32.828 | 52.204 | 262.1 | 3:49:39.120 | 46 | 1 | 1:43.833 | 32.756 | 33.175 | 37.902 | 257.8 | 1:33:43.973 | | | | | | |
| 113 | 2 | 3:26.501 | 1:12.207 | 1:00.460 | 1:13.834 | | 3:53:05.621 | 47 | 1 | 1:43.810 | 32.724 | 33.251 | 37.835 | 259.0 | 1:35:27.783 | | | | | | |
| 114 | 2 | 3:26.942 | 1:12.344 | 1:00.621 | 1:13.977 | | 3:56:32.563 | 48 | 1 | 1:43.230 | 32.600 | 32.885 | 37.745 | 257.1 | 1:37:11.013 | | | | | | |
| 115 | 2 | 2:06.287 | 54.593 | 33.496 | 38.198 | | 3:58:38.850 | 49 | 1 | 1:43.277 | 32.445 | 32.924 | 37.908 | 257.8 | 1:38:54.290 | | | | | | |
| 116 | 2 | 1:45.610 | 33.013 | 33.506 | 39.091 | 261.5 | 4:00:24.460 | 50 | 1 | 1:44.869 | 32.775 | 33.063 | 39.031 | 255.3 | 1:40:39.159 | | | | | | |
| 83 Iron Lynx | | | | | | | Ferrari 488 GTE Evo | | | | | | | | | | | | | | |
| 1.Sarah BOVY | | | | | | | LMGTE | | | | | | | | | | | | | | |
| 2.Michelle GATTING | | | | | | | 3.Doriane PIN | | | | | | | | | | | | | | |
| 1 | 1 | 3:29.333 | 1:29.953 | 48.673 | 1:10.707 | | 3:29.333 | 51 | 1 | 1:43.815 | 32.790 | 32.926 | 38.099 | 257.8 | 1:42:22.974 | | | | | | |
| 2 | 1 | 2:24.306 | 51.772 | 45.018 | 47.516 | 175.6 | 5:53.639 | 52 | 1 | 1:44.499 | 32.905 | 33.141 | 38.453 | 257.1 | 1:44:07.473 | | | | | | |
| 3 | 1 | 2:07.336 | 42.393 | 41.149 | 43.794 | 226.9 | 8:00.975 | 53 | 1 | 1:44.370 | 32.836 | 33.283 | 38.251 | 258.4 | 1:45:51.843 | | | | | | |
| 4 | 1 | 1:58.154 | 39.338 | 37.730 | 41.086 | 241.6 | 9:59.129 | 54 | 1 | 1:43.441 | 32.634 | 32.971 | 37.836 | 257.1 | 1:47:35.284 | | | | | | |
| 5 | 1 | 1:54.251 | 37.890 | 36.023 | 40.338 | 251.7 | 11:53.380 | 55 | 1 | 1:43.702 | 32.645 | 32.837 | 38.220 | 257.1 | 1:49:18.986 | | | | | | |
| 6 | 1 | 1:50.405 | 36.763 | 34.872 | 38.770 | 252.9 | 13:43.785 | 56 | 1 | 1:43.793 | 32.670 | 33.153 | 37.970 | 256.5 | 1:51:02.779 | | | | | | |
| 7 | 1 | 1:47.645 | 35.428 | 34.051 | 38.166 | 252.9 | 15:31.430 | 57 | 1 | 1:44.369 | 33.060 | 32.909 | 38.400 | 258.4 | 1:52:47.148 | | | | | | |
| 8 | 1 | 1:44.779 | 33.752 | 33.325 | 37.702 | 255.9 | 17:16.209 | 58 | 1 | 1:43.558 | 32.574 | 32.822 | 38.162 | 255.9 | 1:54:30.706 | | | | | | |
| 9 | 1 | 1:46.458 | 33.505 | 34.137 | 38.816 | 257.8 | 19:02.667 | 59 | 1 | 1:44.787 | 33.315 | 33.019 | 38.453 | 257.1 | 1:56:15.493 | | | | | | |
| 10 | 1 | 1:44.913 | 33.938 | 33.232 | 37.743 | 258.4 | 20:47.580 | 60 | 1 | 1:44.551 | 32.625 | 33.265 | 38.661 | 258.4 | 1:58:00.044 | | | | | | |
| 11 | 1 | 1:44.499 | 33.096 | 33.105 | 38.298 | 257.1 | 22:32.079 | 61 | 1 | 1:47. | | | | | | | | | | | |



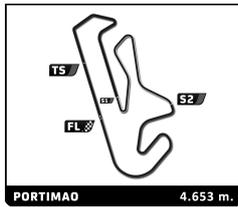
EUROPEAN LE MANS SERIES
4 Hours of Portimao
Race

Sector Analysis

| | | | | | | | | | | | | | | Lap under Red Flag | Invalidated Lap | Personal Best | Session Best | B Crossing the pit lane | |
|-----|---|------------|----------|----------|----------|--------|-------------|-----|---|------------|----------|----------|----------|--------------------|-----------------|---------------|--------------|-------------------------|--|
| Lap | D | Time | Sector 1 | Sector 2 | Sector 3 | T. Spd | Elapsed | Lap | D | Time | Sector 1 | Sector 2 | Sector 3 | T. Spd | Elapsed | | | | |
| 75 | 3 | 1:42.916 | 32.427 | 32.764 | 37.725 | 257.8 | 2:33:40.663 | 7 | 1 | 1:47.465 | 35.891 | 33.837 | 37.737 | 270.0 | 15:45.540 | | | | |
| 76 | 3 | 1:42.428 | 32.341 | 32.557 | 37.530 | 256.5 | 2:35:23.091 | 8 | 1 | 1:45.897 | 33.450 | 33.506 | 38.941 | 271.4 | 17:31.437 | | | | |
| 77 | 3 | 1:42.467 | 32.328 | 32.797 | 37.342 | 257.1 | 2:37:05.558 | 9 | 1 | 1:40.055 | 32.092 | 32.098 | 35.865 | 273.4 | 19:11.492 | | | | |
| 78 | 3 | 1:43.666 | 32.289 | 33.121 | 38.256 | 257.8 | 2:38:49.224 | 10 | 1 | 1:38.835 | 31.255 | 31.838 | 35.742 | 276.2 | 20:50.327 | | | | |
| 79 | 3 | 1:45.890 | 35.228 | 32.850 | 37.812 | 254.1 | 2:40:35.114 | 11 | 1 | 1:40.734 | 31.180 | 32.644 | 36.910 | 278.4 | 22:31.061 | | | | |
| 80 | 3 | 1:43.143 | 32.297 | 32.887 | 37.959 | 259.0 | 2:42:18.257 | 12 | 1 | 1:38.998 | 32.007 | 31.955 | 35.036 | 275.5 | 24:10.059 | | | | |
| 81 | 3 | 1:43.630 | 32.618 | 33.396 | 37.616 | 259.6 | 2:44:01.887 | 13 | 1 | 1:38.090 | 31.905 | 31.159 | 35.026 | 276.2 | 25:48.149 | | | | |
| 82 | 3 | 1:45.206 | 32.320 | 33.334 | 39.552 | 259.6 | 2:45:47.093 | 14 | 1 | 1:37.584 | 31.006 | 31.468 | 35.110 | 280.5 | 27:25.733 | | | | |
| 83 | 3 | 1:46.000 | 33.851 | 34.510 | 37.639 | 257.8 | 2:47:33.093 | 15 | 1 | 1:38.739 | 31.019 | 31.021 | 36.699 | 282.0 | 29:04.472 | | | | |
| 84 | 3 | 1:44.461 | 32.463 | 34.319 | 37.679 | 259.0 | 2:49:17.554 | 16 | 1 | 2:19.756 | 31.484 | 34.628 | 1:13.644 | 283.5 | 31:24.228 | | | | |
| 85 | 3 | 2:05.796 | 32.399 | 33.084 | 1:00.313 | 260.2 | 2:51:23.350 | 17 | 1 | 3:27.427 B | 1:11.901 | 1:00.542 | 1:14.984 | | 34:51.655 | | | | |
| 86 | 3 | 3:27.352 | 1:11.847 | 1:01.424 | 1:14.081 | | 2:54:50.702 | 18 | 1 | 5:58.955 | 3:44.586 | 1:00.732 | 1:13.637 | | 40:50.610 | | | | |
| 87 | 3 | 3:13.208 | 1:12.740 | 1:01.629 | 58.839 | | 2:58:03.910 | 19 | 1 | 2:14.627 | 1:04.418 | 33.311 | 36.898 | | 43:05.237 | | | | |
| 88 | 3 | 2:10.507 | 40.261 | 41.837 | 48.409 | 244.3 | 3:00:14.417 | 20 | 1 | 1:37.497 | 31.245 | 31.010 | 35.242 | 276.2 | 44:42.734 | | | | |
| 89 | 3 | 2:59.458 | 52.782 | 1:01.888 | 1:04.788 | 240.5 | 3:03:13.875 | 21 | 1 | 1:37.404 | 30.573 | 31.772 | 35.059 | 280.5 | 46:20.138 | | | | |
| 90 | 3 | 2:09.688 | 41.236 | 41.472 | 46.980 | 237.4 | 3:05:23.563 | 22 | 1 | 1:35.764 | 30.081 | 30.779 | 34.904 | 281.2 | 47:55.902 | | | | |
| 91 | 3 | 2:07.325 | 40.467 | 40.442 | 46.416 | 230.8 | 3:07:30.888 | 23 | 1 | 1:36.901 | 30.364 | 31.298 | 35.239 | 282.7 | 49:32.803 | | | | |
| 92 | 3 | 2:10.395 B | 40.359 | 39.029 | 51.007 | 243.2 | 3:09:41.283 | 24 | 1 | 1:37.208 | 29.982 | 30.728 | 36.498 | 282.0 | 51:10.011 | | | | |
| 93 | 2 | 3:06.861 | 1:45.608 | 37.619 | 43.634 | | 3:12:48.144 | 25 | 1 | 1:36.508 | 30.936 | 30.556 | 35.016 | 279.1 | 52:46.519 | | | | |
| 94 | 2 | 1:50.627 | 36.575 | 35.054 | 38.998 | 252.3 | 3:14:38.771 | 26 | 1 | 1:35.416 | 29.977 | 30.508 | 34.931 | 281.2 | 54:21.935 | | | | |
| 95 | 2 | 1:44.789 | 33.732 | 33.419 | 37.638 | 253.5 | 3:16:23.560 | 27 | 1 | 1:36.156 | 29.990 | 30.725 | 35.441 | 281.2 | 55:58.091 | | | | |
| 96 | 2 | 1:47.184 | 34.352 | 34.466 | 38.366 | 254.1 | 3:18:10.744 | 28 | 1 | 1:40.318 | 32.133 | 31.707 | 36.478 | 283.5 | 57:38.409 | | | | |
| 97 | 2 | 1:46.575 | 33.772 | 33.528 | 39.275 | 254.7 | 3:19:57.319 | 29 | 1 | 1:35.701 | 29.954 | 30.763 | 34.984 | 279.1 | 59:14.110 | | | | |
| 98 | 2 | 1:46.029 | 34.395 | 33.794 | 37.840 | 253.5 | 3:21:43.348 | 30 | 1 | 1:36.781 | 29.912 | 30.462 | 36.407 | 282.0 | 1:00:50.891 | | | | |
| 99 | 2 | 1:43.648 | 32.801 | 32.787 | 38.060 | 254.7 | 3:23:26.996 | 31 | 1 | 1:36.114 | 30.381 | 30.626 | 35.107 | 278.4 | 1:02:27.005 | | | | |
| 100 | 2 | 1:45.528 | 33.111 | 34.065 | 38.352 | 255.3 | 3:25:12.524 | 32 | 1 | 1:35.616 | 29.748 | 31.229 | 34.639 | 279.8 | 1:04:02.621 | | | | |
| 101 | 2 | 1:44.668 | 33.156 | 33.371 | 38.141 | 255.9 | 3:26:57.192 | 33 | 1 | 1:35.662 | 29.902 | 30.898 | 34.862 | 282.0 | 1:05:38.283 | | | | |
| 102 | 2 | 1:44.954 | 33.346 | 33.173 | 38.435 | 255.3 | 3:28:42.146 | 34 | 1 | 1:35.442 | 29.959 | 30.547 | 34.936 | 280.5 | 1:07:13.725 | | | | |
| 103 | 2 | 1:43.564 | 33.315 | 32.690 | 37.559 | 257.1 | 3:30:25.710 | 35 | 1 | 1:35.608 | 29.763 | 30.707 | 35.138 | 280.5 | 1:08:49.333 | | | | |
| 104 | 2 | 1:42.953 | 32.480 | 32.963 | 37.510 | 254.7 | 3:32:08.663 | 36 | 1 | 1:38.575 | 30.465 | 31.667 | 36.443 | 281.2 | 1:10:27.908 | | | | |
| 105 | 2 | 1:44.632 | 32.445 | 34.311 | 37.876 | 254.7 | 3:33:53.295 | 37 | 1 | 1:37.040 | 30.060 | 30.656 | 36.324 | 280.5 | 1:12:04.948 | | | | |
| 106 | 2 | 1:43.421 | 32.847 | 33.027 | 37.547 | 254.1 | 3:35:36.716 | 38 | 1 | 1:36.941 | 30.170 | 30.509 | 36.262 | 282.7 | 1:13:41.889 | | | | |
| 107 | 2 | 1:48.157 B | 32.339 | 32.741 | 43.077 | 255.9 | 3:37:24.873 | 39 | 1 | 1:38.635 | 31.747 | 30.750 | 36.138 | 278.4 | 1:15:20.524 | | | | |
| 108 | 2 | 2:29.207 | 1:17.950 | 33.658 | 37.599 | | 3:39:54.080 | 40 | 1 | 1:38.947 | 31.394 | 31.956 | 35.597 | 284.2 | 1:16:59.471 | | | | |
| 109 | 2 | 1:42.742 | 32.308 | 32.869 | 37.565 | 255.9 | 3:41:36.822 | 41 | 1 | 1:38.924 | 30.608 | 30.989 | 37.327 | 279.1 | 1:18:38.395 | | | | |
| 110 | 2 | 1:42.186 | 32.290 | 32.505 | 37.391 | 255.9 | 3:43:19.008 | 42 | 1 | 1:45.401 B | 31.484 | 31.536 | 42.381 | 272.0 | 1:20:23.796 | | | | |
| 111 | 2 | 1:42.381 | 32.285 | 32.665 | 37.431 | 256.5 | 3:45:01.389 | 43 | 2 | 3:30.729 | 1:55.725 | 31.805 | 1:03.199 | | 1:23:54.525 | | | | |
| 112 | 2 | 1:42.464 | 32.309 | 32.690 | 37.465 | 255.9 | 3:46:43.853 | 44 | 2 | 3:24.744 | 1:11.492 | 1:00.163 | 1:13.089 | | 1:27:19.269 | | | | |
| 113 | 2 | 1:42.774 | 32.352 | 32.747 | 37.675 | 256.5 | 3:48:26.627 | 45 | 2 | 3:09.555 | 1:11.649 | 1:01.110 | 56.796 | | 1:30:28.824 | | | | |
| 114 | 2 | 2:34.753 | 32.520 | 48.868 | 1:13.365 | 255.9 | 3:51:01.380 | 46 | 2 | 1:38.023 | 31.121 | 31.376 | 35.526 | 268.0 | 1:32:06.847 | | | | |
| 115 | 2 | 3:26.072 | 1:12.113 | 1:00.323 | 1:13.636 | | 3:54:27.452 | 47 | 2 | 1:36.678 | 30.637 | 30.865 | 35.176 | 280.5 | 1:33:43.525 | | | | |
| 116 | 2 | 3:00.539 | 1:12.188 | 1:00.484 | 47.867 | | 3:57:27.991 | 48 | 2 | 1:35.244 | 29.870 | 30.685 | 34.689 | 279.8 | 1:35:18.769 | | | | |
| 117 | 2 | 1:43.705 | 33.207 | 32.795 | 37.703 | 254.1 | 3:59:11.696 | 49 | 2 | 1:36.221 | 29.656 | 31.711 | 34.854 | 282.0 | 1:36:54.990 | | | | |
| 118 | 2 | 1:42.477 | 32.411 | 32.537 | 37.529 | 255.3 | 4:00:54.173 | 50 | 2 | 1:35.895 | 29.749 | 31.105 | 35.041 | 282.7 | 1:38:30.885 | | | | |
| | | | | | | | | 51 | 2 | 1:35.822 | 30.319 | 30.621 | 34.882 | 283.5 | 1:40:06.707 | | | | |
| | | | | | | | | 52 | 2 | 1:36.860 | 30.133 | 30.701 | 36.026 | 283.5 | 1:41:43.567 | | | | |
| | | | | | | | | 53 | 2 | 1:37.737 | 30.776 | 31.159 | 35.802 | 280.5 | 1:43:21.304 | | | | |
| | | | | | | | | 54 | 2 | 1:37.177 | 30.525 | 31.030 | 35.622 | 284.2 | 1:44:58.481 | | | | |
| | | | | | | | | 55 | 2 | 1:35.515 | 30.047 | 30.751 | 34.717 | 282.0 | 1:46:33.996 | | | | |
| | | | | | | | | 56 | 2 | 1:34.530 | 29.624 | 30.418 | 34.488 | 281.2 | 1:48:08.526 | | | | |
| | | | | | | | | 57 | 2 | 1:34.927 | 29.638 | 30.443 | 34.846 | 280.5 | 1:49:43.453 | | | | |
| | | | | | | | | 58 | 2 | 1:34.998 | 29.627 | 30.324 | 35.047 | 280.5 | 1:51:18.451 | | | | |
| | | | | | | | | 59 | 2 | 1:34.670 | 29.601 | 30.366 | 34.703 | 277.6 | 1:52:53.121 | | | | |

| | | | | | | |
|-----------|---------------------|--------------------|----------|--------|----------|-----------|
| 88 | AF Corse | Oreca 07 - Gibson | | | | |
| | 1. François PERRODO | 3. Nicklas NIELSEN | LMP2 P/A | | | |
| | 2. Alessio ROVERA | | | | | |
| 1 | 1 | 3:23.745 | 1:05.585 | 51.368 | 1:26.792 | 3:23.745 |
| 2 | 1 | 2:39.747 | 1:02.489 | 50.527 | 46.731 | 6:03.492 |
| 3 | 1 | 2:06.609 | 41.882 | 41.089 | 43.638 | 8:10.101 |
| 4 | 1 | 2:00.347 | 39.292 | 38.104 | 42.951 | 10:10.448 |
| 5 | 1 | 1:56.154 | 38.626 | 36.917 | 40.611 | 12:06.602 |
| 6 | 1 | 1:51.473 | 36.195 | 35.578 | 39.700 | 13:58.075 |



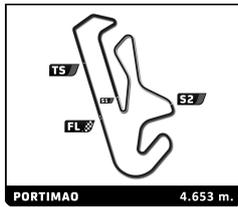


EUROPEAN LE MANS SERIES
4 Hours of Portimao
Race

Sector Analysis

| | | | | | | | | | | | | | Lap under Red Flag | | Invalidated Lap | | Personal Best | | Session Best | | B Crossing the pit lane | |
|-----|---|-----------------|---------------|---------------|---------------|--------|-------------|---|---|------------|----------|----------|--------------------|--------|-----------------|--|---------------|--|--------------|--|-------------------------|--|
| Lap | D | Time | Sector 1 | Sector 2 | Sector 3 | T. Spd | Elapsed | Lap | D | Time | Sector 1 | Sector 2 | Sector 3 | T. Spd | Elapsed | | | | | | | |
| 60 | 2 | 1:35.538 | 29.477 | 31.034 | 35.027 | 282.0 | 1:54:28.659 | 113 | 3 | 1:35.946 | 29.801 | 31.304 | 34.841 | 283.5 | 3:38:13.825 | | | | | | | |
| 61 | 2 | 1:35.409 | 29.516 | 31.277 | 34.616 | 280.5 | 1:56:04.068 | 114 | 3 | 1:36.467 | 29.868 | 31.292 | 35.307 | 282.0 | 3:39:50.292 | | | | | | | |
| 62 | 2 | 1:34.759 | 29.512 | 30.268 | 34.979 | 282.0 | 1:57:38.827 | 115 | 3 | 1:34.345 | 29.520 | 30.358 | 34.467 | 280.5 | 3:41:24.637 | | | | | | | |
| 63 | 2 | 1:36.254 | 29.786 | 31.242 | 35.226 | 279.8 | 1:59:15.081 | 116 | 3 | 1:40.899 B | 29.551 | 30.522 | 40.826 | 281.2 | 3:43:05.536 | | | | | | | |
| 64 | 2 | 1:39.480 | 30.150 | 32.545 | 36.785 | 282.0 | 2:00:54.561 | 117 | 2 | 2:29.344 | 1:23.449 | 31.048 | 34.847 | | 3:45:34.880 | | | | | | | |
| 65 | 2 | 1:40.427 | 31.139 | 33.388 | 35.900 | 282.0 | 2:02:34.988 | 118 | 2 | 1:36.720 | 30.541 | 31.111 | 35.068 | 282.0 | 3:47:11.600 | | | | | | | |
| 66 | 2 | 1:43.464 | 30.869 | 33.108 | 39.487 | 280.5 | 2:04:18.452 | 119 | 2 | 1:34.992 | 29.762 | 30.628 | 34.602 | 280.5 | 3:48:46.592 | | | | | | | |
| 67 | 2 | 2:05.813 | 33.337 | 35.780 | 56.696 | 272.7 | 2:06:24.265 | 120 | 2 | 2:45.105 | 31.374 | 59.893 | 1:13.838 | 280.5 | 3:51:31.697 | | | | | | | |
| 68 | 2 | 3:30.303 B | 1:12.479 | 1:02.015 | 1:15.809 | | 2:09:54.568 | 121 | 2 | 3:27.184 | 1:12.462 | 1:00.713 | 1:14.009 | | 3:54:58.881 | | | | | | | |
| 69 | 3 | 4:36.665 | 2:19.099 | 1:02.217 | 1:15.349 | | 2:14:31.233 | 122 | 2 | 2:45.677 | 1:12.530 | 56.755 | 36.392 | | 3:57:44.558 | | | | | | | |
| 70 | 3 | 3:31.028 | 1:13.942 | 1:02.353 | 1:14.733 | | 2:18:02.261 | 123 | 2 | 1:36.869 | 30.963 | 31.160 | 34.746 | 274.1 | 3:59:21.427 | | | | | | | |
| 71 | 3 | 3:27.437 | 1:12.302 | 1:01.044 | 1:14.091 | | 2:21:29.698 | 124 | 2 | 1:37.210 | 30.337 | 30.875 | 35.998 | 279.1 | 4:00:58.637 | | | | | | | |
| 72 | 3 | 2:36.710 | 1:12.335 | 44.520 | 39.855 | | 2:24:06.408 | 93 Proton Competition Porsche 911 RSR - 19 | | | | | | | | | | | | | | |
| 73 | 3 | 1:43.742 | 32.818 | 32.934 | 37.990 | 264.7 | 2:25:50.150 | 1. Michael FASSBENDER | | | | | | | | | | | | | | |
| 74 | 3 | 1:40.818 | 32.684 | 32.134 | 36.000 | 274.1 | 2:27:30.968 | 3. Richard LIETZ | | | | | | | | | | | | | | |
| 75 | 3 | 1:39.141 | 30.706 | 32.421 | 36.014 | 277.6 | 2:29:10.109 | 2. Zacharie ROBICHON | | | | | | | | | | | | | | |
| 76 | 3 | 1:35.235 | 29.914 | 30.642 | 34.679 | 279.1 | 2:30:45.344 | 1 | 1 | 3:31.111 | 1:40.433 | 48.270 | 1:02.408 | | 3:31.111 | | | | | | | |
| 77 | 3 | 1:34.603 | 29.734 | 30.369 | 34.500 | 279.1 | 2:32:19.947 | 2 | 1 | 2:30.897 | 52.761 | 48.036 | 50.100 | 184.0 | 6:02.008 | | | | | | | |
| 78 | 3 | 1:35.706 | 29.951 | 30.881 | 34.874 | 281.2 | 2:33:55.653 | 3 | 1 | 2:18.133 | 44.574 | 43.912 | 49.647 | 219.5 | 8:20.141 | | | | | | | |
| 79 | 3 | 1:35.968 | 29.762 | 31.426 | 34.780 | 283.5 | 2:35:31.621 | 4 | 1 | 2:11.333 | 43.343 | 41.767 | 46.223 | 221.3 | 10:31.474 | | | | | | | |
| 80 | 3 | 1:36.483 | 29.903 | 31.394 | 35.186 | 284.2 | 2:37:08.104 | 5 | 1 | 2:08.483 | 40.864 | 42.276 | 45.343 | 247.1 | 12:39.957 | | | | | | | |
| 81 | 3 | 1:35.113 | 29.791 | 30.621 | 34.701 | 282.0 | 2:38:43.217 | 6 | 1 | 2:02.397 | 39.691 | 38.454 | 44.252 | 245.5 | 14:42.354 | | | | | | | |
| 82 | 3 | 1:34.650 | 29.640 | 30.460 | 34.550 | 281.2 | 2:40:17.867 | 7 | 1 | 1:53.677 | 36.170 | 36.724 | 40.783 | 252.3 | 16:36.031 | | | | | | | |
| 83 | 3 | 1:34.712 | 29.854 | 30.458 | 34.400 | 282.7 | 2:41:52.579 | 8 | 1 | 1:52.674 | 35.426 | 36.836 | 40.412 | 257.8 | 18:28.705 | | | | | | | |
| 84 | 3 | 1:36.066 | 29.813 | 31.424 | 34.829 | 283.5 | 2:43:28.645 | 9 | 1 | 1:49.666 | 34.342 | 35.340 | 39.984 | 257.8 | 20:18.371 | | | | | | | |
| 85 | 3 | 1:35.525 | 30.314 | 30.459 | 34.752 | 283.5 | 2:45:04.170 | 10 | 1 | 1:48.767 | 34.710 | 34.697 | 39.360 | 256.5 | 22:07.138 | | | | | | | |
| 86 | 3 | 1:35.058 | 29.974 | 30.515 | 34.569 | 284.2 | 2:46:39.228 | 11 | 1 | 1:49.529 | 34.354 | 36.188 | 38.987 | 257.1 | 23:56.667 | | | | | | | |
| 87 | 3 | 1:35.794 | 30.135 | 30.670 | 34.989 | 285.7 | 2:48:15.022 | 12 | 1 | 1:47.690 | 34.186 | 34.141 | 39.363 | 259.0 | 25:44.357 | | | | | | | |
| 88 | 3 | 1:35.698 | 30.097 | 30.867 | 34.734 | 284.2 | 2:49:50.720 | 13 | 1 | 1:48.289 | 34.152 | 34.801 | 39.336 | 259.6 | 27:32.646 | | | | | | | |
| 89 | 3 | 2:15.263 | 29.619 | 32.726 | 1:12.918 | 283.5 | 2:52:05.983 | 14 | 1 | 1:48.008 | 33.961 | 34.937 | 39.110 | 259.6 | 29:20.654 | | | | | | | |
| 90 | 3 | 3:29.333 B | 1:11.645 | 1:01.573 | 1:16.115 | | 2:55:35.316 | 15 | 1 | 2:45.644 | 34.872 | 56.612 | 1:14.160 | 259.6 | 32:06.298 | | | | | | | |
| 91 | 3 | 3:34.754 | 2:08.623 | 40.600 | 45.531 | | 2:59:10.070 | 16 | 1 | 3:31.056 B | 1:13.064 | 1:01.901 | 1:16.091 | | 35:37.354 | | | | | | | |
| 92 | 3 | 2:33.008 | 39.139 | 39.927 | 1:13.942 | 240.5 | 3:01:43.078 | 17 | 3 | 4:20.090 | 2:04.961 | 1:00.829 | 1:14.300 | | 39:57.444 | | | | | | | |
| 93 | 3 | 2:40.508 | 1:12.580 | 41.768 | 46.160 | | 3:04:23.586 | 18 | 3 | 2:39.269 | 1:12.480 | 49.037 | 37.752 | | 42:36.713 | | | | | | | |
| 94 | 3 | 2:03.940 | 38.576 | 39.987 | 45.377 | 251.2 | 3:06:27.526 | 19 | 3 | 1:42.403 | 32.214 | 33.002 | 37.187 | 262.1 | 44:19.116 | | | | | | | |
| 95 | 3 | 2:05.434 | 39.647 | 40.931 | 44.856 | 255.9 | 3:08:32.960 | 20 | 3 | 1:41.848 | 31.968 | 32.613 | 37.267 | 264.1 | 46:00.964 | | | | | | | |
| 96 | 3 | 1:55.517 | 38.008 | 37.610 | 39.899 | 247.1 | 3:10:28.477 | 21 | 3 | 1:41.841 | 32.085 | 32.487 | 37.269 | 264.1 | 47:42.805 | | | | | | | |
| 97 | 3 | 1:49.558 | 35.916 | 34.862 | 38.780 | 257.1 | 3:12:18.035 | 22 | 3 | 1:42.674 | 31.995 | 32.796 | 37.883 | 264.7 | 49:25.479 | | | | | | | |
| 98 | 3 | 1:45.274 | 35.735 | 33.591 | 35.948 | 260.2 | 3:14:03.309 | 23 | 3 | 1:44.108 | 32.923 | 33.532 | 37.653 | 264.7 | 51:09.587 | | | | | | | |
| 99 | 3 | 1:44.793 | 32.163 | 35.591 | 37.039 | 270.0 | 3:15:48.102 | 24 | 3 | 1:43.963 | 33.745 | 32.857 | 37.361 | 264.7 | 52:53.550 | | | | | | | |
| 100 | 3 | 1:36.742 | 30.430 | 31.334 | 34.978 | 277.6 | 3:17:24.844 | 25 | 3 | 1:42.283 | 32.252 | 32.685 | 37.346 | 264.1 | 54:35.833 | | | | | | | |
| 101 | 3 | 1:36.193 | 30.133 | 31.489 | 34.571 | 279.1 | 3:19:01.037 | 26 | 3 | 1:42.154 | 32.064 | 32.594 | 37.496 | 263.4 | 56:17.987 | | | | | | | |
| 102 | 3 | 1:35.507 | 29.744 | 30.587 | 35.176 | 279.8 | 3:20:36.544 | 27 | 3 | 1:42.736 | 32.355 | 32.777 | 37.604 | 262.1 | 58:00.723 | | | | | | | |
| 103 | 3 | 1:35.843 | 29.804 | 30.408 | 35.631 | 279.1 | 3:22:12.387 | 28 | 3 | 1:42.298 | 32.127 | 32.768 | 37.403 | 264.7 | 59:43.021 | | | | | | | |
| 104 | 3 | 1:36.164 | 30.703 | 30.360 | 35.101 | 279.8 | 3:23:48.551 | 29 | 3 | 1:42.174 | 32.038 | 32.636 | 37.500 | 263.4 | 1:01:25.195 | | | | | | | |
| 105 | 3 | 1:36.938 | 30.026 | 31.261 | 35.651 | 279.1 | 3:25:25.489 | 30 | 3 | 1:42.327 | 32.023 | 32.912 | 37.392 | 264.7 | 1:03:07.522 | | | | | | | |
| 106 | 3 | 1:38.153 | 30.344 | 31.951 | 35.858 | 276.2 | 3:27:03.642 | 31 | 3 | 1:42.139 | 32.130 | 32.664 | 37.345 | 262.8 | 1:04:49.661 | | | | | | | |
| 107 | 3 | 1:38.070 | 29.670 | 31.631 | 36.769 | 280.5 | 3:28:41.712 | 32 | 3 | 1:43.330 | 32.030 | 32.716 | 38.584 | 263.4 | 1:06:32.991 | | | | | | | |
| 108 | 3 | 1:35.710 | 29.837 | 31.334 | 34.539 | 276.9 | 3:30:17.422 | 33 | 3 | 1:43.028 | 32.045 | 32.573 | 38.410 | 262.8 | 1:08:16.019 | | | | | | | |
| 109 | 3 | 1:34.055 | 29.377 | 30.220 | 34.458 | 280.5 | 3:31:51.477 | 34 | 3 | 1:42.424 | 32.086 | 32.777 | 37.561 | 263.4 | 1:09:58.443 | | | | | | | |
| 110 | 3 | 1:35.594 | 29.499 | 30.273 | 35.822 | 281.2 | 3:33:27.071 | 35 | 3 | 1:44.071 | 32.998 | 33.400 | 37.673 | 264.1 | 1:11:42.514 | | | | | | | |
| 111 | 3 | 1:35.718 | 31.080 | 30.286 | 34.352 | 277.6 | 3:35:02.789 | 36 | 3 | 1:42.983 | 32.743 | 32.628 | 37.612 | 265.4 | 1:13:25.497 | | | | | | | |
| 112 | 3 | 1:35.090 | 29.664 | 30.575 | 34.851 | 282.0 | 3:36:37.879 | 37 | 3 | 1:42.837 | 32.351 | 32.847 | 37.639 | 264.7 | 1:15:08.334 | | | | | | | |
| | | | | | | | | 38 | 3 | 1:42.685 | 32.585 | 32.620 | 37.480 | 264.1 | 1:16:51.019 | | | | | | | |



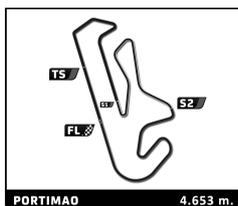


EUROPEAN LE MANS SERIES
4 Hours of Portimao
Race

Sector Analysis

| | | | | | | | | | | | Lap under Red Flag | | Invalidated Lap | | Personal Best | | Session Best | | B Crossing the pit lane | | | | |
|-----|---|-------------------|----------|----------|----------|--------|-------------|---|---|-----------------|--------------------|---------------|-----------------|--------|---------------|----|--------------|-------------------|-------------------------|---------------|---------------|-------|-----------|
| Lap | D | Time | Sector 1 | Sector 2 | Sector 3 | T. Spd | Elapsed | Lap | D | Time | Sector 1 | Sector 2 | Sector 3 | T. Spd | Elapsed | | | | | | | | |
| 39 | 3 | 1:43.215 | 32.080 | 33.267 | 37.868 | 264.7 | 1:18:34.234 | 92 | 2 | 1:48.060 | 33.934 | 34.043 | 40.083 | 260.9 | 3:16:04.186 | | | | | | | | |
| 40 | 3 | 1:42.442 | 32.143 | 32.663 | 37.636 | 264.1 | 1:20:16.676 | 93 | 2 | 1:49.006 | 34.950 | 35.107 | 38.949 | 259.0 | 3:17:53.192 | | | | | | | | |
| 41 | 3 | 1:43.467 | 32.178 | 33.020 | 38.269 | 262.8 | 1:22:00.143 | 94 | 2 | 1:48.866 | 34.088 | 35.343 | 39.435 | 261.5 | 3:19:42.058 | | | | | | | | |
| 42 | 3 | 2:23.169 | 32.230 | 37.726 | 1:13.213 | 263.4 | 1:24:23.312 | 95 | 2 | 1:45.175 | 33.485 | 33.498 | 38.192 | 260.2 | 3:21:27.233 | | | | | | | | |
| 43 | 3 | 3:28.198 B | 1:12.094 | 1:00.623 | 1:15.481 | | 1:27:51.510 | 96 | 2 | 1:44.287 | 33.222 | 33.225 | 37.840 | 259.6 | 3:23:11.520 | | | | | | | | |
| 44 | 1 | 3:26.651 | 2:03.713 | 44.405 | 38.533 | | 1:31:18.161 | 97 | 2 | 1:44.313 | 32.133 | 33.645 | 38.535 | 262.8 | 3:24:55.833 | | | | | | | | |
| 45 | 1 | 3:11.295 B | 50.015 | 52.552 | 1:28.728 | 262.1 | 1:34:29.456 | 98 | 2 | 1:45.034 | 33.395 | 33.893 | 37.746 | 260.9 | 3:26:40.867 | | | | | | | | |
| 46 | 1 | 2:25.240 | 1:10.862 | 34.970 | 39.408 | | 1:36:54.696 | 99 | 2 | 1:45.343 | 32.471 | 34.392 | 38.480 | 260.9 | 3:28:26.210 | | | | | | | | |
| 47 | 1 | 1:48.003 | 35.091 | 33.977 | 38.935 | 260.9 | 1:38:42.699 | 100 | 2 | 1:42.413 | 32.197 | 32.696 | 37.520 | 262.1 | 3:30:08.623 | | | | | | | | |
| 48 | 1 | 1:47.152 | 33.490 | 34.080 | 39.582 | 261.5 | 1:40:29.851 | 101 | 2 | 1:42.751 | 32.059 | 32.528 | 38.164 | 261.5 | 3:31:51.374 | | | | | | | | |
| 49 | 1 | 1:46.294 | 33.155 | 33.582 | 39.557 | 261.5 | 1:42:16.145 | 102 | 2 | 1:42.153 | 32.006 | 32.686 | 37.461 | 262.1 | 3:33:33.527 | | | | | | | | |
| 50 | 1 | 1:45.717 | 33.098 | 33.632 | 38.987 | 262.1 | 1:44:01.862 | 103 | 2 | 1:42.966 | 32.119 | 32.612 | 38.235 | 261.5 | 3:35:16.493 | | | | | | | | |
| 51 | 1 | 1:45.250 | 33.335 | 33.554 | 38.361 | 261.5 | 1:45:47.112 | 104 | 2 | 1:43.116 | 32.064 | 32.687 | 38.365 | 261.5 | 3:36:59.609 | | | | | | | | |
| 52 | 1 | 1:44.883 | 33.110 | 33.408 | 38.365 | 260.9 | 1:47:31.995 | 105 | 2 | 1:42.323 | 32.046 | 32.779 | 37.498 | 261.5 | 3:38:41.932 | | | | | | | | |
| 53 | 1 | 1:45.124 | 32.930 | 34.083 | 38.111 | 261.5 | 1:49:17.119 | 106 | 2 | 1:43.033 | 32.557 | 33.112 | 37.364 | 260.9 | 3:40:24.965 | | | | | | | | |
| 54 | 1 | 1:45.209 | 33.392 | 33.727 | 38.090 | 262.1 | 1:51:02.328 | 107 | 2 | 1:41.941 | 31.959 | 32.486 | 37.496 | 262.8 | 3:42:06.906 | | | | | | | | |
| 55 | 1 | 1:45.314 | 32.819 | 33.343 | 39.152 | 260.9 | 1:52:47.642 | 108 | 2 | 1:42.677 | 31.926 | 32.552 | 38.199 | 263.4 | 3:43:49.583 | | | | | | | | |
| 56 | 1 | 1:46.627 | 34.240 | 33.688 | 38.699 | 264.1 | 1:54:34.269 | 109 | 2 | 1:43.188 | 32.011 | 32.786 | 38.391 | 262.1 | 3:45:32.771 | | | | | | | | |
| 57 | 1 | 1:45.675 | 32.714 | 34.641 | 38.320 | 263.4 | 1:56:19.944 | 110 | 2 | 1:42.819 | 32.101 | 33.124 | 37.594 | 261.5 | 3:47:15.590 | | | | | | | | |
| 58 | 1 | 1:45.340 | 33.581 | 33.473 | 38.286 | 261.5 | 1:58:05.284 | 111 | 2 | 1:43.334 | 33.036 | 32.870 | 37.428 | 263.4 | 3:48:58.924 | | | | | | | | |
| 59 | 1 | 1:46.397 | 33.334 | 33.487 | 39.576 | 262.1 | 1:59:51.681 | 112 | 2 | 2:59.489 | 45.213 | 1:00.627 | 1:13.649 | 264.7 | 3:51:58.413 | | | | | | | | |
| 60 | 1 | 1:49.301 | 34.407 | 34.751 | 40.143 | 259.6 | 2:01:40.982 | 113 | 2 | 3:25.917 | 1:12.054 | 1:00.317 | 1:13.546 | | 3:55:24.330 | | | | | | | | |
| 61 | 1 | 1:50.756 | 33.846 | 34.237 | 42.673 | 260.2 | 2:03:31.738 | 114 | 2 | 2:35.327 | 1:12.190 | 44.803 | 38.334 | | 3:57:59.657 | | | | | | | | |
| 62 | 1 | 2:08.011 | 35.347 | 36.349 | 56.315 | 256.5 | 2:05:39.749 | 115 | 2 | 1:42.613 | 32.382 | 32.804 | 37.427 | 260.9 | 3:59:42.270 | | | | | | | | |
| 63 | 1 | 3:17.308 B | 56.596 | 1:02.977 | 1:17.735 | 199.3 | 2:08:57.057 | 116 | 2 | 1:41.757 | 31.915 | 32.590 | 37.252 | 261.5 | 4:01:24.027 | | | | | | | | |
| 64 | 1 | 4:22.618 | 2:02.269 | 1:03.159 | 1:17.190 | | 2:13:19.675 | <div style="border: 1px solid black; padding: 5px;"> 95 Oman Racing with TF Sport Aston Martin Vantage AMR 1. John HARTSHORNE 3. Jonathan ADAM 2. Henrique CHAVES LMGTE </div> | | | | | | | | | | | | | | | |
| 65 | 1 | 3:33.100 | 1:14.213 | 1:03.178 | 1:15.709 | | 2:16:52.775 | | | | | | | | | | | | | | | | |
| 66 | 1 | 3:32.031 | 1:13.873 | 1:02.360 | 1:15.798 | | 2:20:24.806 | | | | | | | | | 1 | 1 | 3:32.677 | 1:42.927 | 52.053 | 57.697 | | 3:32.677 |
| 67 | 1 | 3:07.998 | 1:14.014 | 1:02.302 | 51.682 | | 2:23:32.804 | | | | | | | | | 2 | 1 | 2:38.705 | 53.914 | 52.891 | 51.900 | 170.3 | 6:11.382 |
| 68 | 1 | 1:57.180 | 36.931 | 38.522 | 41.727 | 248.8 | 2:25:29.984 | | | | | | | | | 3 | 1 | 2:21.975 | 46.135 | 45.760 | 50.080 | 208.9 | 8:33.357 |
| 69 | 1 | 1:53.524 | 36.512 | 35.920 | 41.092 | 259.0 | 2:27:23.508 | | | | | | | | | 4 | 1 | 2:17.020 | 44.068 | 44.191 | 48.761 | 199.6 | 10:50.377 |
| 70 | 1 | 1:55.069 | 36.437 | 36.300 | 42.332 | 257.1 | 2:29:18.577 | | | | | | | | | 5 | 1 | 2:11.395 | 42.880 | 42.308 | 46.207 | 219.5 | 13:01.772 |
| 71 | 1 | 2:00.620 B | 36.217 | 36.332 | 48.071 | 259.0 | 2:31:19.197 | | | | | | | | | 6 | 1 | 2:01.409 | 39.319 | 39.562 | 42.528 | 248.3 | 15:03.181 |
| 72 | 2 | 2:43.815 | 1:30.884 | 34.551 | 38.380 | | 2:34:03.012 | | | | | | | | | 7 | 1 | 1:51.041 | 35.380 | 35.623 | 40.038 | 252.9 | 16:54.222 |
| 73 | 2 | 1:45.493 | 32.806 | 33.440 | 39.247 | 260.2 | 2:35:48.505 | | | | | | | | | 8 | 1 | 1:49.739 | 34.355 | 35.449 | 39.935 | 254.7 | 18:43.961 |
| 74 | 2 | 1:43.654 | 32.432 | 33.123 | 38.099 | 260.2 | 2:37:32.159 | | | | | | | | | 9 | 1 | 1:49.104 | 34.125 | 35.536 | 39.443 | 256.5 | 20:33.065 |
| 75 | 2 | 1:43.371 | 32.202 | 33.050 | 38.119 | 262.1 | 2:39:15.530 | | | | | | | | | 10 | 1 | 1:47.186 | 33.823 | 34.434 | 38.929 | 257.1 | 22:20.251 |
| 76 | 2 | 1:45.714 | 32.215 | 33.873 | 39.626 | 263.4 | 2:41:01.244 | | | | | | | | | 11 | 1 | 1:49.238 | 34.780 | 35.425 | 39.033 | 259.0 | 24:09.489 |
| 77 | 2 | 1:43.261 | 32.589 | 32.972 | 37.700 | 259.0 | 2:42:44.505 | | | | | | | | | 12 | 1 | 1:48.423 | 34.918 | 34.418 | 39.087 | 251.2 | 25:57.912 |
| 78 | 2 | 1:42.737 | 32.129 | 32.829 | 37.779 | 264.1 | 2:44:27.242 | | | | | | | | | 13 | 1 | 1:49.957 | 34.651 | 36.464 | 38.842 | 257.1 | 27:47.869 |
| 79 | 2 | 1:43.317 | 32.146 | 33.229 | 37.942 | 265.4 | 2:46:10.559 | | | | | | | | | 14 | 1 | 1:45.756 | 32.968 | 34.023 | 38.765 | 260.2 | 29:33.625 |
| 80 | 2 | 1:42.401 | 31.978 | 32.962 | 37.461 | 264.7 | 2:47:52.960 | | | | | | | | | 15 | 1 | 2:55.675 | 41.039 | 1:01.143 | 1:13.493 | 260.2 | 32:29.300 |
| 81 | 2 | 1:42.247 | 32.035 | 32.736 | 37.476 | 264.7 | 2:49:35.207 | | | | | | | | | 16 | 1 | 3:29.008 B | 1:12.232 | 1:00.641 | 1:16.135 | | 35:58.308 |
| 82 | 2 | 2:10.651 | 32.083 | 32.946 | 1:05.622 | 264.1 | 2:51:45.858 | | | | | | | | | 17 | 3 | 4:10.579 | 1:55.834 | 1:00.884 | 1:13.861 | | 40:08.887 |
| 83 | 2 | 3:29.463 B | 1:12.158 | 1:01.455 | 1:15.850 | | 2:55:15.321 | | | | | | | | | 18 | 3 | 2:35.910 | 1:12.595 | 45.502 | 37.813 | | 42:44.797 |
| 84 | 2 | 3:36.252 | 1:53.274 | 53.688 | 49.290 | | 2:58:51.573 | | | | | | | | | 19 | 3 | 1:43.128 | 32.359 | 33.194 | 37.575 | 262.8 | 44:27.925 |
| 85 | 2 | 2:33.554 | 41.899 | 42.197 | 1:09.458 | 250.0 | 3:01:25.127 | | | | | | | | | 20 | 3 | 1:42.369 | 32.432 | 32.603 | 37.334 | 262.8 | 46:10.294 |
| 86 | 2 | 2:50.722 | 1:13.483 | 49.412 | 47.827 | | 3:04:15.849 | | | | | | | | | 21 | 3 | 1:42.791 | 32.166 | 32.920 | 37.705 | 264.1 | 47:53.085 |
| 87 | 2 | 2:08.568 | 39.983 | 41.731 | 46.854 | 250.0 | 3:06:24.417 | | | | | | | | | 22 | 3 | 1:41.713 | 31.872 | 32.340 | 37.501 | 262.8 | 49:34.798 |
| 88 | 2 | 2:08.810 | 39.872 | 42.380 | 46.558 | 252.3 | 3:08:33.227 | | | | | | | | | 23 | 3 | 1:41.312 | 31.993 | 32.246 | 37.073 | 263.4 | 51:16.110 |
| 89 | 2 | 1:59.966 | 38.873 | 38.341 | 42.752 | 251.2 | 3:10:33.193 | | | | | | | | | 24 | 3 | 1:41.769 | 32.203 | 32.330 | 37.236 | 265.4 | 52:57.879 |
| 90 | 2 | 1:52.286 | 36.770 | 35.716 | 39.800 | 252.9 | 3:12:25.479 | | | | | | | | | 25 | 3 | 1:42.381 | 32.089 | 32.998 | 37.294 | 266.0 | 54:40.260 |
| 91 | 2 | 1:50.647 | 36.254 | 34.582 | 39.811 | 254.1 | 3:14:16.126 | | | | | | | | | | | | | | | | |





EUROPEAN LE MANS SERIES
4 Hours of Portimao
Race

Sector Analysis

| | | | | | | | | | | | Lap under Red Flag | | Invalidated Lap | | Personal Best | | Session Best | | B Crossing the pit lane | |
|-----|---|------------|----------|----------|----------|--------|-------------|-----|---|------------|--------------------|----------|-----------------|--------|---------------|--|--------------|--|-------------------------|--|
| Lap | D | Time | Sector 1 | Sector 2 | Sector 3 | T. Spd | Elapsed | Lap | D | Time | Sector 1 | Sector 2 | Sector 3 | T. Spd | Elapsed | | | | | |
| 26 | 3 | 1:42.295 | 32.087 | 32.388 | 37.820 | 264.7 | 56:22.555 | 79 | 2 | 1:50.160 | 35.047 | 34.882 | 40.231 | 259.0 | 2:42:05.572 | | | | | |
| 27 | 3 | 1:43.097 | 32.664 | 33.024 | 37.409 | 265.4 | 58:05.652 | 80 | 2 | 1:50.544 | 34.744 | 35.241 | 40.559 | 258.4 | 2:43:56.116 | | | | | |
| 28 | 3 | 1:41.793 | 32.060 | 32.330 | 37.403 | 264.1 | 59:47.445 | 81 | 2 | 1:51.881 | 34.738 | 35.657 | 41.486 | 259.6 | 2:45:47.997 | | | | | |
| 29 | 3 | 1:42.696 | 32.704 | 32.465 | 37.527 | 262.8 | 1:01:30.141 | 82 | 2 | 1:49.337 | 34.573 | 34.868 | 39.896 | 259.0 | 2:47:37.334 | | | | | |
| 30 | 3 | 1:41.878 | 32.051 | 32.448 | 37.379 | 262.8 | 1:03:12.019 | 83 | 2 | 1:50.142 | 34.936 | 34.870 | 40.336 | 260.9 | 2:49:27.476 | | | | | |
| 31 | 3 | 1:43.018 | 32.142 | 32.383 | 38.493 | 262.8 | 1:04:55.037 | 84 | 2 | 2:13.434 | 34.060 | 34.381 | 1:04.993 | 262.1 | 2:51:40.910 | | | | | |
| 32 | 3 | 1:41.984 | 32.112 | 32.472 | 37.400 | 262.8 | 1:06:37.021 | 85 | 2 | 3:27.955 B | 1:11.955 | 1:00.992 | 1:15.008 | | 2:55:08.865 | | | | | |
| 33 | 3 | 1:41.883 | 32.164 | 32.415 | 37.304 | 262.8 | 1:08:18.904 | 86 | 1 | 3:43.207 | 2:03.000 | 52.452 | 47.755 | | 2:58:52.072 | | | | | |
| 34 | 3 | 1:42.064 | 32.184 | 32.429 | 37.451 | 262.1 | 1:10:00.968 | 87 | 1 | 2:34.904 | 42.123 | 42.739 | 1:10.042 | 227.8 | 3:01:26.976 | | | | | |
| 35 | 3 | 1:42.414 | 32.138 | 32.507 | 37.769 | 262.8 | 1:11:43.382 | 88 | 1 | 2:49.301 | 1:12.956 | 49.547 | 46.798 | | 3:04:16.277 | | | | | |
| 36 | 3 | 1:44.522 | 32.744 | 33.529 | 38.249 | 266.7 | 1:13:27.904 | 89 | 1 | 2:10.255 | 40.364 | 42.317 | 47.574 | 235.8 | 3:06:26.532 | | | | | |
| 37 | 3 | 1:44.022 | 33.292 | 33.130 | 37.600 | 262.8 | 1:15:11.926 | 90 | 1 | 2:10.249 | 41.926 | 42.061 | 46.262 | 232.8 | 3:08:36.781 | | | | | |
| 38 | 3 | 1:43.891 | 32.284 | 33.282 | 38.325 | 262.8 | 1:16:55.817 | 91 | 1 | 2:06.197 | 40.430 | 40.849 | 44.918 | 247.1 | 3:10:42.978 | | | | | |
| 39 | 3 | 1:42.514 | 32.098 | 32.548 | 37.868 | 263.4 | 1:18:38.331 | 92 | 1 | 2:00.702 | 39.024 | 38.337 | 43.341 | 253.5 | 3:12:43.680 | | | | | |
| 40 | 3 | 1:42.666 | 32.423 | 32.499 | 37.744 | 260.9 | 1:20:20.997 | 93 | 1 | 2:00.816 | 37.001 | 38.998 | 44.817 | 253.5 | 3:14:44.496 | | | | | |
| 41 | 3 | 1:43.818 | 32.368 | 33.346 | 38.104 | 262.8 | 1:22:04.815 | 94 | 1 | 1:54.781 | 36.177 | 36.456 | 42.148 | 253.5 | 3:16:39.277 | | | | | |
| 42 | 3 | 2:30.052 | 33.140 | 43.728 | 1:13.184 | 263.4 | 1:24:34.867 | 95 | 1 | 2:02.943 B | 35.577 | 36.773 | 50.593 | 255.3 | 3:18:42.220 | | | | | |
| 43 | 3 | 3:28.864 B | 1:12.324 | 1:00.881 | 1:15.659 | | 1:28:03.731 | 96 | 1 | 2:18.806 | 1:00.502 | 36.665 | 41.639 | | 3:21:01.026 | | | | | |
| 44 | 2 | 3:20.352 | 2:06.968 | 35.591 | 37.793 | | 1:31:24.083 | 97 | 1 | 1:54.936 | 35.513 | 37.311 | 42.112 | 252.9 | 3:22:55.962 | | | | | |
| 45 | 2 | 1:44.284 | 34.416 | 32.587 | 37.281 | 263.4 | 1:33:08.367 | 98 | 1 | 1:56.269 | 35.749 | 36.686 | 43.834 | 254.1 | 3:24:52.231 | | | | | |
| 46 | 2 | 1:42.337 | 32.212 | 32.806 | 37.319 | 261.5 | 1:34:50.704 | 99 | 1 | 1:57.505 | 37.568 | 37.739 | 42.198 | 254.1 | 3:26:49.736 | | | | | |
| 47 | 2 | 1:42.380 | 32.101 | 32.701 | 37.578 | 262.8 | 1:36:33.084 | 100 | 1 | 1:56.576 | 35.800 | 36.317 | 44.459 | 254.1 | 3:28:46.312 | | | | | |
| 48 | 2 | 1:41.688 | 32.041 | 32.355 | 37.292 | 263.4 | 1:38:14.772 | 101 | 1 | 1:54.456 | 37.748 | 35.754 | 40.954 | 256.5 | 3:30:40.768 | | | | | |
| 49 | 2 | 1:43.251 | 32.408 | 33.410 | 37.433 | 266.0 | 1:39:58.023 | 102 | 1 | 1:54.460 | 34.939 | 36.429 | 43.092 | 254.7 | 3:32:35.228 | | | | | |
| 50 | 2 | 1:42.502 | 32.378 | 32.589 | 37.535 | 264.1 | 1:41:40.525 | 103 | 1 | 1:53.251 | 35.281 | 35.725 | 42.245 | 255.3 | 3:34:28.479 | | | | | |
| 51 | 2 | 1:43.522 | 32.249 | 32.864 | 38.409 | 263.4 | 1:43:24.047 | 104 | 1 | 1:55.194 | 35.761 | 37.076 | 42.357 | 255.3 | 3:36:23.673 | | | | | |
| 52 | 2 | 1:42.645 | 32.433 | 32.617 | 37.595 | 266.0 | 1:45:06.692 | 105 | 1 | 1:59.741 B | 35.154 | 35.877 | 48.710 | 254.1 | 3:38:23.414 | | | | | |
| 53 | 2 | 1:42.891 | 32.247 | 32.949 | 37.695 | 262.8 | 1:46:49.583 | 106 | 1 | 2:32.966 | 1:20.024 | 34.203 | 38.739 | | 3:40:56.380 | | | | | |
| 54 | 2 | 1:42.483 | 32.222 | 32.683 | 37.578 | 262.8 | 1:48:32.066 | 107 | 1 | 1:46.893 | 33.543 | 34.166 | 39.184 | 257.1 | 3:42:43.273 | | | | | |
| 55 | 2 | 1:42.314 | 32.164 | 32.707 | 37.443 | 261.5 | 1:50:14.380 | 108 | 1 | 1:46.380 | 34.085 | 33.823 | 38.472 | 257.8 | 3:44:29.653 | | | | | |
| 56 | 2 | 1:42.407 | 32.084 | 32.385 | 37.938 | 262.1 | 1:51:56.787 | 109 | 1 | 1:47.378 | 33.315 | 34.495 | 39.568 | 259.6 | 3:46:17.031 | | | | | |
| 57 | 2 | 1:42.591 | 32.377 | 32.754 | 37.460 | 262.1 | 1:53:39.378 | 110 | 1 | 1:46.670 | 33.466 | 33.932 | 39.272 | 259.6 | 3:48:03.701 | | | | | |
| 58 | 2 | 1:42.138 | 32.180 | 32.486 | 37.472 | 262.1 | 1:55:21.516 | | | | | | | | | | | | | |
| 59 | 2 | 1:42.292 | 32.205 | 32.576 | 37.511 | 262.1 | 1:57:03.808 | | | | | | | | | | | | | |
| 60 | 2 | 1:42.600 | 32.137 | 32.550 | 37.913 | 262.1 | 1:58:46.408 | | | | | | | | | | | | | |
| 61 | 2 | 1:47.644 | 32.717 | 34.772 | 40.155 | 262.1 | 2:00:34.052 | | | | | | | | | | | | | |
| 62 | 2 | 1:46.514 | 33.572 | 34.376 | 38.566 | 260.9 | 2:02:20.566 | | | | | | | | | | | | | |
| 63 | 2 | 1:49.611 | 33.064 | 34.725 | 41.822 | 260.2 | 2:04:10.177 | | | | | | | | | | | | | |
| 64 | 2 | 2:00.222 | 34.630 | 36.494 | 49.098 | 257.8 | 2:06:10.399 | | | | | | | | | | | | | |
| 65 | 2 | 3:28.758 | 1:12.686 | 1:01.841 | 1:14.231 | | 2:09:39.157 | | | | | | | | | | | | | |
| 66 | 2 | 3:31.695 B | 1:13.119 | 1:02.244 | 1:16.332 | | 2:13:10.852 | | | | | | | | | | | | | |
| 67 | 2 | 4:21.490 | 2:06.314 | 1:01.249 | 1:13.927 | | 2:17:32.342 | | | | | | | | | | | | | |
| 68 | 2 | 3:27.399 | 1:12.627 | 1:01.090 | 1:13.682 | | 2:20:59.741 | | | | | | | | | | | | | |
| 69 | 2 | 2:50.768 | 1:13.028 | 57.607 | 40.133 | | 2:23:50.509 | | | | | | | | | | | | | |
| 70 | 2 | 1:47.263 | 33.925 | 33.675 | 39.663 | 257.1 | 2:25:37.772 | | | | | | | | | | | | | |
| 71 | 2 | 1:46.617 | 33.340 | 33.889 | 39.388 | 257.8 | 2:27:24.389 | | | | | | | | | | | | | |
| 72 | 2 | 1:48.797 | 33.990 | 34.940 | 39.867 | 256.5 | 2:29:13.186 | | | | | | | | | | | | | |
| 73 | 2 | 1:48.213 | 33.912 | 34.391 | 39.910 | 257.8 | 2:31:01.399 | | | | | | | | | | | | | |
| 74 | 2 | 1:51.538 | 34.498 | 36.042 | 40.998 | 257.1 | 2:32:52.937 | | | | | | | | | | | | | |
| 75 | 2 | 1:50.974 | 34.828 | 35.194 | 40.952 | 257.1 | 2:34:43.911 | | | | | | | | | | | | | |
| 76 | 2 | 1:51.493 | 34.934 | 35.987 | 40.572 | 256.5 | 2:36:35.404 | | | | | | | | | | | | | |
| 77 | 2 | 1:50.568 | 34.801 | 35.209 | 40.558 | 257.1 | 2:38:25.972 | | | | | | | | | | | | | |
| 78 | 2 | 1:49.440 | 34.201 | 34.976 | 40.263 | 257.8 | 2:40:15.412 | | | | | | | | | | | | | |

