LE CASTELLET

APPENDIX H - Article 2.5.5.B.

Yellow flags

- YF mean danger, drivers must reduce the speed. Overtaking is forbidden from the 1st YF until you pass • the green flag.
- When double YF are shown, drivers must reduce Track limits speed and be prepare to change direction or stop. • Double YF also mean that marshals are exposed.
- It is the onus of each driver to prove that he/she slowed down.

SPECIFIC INFORMATIONS

Race control access: 1st floor of the pit building / access Pit lane

by podium door in the pit lane.

Red flag access gate: in front of box 22/23

Pole position: RHS

Pit entry closed light repeater: in front of box 22/23

Scrutineering: Box 01

Parc Fermé: near pit entry – after the 60km/h board

Timetable: V1

Top-4 Starting drivers meeting: Saturday 20h00

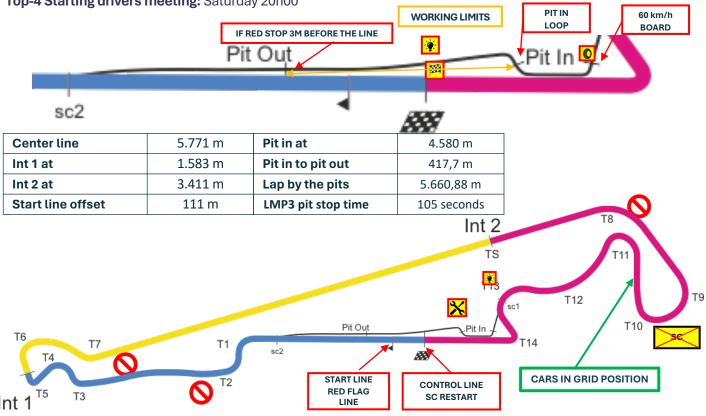
APPENDIX L - Chapter IV

Driving standards

- Respect between all drivers and categories
- It is up to the fastest car to find a way to overtake in a safe way.

- Cameras at T2, T7, and T8.
- Any track limits reported at T14 will end on the deletion of the current lap as well as the following lap.
- Any car going with its 4 wheels beyond the RHS white line from T1 until the apex of T2 must pass through the chicane, and join at the exit of T2 without advantage.

- Red/Green light at pit exit must be respected.
- Pit entry road white line must be respected on LHS.
- Pit exit road white line must be respected on LHS.
- The longitudinal dotted line at pit exit representes the track edge.
- On Sunday morning whilst the Porsche Cup are in the Pit lane ELMS Cars will not be allowed to circulate.



INTERNATIONAL SPORTING CODE

International Sporting Code: 14/12/2024

General prescriptions: 23/12/2019

Appendix H: 21/12/2023 Appendix L: 22/12/2023

ELMS SPORTING REGULATIONS Sporting regulations: V2.1

Committee decisions: #D18

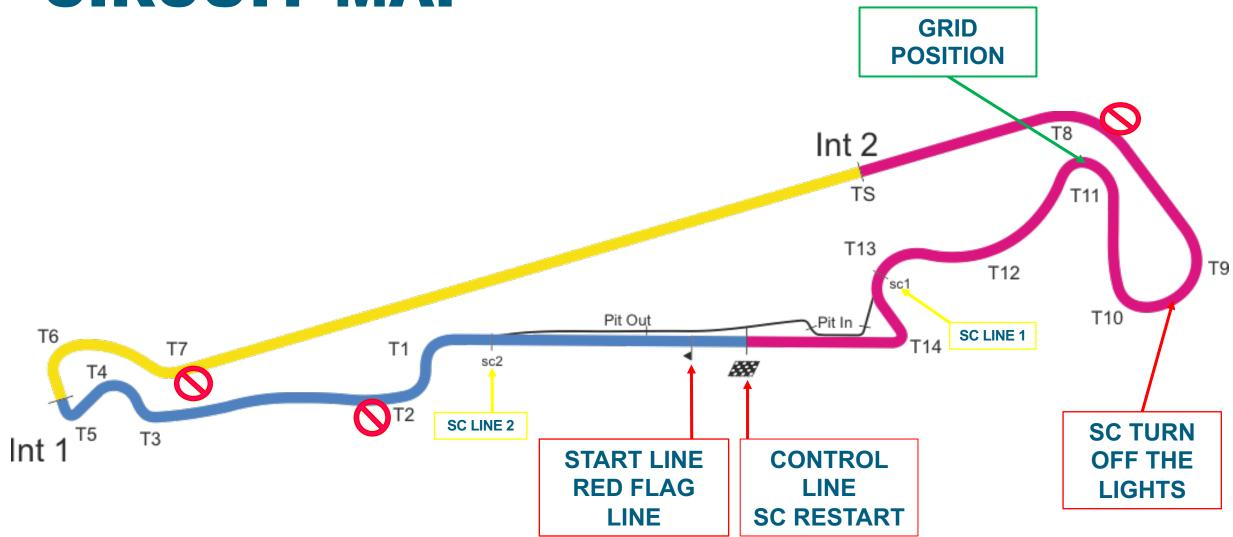


4H OF LE CASTELLET

DRIVERS AND TEAM MANAGERS BRIEFING 02.05.2024

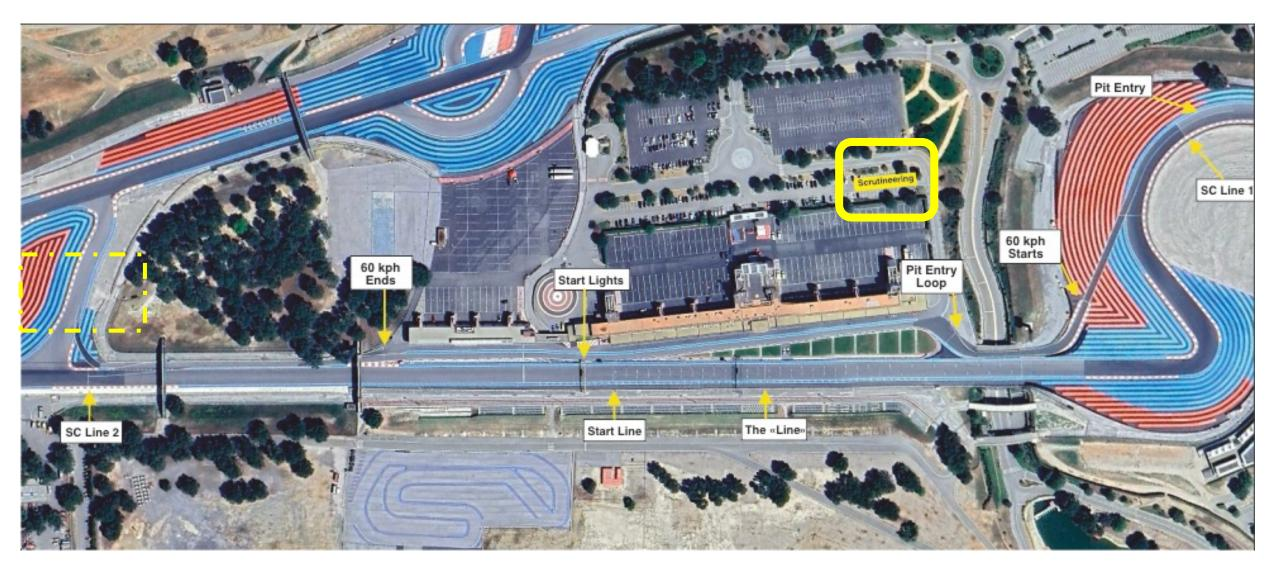


CIRCUIT MAP





GENERAL PIT LANE MAP





PIT ENTRY ROAD





PIT ENTRY ROAD & SAFETY CAR LINE 1





PIT ENTRY – 60km/h LIMIT





YELLOW LIGHT AT PIT ENTRY





RFID AT PIT ENTRY





START OF THE WORKING LIMIT & PIT IN LOOP





PIT LANE AREAS





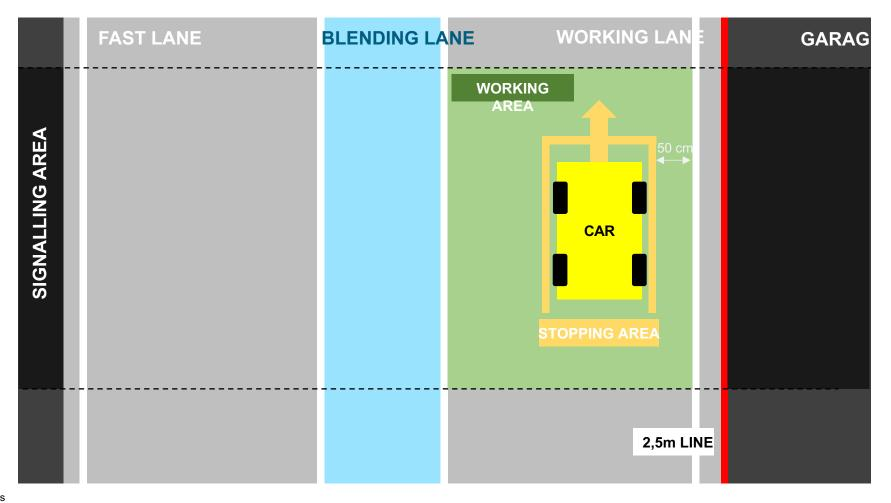
PIT EXIT END OF 60km/h SPEED LIMIT & WORKING LIMIT AREA





PIT STOP OPERATION

THE CAR CONTROLER (LOLLIPOP MAN) IS RESPONSIBLE FOR THE CONTROL OF THE PIT STOP & ITS SAFETY HE/SHE IS NOT ALLOWED TO DO ANY OTHER OPERATION.





START AND END OF THE WORKING LIMITS

START OF THE WORKING AREA



END OF THE WORKING AREA





LMP3 MINIMUM PIT STOP TIME

sec








PIT EXIT LIGHT REPEATER



PIT EXIT LINE








SC LINE 2 - PIT EXIT ROAD END





PIT EXIT ALERT

ALERT ARROW WILL FLASH TO ADVISE YOU OF CARS LEAVING THE PITS






MARSHAL POST- EXTINGUISHER - TRACK OPENINGS - DIGIPANELS





ESCAPE ROAD T1






ESCAPE ROAD T1





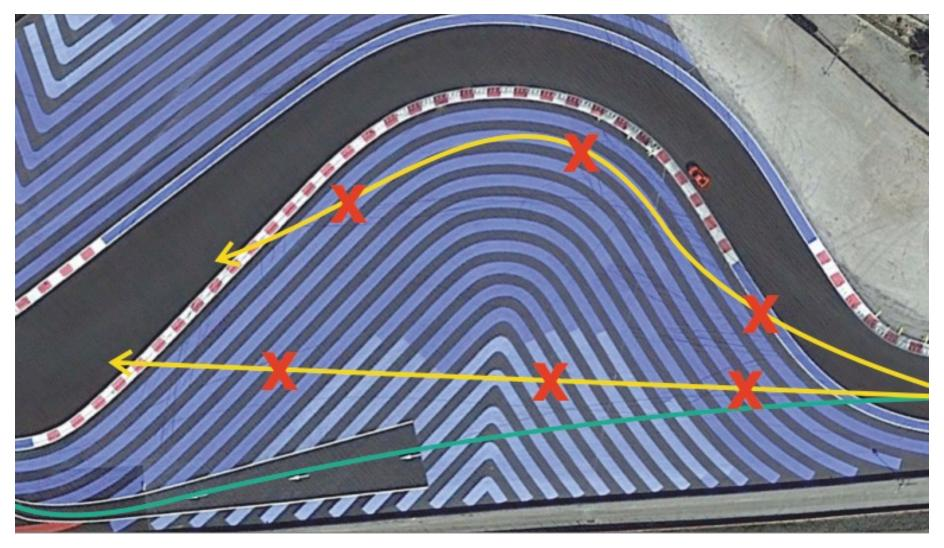
MISSING APEX T3-T4





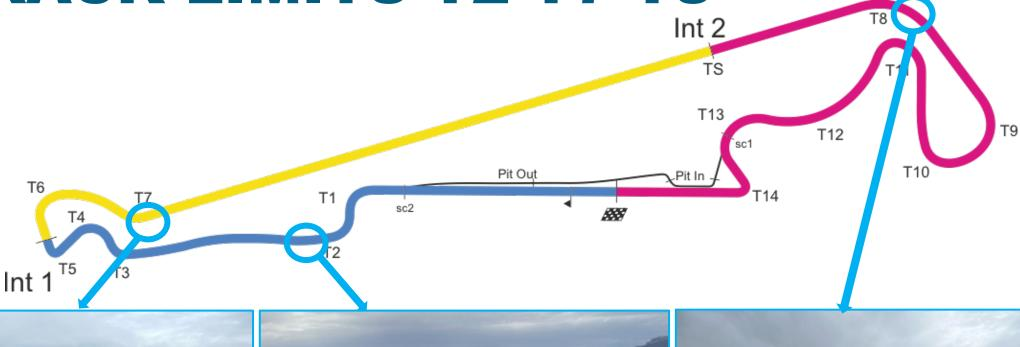


MISSING APEX T3-T4





TRACK LIMITS T2-T7-T8










THE LINE - SC RESTART LINE - RD SIGNALLING





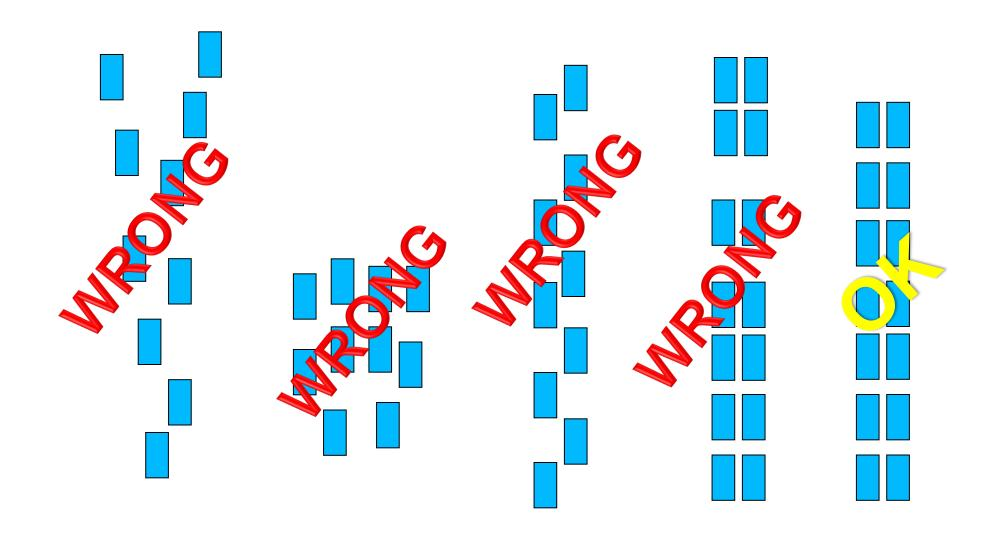
RACE START

TWO LINES THROUGH GRID BOXES






RACE START





RACE START - IF THERE IS A GAP IT HAS TO BE RESPECTED





RACE START


NO OVERTAKING BEFORE RACE START SIGNAL AND CROSSING START LINE

RACE WILL START ONLY ONCE LIGHTS ARE OFF AND STARTING LINE IS CROSSED






START GANTRY PANEL













FULL COURSE YELLOW

KEEP THE SAME GAP TO THE CAR IN FRONT AND BEHIND - SPEED LIMIT 80kph







RED FLAG PROCEDURES DURING PRACTICES





- → RD will announce RED FLAG on radio
- → All cars must reduce the speed to 80 Kph & head to the pit lane



DOUBLE WAVED YELLOW FLAGS IN THE AREA(S) OF THE INTERVENTION(S).



VSC - Virtual Safety Car





ALL CARS TO SLOW DOWN TO 80km/h




DOUBLE WAVED YELLOW FLAGS IN THE AREA(S) OF THE INTERVENTION(S).



SAFETY CAR



LEADER TO SLOW DOWN TO SC SPEED





DOUBLE WAVED YELLOW FLAGS IN THE AREA(S) OF THE INTERVENTION(S).



SAFETY CAR - PASS AROUND PROCEDURES


PREPARE FOR THE PASS AROUND





SAFETY CAR – PASS AROUND PROCEDURES


START THE PASS AROUND






DOUBLE YELLOW FLAGS

In VSC, SC, FCY and Red Flag procedures, any Marshal Post(s) that has any intervention in his sector will signal with double waved yellow and the relevant board.





SAFETY CAR - FCY - PIT ENTRY **CLOSED LIGHT**





PIT IN

CLOSED

PIT ENTRY CLOSED LIGHT - REPEATER

IN FRONT OF BOX 12 – MEDICAL CENTER





PARC FERME AFTER THE RACE





GENERAL TEAM MANAGER INFORMATION



TIMETABLE V3

- Discord should be online 10min prior the session
- <u>Discord pseudo</u> for the Team Manager NUMBER OF CAR NAME OF THE TEAM
- Discord pseudo for other team members : NAME OF THE TEAM NAME OF THE PERSON
- Pit wall radio will be tested 5mins before each session
- Race control access via Pit lane and Race Control Tower



ELMS SPORTING REGULATIONS V 2.1



ELMS COMMITEE DECISION N°18




SUPPORT RACES: Michelin Le Mans Cup, Ligier European Series, Porsche Carrera Cup France



PIT STOP PRACTICES: after FP1



REMOVE YOUR MARKINGS





TOP-4 STARTING DRIVERS MEETING

Saturday 20h00 — Briefing room

Top 4 of the LMP2 category Top 4 of the LMP2 Pro/Am category Top 4 of the LMP3 category Top 4 of the LMGT3 category



QUESTIONS & ANSWERS





